

2025 Southeast Track & Field Meet

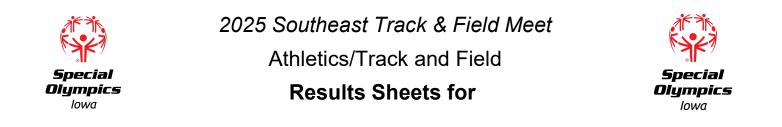
Athletics/Track and Field



Results Sheets for

AT 100M Dash

Division: 01				
Bib#	Name	Final Score	Place	
0	Dunham, Ember Sigourney Schools	0 min, 20.06 sec	1st	
0	Clark, MaKayla Sigourney Schools	0 min, 20.06 sec	1st	
0	Lucas, Brooklyn Sigourney Schools	0 min, 23.78 sec	3rd	

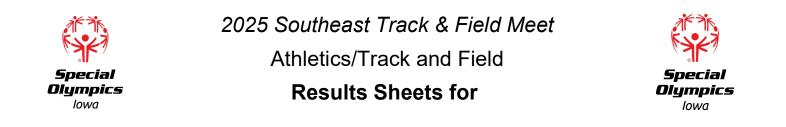


Divisio	Division: 02					
Bib#	Name	Final Score	Place			
0	Erickson, Annie Burlington Schools	0 min, 19.62 sec	1st			
0	Faidley, Abigail Burlington Schools	0 min, 20.16 sec	2nd			

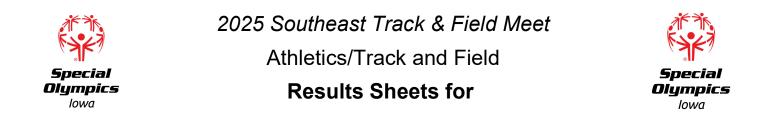




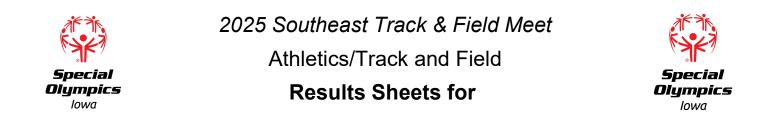
Divisio	n: 03		
Bib#	Name	Final Score	Place
0	Conrad, Violet Sigourney Schools	0 min, 16.85 sec	1st



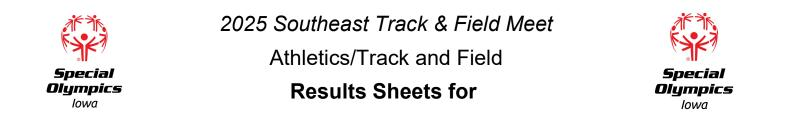
Divisic	Division: 04				
Bib#	Name	Final Score	Place		
0	Owens, Lexie Sigourney Schools	0 min, 32.16 sec	1st		
0	Pfaltgraf, Mallory Oskaloosa Special Olympics	0 min, 33.25 sec	2nd		



Divisio	Division: 05				
Bib#	Name	Final Score	Place		
0	VanDonselaar, Brianna Oskaloosa Special Olympics	0 min, 21.41 sec	1st		
0	Groenenboom, Anna Oskaloosa Special Olympics	0 min, 22.21 sec	2nd		
0	Hallgren, Jaime Ottumwa Bulldogs	0 min, 22.90 sec	3rd		



Divisic	Division: 06					
Bib#	Name	Final Score	Place			
0	Mather, Nancy Ottumwa Bulldogs	0 min, 21.75 sec	1st			
0	Fuhrer, Sarah Burlington Midwest Magic Adult	0 min, 24.50 sec	2nd			



Divisio	Division: 07					
Bib#	Name	Final Score	Place			
0	Munsterman, Rachel Oskaloosa Special Olympics	0 min, 34.50 sec	1st			
0	Askren, Elizabeth Oskaloosa Special Olympics	0 min, 39.62 sec	2nd			





Divisio	n: 10		
Bib#	Name	Final Score	Place
0	Lucas, Jacob Sigourney Schools	0 min, 16.56 sec	1st



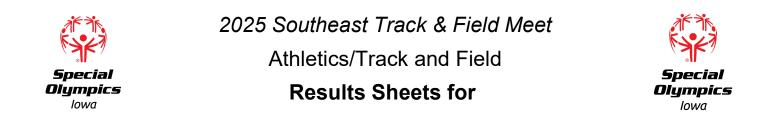


Divisio	n: 11		
Bib#	Name	Final Score	Place
0	Flowers, Isaiah Oskaloosa Special Olympics	0 min, 18.62 sec	1st





Divisio	Division: 12				
Bib#	Name	Final Score	Place		
0	Dobson, Blake SEIA Flaming Marshmallows	0 min, 50.53 sec	1st		

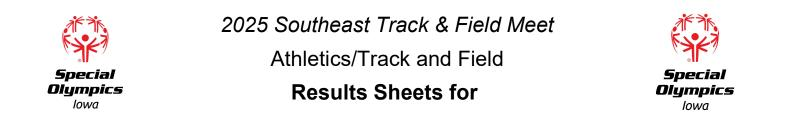


Divisio	n: 13		
Bib#	Name	Final Score	Place
0	Kemp, Quenton Burlington Schools	0 min, 17.97 sec	1st
0	Brissee, Jacob Sigourney Schools	0 min, 18.09 sec	2nd
0	Boorman, Atticus Sigourney Schools	0 min, 23.50 sec	3rd

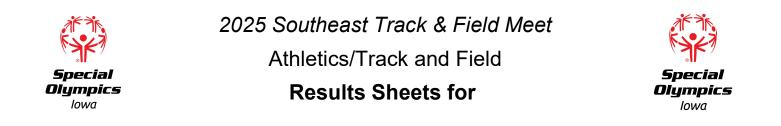




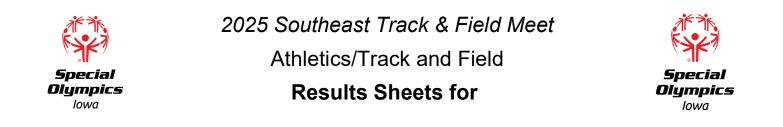
Divisio	Division: 14				
Bib#	Name	Final Score	Place		
0	Cosgrove, Jeremiah SEIA Flaming Marshmallows	0 min, 29.13 sec	1st		



Division: 15				
Bib#	Name	Final Score	Place	
0	Chamness, Trent Jay Fort Madison Schools	0 min, 13.69 sec	1st	
0	Stout, Shawn Sigourney Schools	0 min, 16.41 sec	2nd	



Divisic			
Bib#	Name	Final Score	Place
0	Bernhardt, Wyatt Fort Madison Schools	0 min, 13.65 sec	1st
0	Doane, Toby Sigourney Schools	0 min, 19.16 sec	2nd
0	Allman, Brody Oskaloosa Special Olympics	0 min, 20.04 sec	3rd

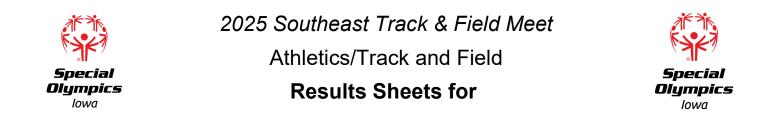


Division: 17					
Bib#	Name	Final Score	Place		
0	Stanford, Gage Wapello Starbursts	0 min, 17.81 sec	1st		
0	Houghton, Phillip Lamar Burlington Midwest Magic Adult	0 min, 19.87 sec	2nd		





Divisio	n: 18		
Bib#	Name	Final Score	Place
0	Jones, Ian SEIA Flaming Marshmallows	0 min, 33.03 sec	1st



Division: 19				
Bib#	Name	Final Score	Place	
0	Freitag, Raymond Fort Madison Schools	0 min, 15.60 sec	1st	
0	Albright, Austin Oskaloosa Special Olympics	0 min, 21.40 sec	2nd	





Divisio	n: 20		
Bib#	Name	Final Score	Place
0	Haney, Cole Oskaloosa Special Olympics	0 min, 23.50 sec	1st





Divisio	n: 21		
Bib#	Name	Final Score	Place
0	Riles, Tyson Burlington Midwest Magic Adult	0 min, 58.85 sec	1st



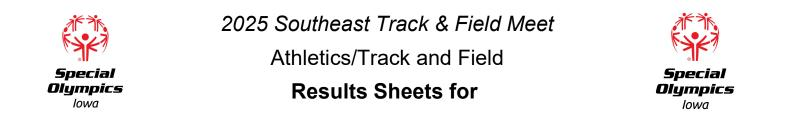


Divisio	n: 22		
Bib#	Name	Final Score	Place
0	Starks, Nathan Fort Madison Schools	0 min, 20.13 sec	1st





Divisic	on: 23		
Bib#	Name	Final Score	Place
0	Sveback, William (Billy) Fort Madison Schools	0 min, 19.36 sec	1st
0	Hahn, Craig Oskaloosa Special Olympics	0 min, 17.41 sec	1st
0	Smith, Dakin Ottumwa Bulldogs	0 min, 20.84 sec	2nd
0	Groenenboom, Jason Oskaloosa Special Olympics	0 min, 22.91 sec	3rd

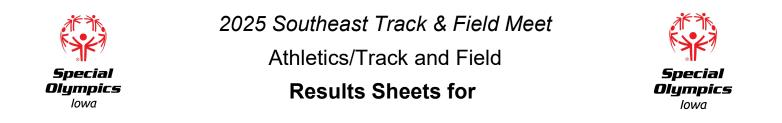


Divisio	n: 24		
Bib#	Name	Final Score	Place
0	Kamp, Matthew Burlington Midwest Magic Adult	0 min, 19.66 sec	1st
0	Crossett, Michael Ottumwa Bulldogs	0 min, 23.85 sec	2nd





Divisio	n: 25		
Bib#	Name	Final Score	Place
0	Jacob, James Burlington Midwest Magic Adult	0 min, 25.35 sec	1st



Division: 26				
Bib#	Name	Final Score	Place	
0	Coakley, Terrence (Terry) Burlington Midwest Magic Adult	0 min, 23.38 sec	1st	
0	Mehler, Michael Burlington Midwest Magic Adult	0 min, 23.57 sec	2nd	





Divisio	n: 27		
Bib#	Name	Final Score	Place
0	Riley, Marvin Burlington Midwest Magic Adult	0 min, 35.59 sec	1st





Divisio	n: 28		
Bib#	Name	Final Score	Place
0	Van Wyk, Coy Wapello Starbursts	0 min, 29.57 sec	1st



2025 Southeast Track & Field Meet

Athletics/Track and Field Results Sheets for



AT 100M Walk

Divisio	n: 2		
Bib#	Name	Final Score	Place
0	Walsh, Kathleen (Katie) Oskaloosa Special Olympics	0 min, 50.03 sec	1st

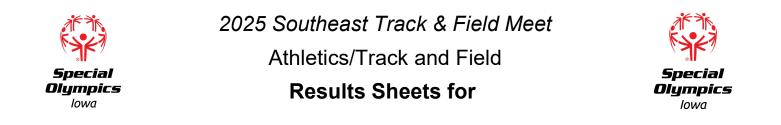


Results Sheets for

AT 100M Walk



Divisio	n: 3		
Bib#	Name	Final Score	Place
0	Schierbrock, Sarah Rose Fort Madison Schools	0 min, 48.25 sec	1st

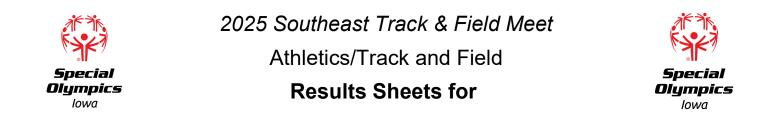


Division: 4					
Bib#	Name	Final Score	Place		
0	Cram, Samantha Fort Madison Schools	0 min, 44.16 sec	1st		
0	Engelhoven, Katie Oskaloosa Special Olympics	0 min, 47.29 sec	2nd		
0	Burke, Krisha Fort Madison Schools	0 min, 49.03 sec	3rd		





Divisio	n: 5		
Bib#	Name	Final Score	Place
0	Starks, Sara Fort Madison Schools	0 min, 43.72 sec	1st

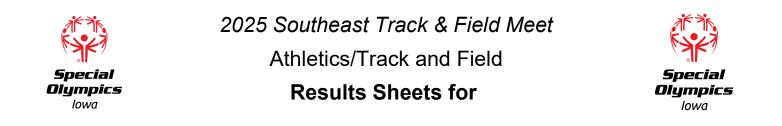


Division: 6					
Bib#	Name	Final Score	Place		
0	Thurman, Jordan Oskaloosa Special Olympics	0 min, 44.63 sec	1st		
0	Cook, Brenton Fort Madison Schools	0 min, 44.69 sec	2nd		





Divisio	n: 7		
Bib#	Name	Final Score	Place
0	Benge, Skyler Fort Madison Schools	0 min, 48.72 sec	1st



Divisio	Division: 8					
Bib#	Name	Final Score	Place			
0	Clingman, Collins Ottumwa Bulldogs	0 min, 48.10 sec	1st			
0	Waddell, Andrew (Aj) Oskaloosa Special Olympics	0 min, 51.62 sec	2nd			





Divisio	n: 9		
Bib#	Name	Final Score	Place
0	Wolff, Brenna Oskaloosa Special Olympics	0 min, 54.59 sec	1st



2025 Southeast Track & Field Meet

Athletics/Track and Field

Results Sheets for

AT 1500M Run



Divisio	n: M_22-29_1		
Bib#	Name	Final Score	Place
0	Putnam, Cannon SEIA Flaming Marshmallows	12 min, 23.22 sec	1st



2025 Southeast Track & Field Meet

Athletics/Track and Field Results Sheets for





Divisio	n: F_8-11_1		
Bib#	Name	Final Score	Place
0	Dobson, Alexis SEIA Flaming Marshmallows	1 min, 20.37 sec	1st



Athletics/Track and Field



Results Sheets for AT 200M Dash

Divisio	Division: M_12-15_1					
Bib#	Name	Final Score	Place			
0	Spurgeon, Cordell SEIA Flaming Marshmallows	0 min, 51.31 sec	1st			
0	Bohrn, Derek SEIA Flaming Marshmallows	0 min, 53.59 sec	2nd			





Divisio	n: M_12-15_2		
Bib#	Name	Final Score	Place
0	Newton, Jacob Fort Madison Schools	0 min, 39.90 sec	1st



Athletics/Track and Field



Divisio	Division: M_16-21_1				
Bib#	Name	Final Score	Place		
0	Bare, Kaeden SEIA Flaming Marshmallows	1 min, 3.99 sec	1st		





Divisio	n: M_22-29_1		
Bib#	Name	Final Score	Place
0	Hawkins, Rj SEIA Flaming Marshmallows	0 min, 45.18 sec	1st





Divisio	n: M_22-29_2		
Bib#	Name	Final Score	Place
0	Benge, Nathan Fort Madison Schools	0 min, 29.57 sec	1st



Athletics/Track and Field



Results Sheets for

AT 25M Push Me Please

Divisio	n: F_12-15_1		
Bib#	Name	Final Score	Place
0	Phillips, Taylor SEIA Flaming Marshmallows	0 min, 7.19 sec	1st
0	Dick, Dalila SEIA Flaming Marshmallows	0 min, 27.19 sec	1st



Athletics/Track and Field

Results Sheets for

AT 25M Walk



Divisio	n: F_30-50_1		
Bib#	Name	Final Score	Place
0	Meislahn, Alexis Oskaloosa Special Olympics	0 min, 16.59 sec	1st



Athletics/Track and Field

Results Sheets for

AT 25M Walk



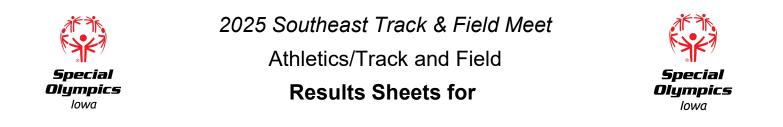
Divisio	n: F_51_1		
Bib#	Name	Final Score	Place
0	Magnuson, Regina Burlington Midwest Magic Adult	0 min, 15.03 sec	1st



Athletics/Track and Field



Division: M_30-50_1				
Bib#	Name	Final Score	Place	
0	McBeth, Edward Burlington Midwest Magic Adult	0 min, 15.28 sec	1st	



Divisio	Division: M_51_1					
Bib#	Name	Final Score	Place			
0	VerSchuure, David Oskaloosa Special Olympics	0 min, 9.75 sec	1st			
0	Sells, Robert Burlington Midwest Magic Adult	0 min, 10.18 sec	1st			



Athletics/Track and Field **Results Sheets for**



AT 400M Dash

Divisio	n: F_30-50_1		
Bib#	Name	Final Score	Place
0	Hanson, Jinni Lynn SE IA Hot Shots	4 min, 14.13 sec	1st



Athletics/Track and Field



Results Sheets for

AT 400M Dash

Divisio	n: M_8-11_1		
Bib#	Name	Final Score	Place
0	Klett, Reese SEIA Flaming Marshmallows	1 min, 31.16 sec	1st



Athletics/Track and Field



Divisio	n: M_16-21_1		
Bib#	Name	Final Score	Place
0	Jones, Patrick SEIA Flaming Marshmallows	1 min, 38.77 sec	1st





Divisio	n: M_22-29_1		
Bib#	Name	Final Score	Place
0	Knickerbocker, Andrew Burlington Midwest Magic Adult	1 min, 41.16 sec	1st





Divisio	n: M_30-50_1		
Bib#	Name	Final Score	Place
0	Robinson, Ross SE IA Hot Shots	4 min, 3.06 sec	1st



Athletics/Track and Field



Results Sheets for

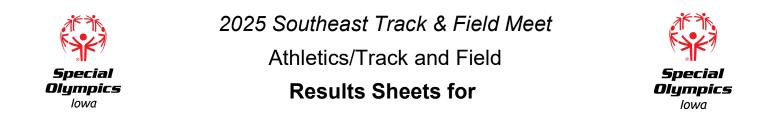
AT 50M Dash

Divisic	on: 01		
Bib#	Name	Final Score	Place
0	Chamness, Fayth Hope Fort Madison Schools	0 min, 10.65 sec	1st
0	Higbee, Lilyan Fort Madison Schools	0 min, 12.84 sec	2nd
0	Lowe, Peyton Burlington Schools	0 min, 13.34 sec	3rd
0	Gilpin, Addison Burlington Schools	0 min, 13.56 sec	4th





Divisio	n: 02		
Bib#	Name	Final Score	Place
0	Wymore, Morgan Burlington Schools	0 min, 12.78 sec	1st



Divisio	Division: 03					
Bib#	Name	Final Score	Place			
0	Dunham, Emeline (Emma) Wapello Starbursts	0 min, 17.47 sec	1st			
0	Orgovanyi, Dorotea SEIA Flaming Marshmallows	0 min, 18.62 sec	2nd			



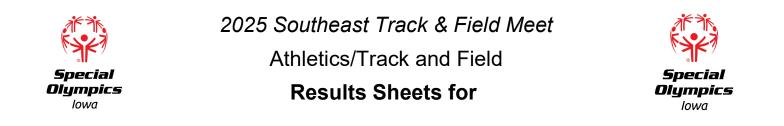


Divisio	n: 04		
Bib#	Name	Final Score	Place
0	Boecker, Bailey Burlington Midwest Magic Adult	0 min, 11.47 sec	1st

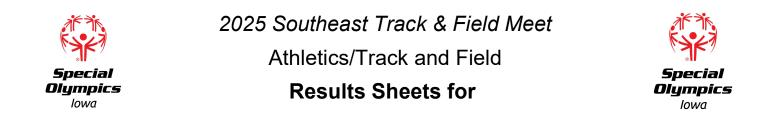




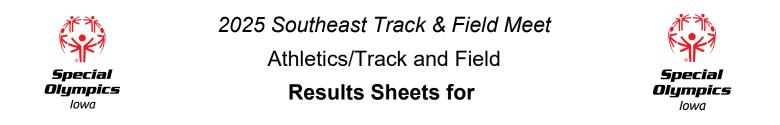
Divisio	n: 05		
Bib#	Name	Final Score	Place
0	Mather, Nancy Ottumwa Bulldogs	0 min, 10.56 sec	1st



Divisio	Division: 06					
Bib#	Name	Final Score	Place			
0	Starks, Anthony Fort Madison Schools	0 min, 10.72 sec	1st			
0	Thompson, Aiden Burlington Schools	0 min, 15.53 sec	2nd			



Divisic	Division: 07					
Bib#	Name	Final Score	Place			
0	Starks, Sylvester Fort Madison Schools	0 min, 13.06 sec	1st			
0	Shallcross, Benjamin Fort Madison Schools	0 min, 16.59 sec	2nd			



Divisio	Division: 08					
Bib#	Name	Final Score	Place			
0	Erickson, Chance Burlington Schools	0 min, 9.59 sec	1st			
0	Berges, Memphis Burlington Schools	0 min, 9.97 sec	2nd			






Divisio	n: 10		
Bib#	Name	Final Score	Place
0	Donlan, Terran Burlington Schools	0 min, 19.44 sec	1st



Deculto Sheete for



Divisio	n: 11		
Bib#	Name	Final Score	Place
0	Fleming, Brett Burlington Midwest Magic Adult	0 min, 8.21 sec	1st



Division: 12					
Bib#	Name	Final Score	Place		
0	Carson, Caleb Fort Madison Schools	0 min, 7.00 sec	1st		
0	Stanford, Gage Wapello Starbursts	0 min, 8.06 sec	2nd		



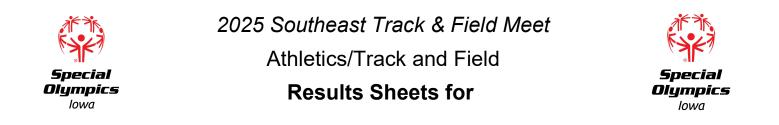


Divisio	n: 13		
Bib#	Name	Final Score	Place
0	Wasson, Joshua (Jj) John Burlington Schools	0 min, 13.19 sec	1st





Divisio	Division: 14				
Bib#	Name	Final Score	Place		
0	Walljasper, Lucas Fort Madison Schools	0 min, 7.97 sec	1st		



Divisio	n: 15		
Bib#	Name	Final Score	Place
0	Raines, Jeremiah (JD) Ottumwa Bulldogs	0 min, 8.28 sec	1st
0	Eaglefeather, Terrence Oskaloosa Special Olympics	0 min, 10.03 sec	2nd
0	Ballard, Marty Oskaloosa Special Olympics	0 min, 14.75 sec	3rd



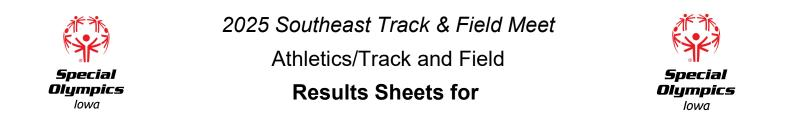


Divisio	n: 16		
Bib#	Name	Final Score	Place
0	Fullenkamp, Jacob Burlington Midwest Magic Adult	0 min, 11.50 sec	1st





Divisio	n: 17		
Bib#	Name	Final Score	Place
0	Doty, Kevin Burlington Midwest Magic Adult	0 min, 27.41 sec	1st



Divisio	Division: 19					
Bib#	Name	Final Score	Place			
0	Coyle, Jerry Oskaloosa Special Olympics	0 min, 11.65 sec	1st			
0	Coleman, Joseph (Joe) Burlington Midwest Magic Adult	0 min, 13.57 sec	2nd			





Divisio	n: 20		
Bib#	Name	Final Score	Place
0	Boyd, David Oskaloosa Special Olympics	0 min, 15.09 sec	1st



Athletics/Track and Field Results Sheets for AT 50M Walk



Divisio	n: 01		
Bib#	Name	Final Score	Place
0	Starks, Bayley Fort Madison Schools	0 min, 22.37 sec	1st



Athletics/Track and Field **Results Sheets for**



AT 50M Walk

Division: 02 Bib# Name **Final Score Place** 0 **Bessine, Chloe** 0 min, 25.81 sec 1st **Burlington Schools**





Divisio	n: 03		
Bib#	Name	Final Score	Place
0	Eskew, Janelle Ottumwa Bulldogs	0 min, 18.34 sec	1st





Divisio	Division: 04				
Bib#	Name	Final Score	Place		
0	Houghton, Josephine (Josie) May Burlington Midwest Magic Adult	0 min, 32.85 sec	1st		





Divisio	n: 05		
Bib#	Name	Final Score	Place
0	Hayes, Ashlynn Fort Madison Schools	0 min, 20.60 sec	1st






Divisio	n: 06		
Bib#	Name	Final Score	Place
0	Carr, Addison Burlington Midwest Magic Adult	0 min, 20.22 sec	1st

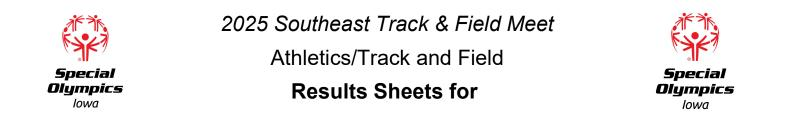




Divisio	on: 08		
Bib#	Name	Final Score	Place
0	Mather, Mary Ottumwa Bulldogs	0 min, 21.40 sec	1st
0	Holtkamp, Kasse Fort Madison Schools	0 min, 26.21 sec	2nd
0	Coy, Alaundra (Ali) Oskaloosa Special Olympics	0 min, 16.31 sec	3rd
0	Selken, Katie Oskaloosa Special Olympics	0 min, 15.53 sec	Part
0	Hahn, Heather Brown Oskaloosa Special Olympics	0 min, 15.94 sec	Part



Divisic	n: 09		
Bib#	Name	Final Score	Place
0	Nelson, Rhyan Burlington Midwest Magic Adult	0 min, 24.85 sec	1st
0	Degroot, Kelsey Oskaloosa Special Olympics	0 min, 26.66 sec	1st



Divisio	on: 10		
Bib#	Name	Final Score	Place
0	Powell, Tina Burlington Midwest Magic Adult	0 min, 22.16 sec	1st
0	Mead, Darci Burlington Midwest Magic Adult	0 min, 22.19 sec	2nd





Divisio	n: 11		
Bib#	Name	Final Score	Place
0	McWhorter, Jessica Fort Madison Schools	0 min, 30.59 sec	1st



Deculto Sheete for



Divisio	n: 12		
Bib#	Name	Final Score	Place
0	Buckles, Jolene Burlington Midwest Magic Adult	0 min, 38.85 sec	1st



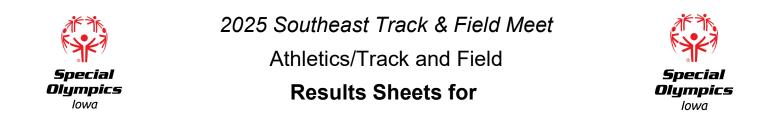


Divisio	n: 13		
Bib#	Name	Final Score	Place
0	Lowry, Betty Oskaloosa Special Olympics	0 min, 18.68 sec	1st





Divisio	n: 17		
Bib#	Name	Final Score	Place
0	Shallcross, David Fort Madison Schools	0 min, 19.85 sec	1st



Division: 19					
Bib#	Name	Final Score	Place		
0	Coffman, Jacob Fort Madison Schools	0 min, 20.53 sec	1st		
0	Stephens, Joseph E Fort Madison Schools	0 min, 22.44 sec	2nd		



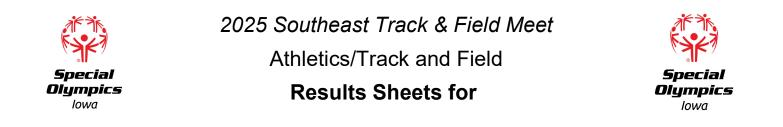


Divisio	n: 20		
Bib#	Name	Final Score	Place
0	Miller, Jimmy Dean Oskaloosa Special Olympics	0 min, 29.84 sec	1st






Divisio	n: 21		
Bib#	Name	Final Score	Place
0	Wagner, Dominic Fort Madison Schools	0 min, 18.13 sec	1st



Divisic	n: 22		
Bib#	Name	Final Score	Place
0	Allison, Daniel Oskaloosa Special Olympics	0 min, 16.82 sec	1st
0	Balzer, Jacob Fort Madison Schools	0 min, 18.53 sec	2nd
0	Pumphrey, Joshua (Josh) Ottumwa Bulldogs	0 min, 28.06 sec	3rd

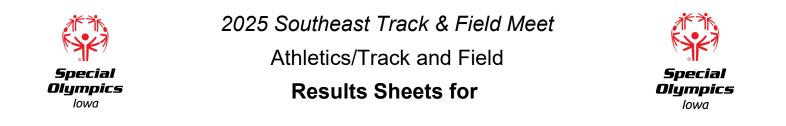


Divisio	Division: 23				
Bib#	Name	Final Score	Place		
0	Keep, Ryan Oskaloosa Special Olympics	0 min, 21.13 sec	1st		
0	Keppner, Austin Burlington Midwest Magic Adult	0 min, 23.59 sec	2nd		







Divisio	n: 24		
Bib#	Name	Final Score	Place
0	Boggs, Charlie Ottumwa Bulldogs	0 min, 29.53 sec	1st



Divisic	n: 25		
Bib#	Name	Final Score	Place
0	Ealey, Kris Burlington Midwest Magic Adult	0 min, 21.75 sec	1st
0	Nylin, Robert Burlington Midwest Magic Adult	0 min, 22.50 sec	2nd



Divisio	Division: 26					
Bib#	Name	Final Score	Place			
0	Stevens, Rex Burlington Midwest Magic Adult	0 min, 28.25 sec	1st			
0	Kester, Brian Burlington Midwest Magic Adult	0 min, 29.87 sec	2nd			



Divisio	Division: 27					
Bib#	Name	Final Score	Place			
0	York, Harold Burlington Midwest Magic Adult	0 min, 27.25 sec	1st			
0	Lyons, Ben Burlington Midwest Magic Adult	0 min, 40.57 sec	2nd			





Divisio	n: 28		
Bib#	Name	Final Score	Place
0	Lee, Kelly Burlington Midwest Magic Adult	0 min, 39.94 sec	1st



Athletics/Track and Field Results Sheets for

AT 800M Run



Divisio	n: F_22-29_1		
Bib#	Name	Final Score	Place
0	Galindo, Keera Ottumwa Bulldogs	4 min, 6.66 sec	1st



Athletics/Track and Field

Results Sheets for



AT Mini Javelin 300gr Female / Male 8-15

Divisio	on: F_8-11_1		
Bib#	Name	Final Score	Place
0	Dobson, Alexis SEIA Flaming Marshmallows	4m, 80.00cm	1st



Athletics/Track and Field

Special Olympics Iowa

Results Sheets for

AT Mini Javelin 300gr Female / Male 8-15

Divisio	n: F_12-15_1		
Bib#	Name	Final Score	Place
0	Dick, Dalila SEIA Flaming Marshmallows	3m, 30.00cm	1st





Divisio	n: F_16-21_1		
Bib#	Name	Final Score	Place
0	Orgovanyi, Dorotea SEIA Flaming Marshmallows	4m, 40.00cm	1st



Deculte Objects for

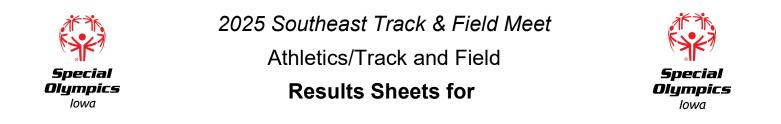


Divisio	n: F_16-21_2		
Bib#	Name	Final Score	Place
0	Pfaltgraf, Mallory Oskaloosa Special Olympics	5m, 20.00cm	1st





Divisio	n: F_22-29_1		
Bib#	Name	Final Score	Place
0	Hallgren, Jaime Ottumwa Bulldogs	2m, 80.00cm	1st



Division: F_22-29_2					
Bib#	Name	Final Score	Place		
0	Hayes, Ashlynn Fort Madison Schools	7m, 40.00cm	1st		
0	Carr, Addison Burlington Midwest Magic Adult	6m, 0.00cm	2nd		



Athletics/Track and Field



Divisio	n: F_22-29_3		
Bib#	Name	Final Score	Place
0	Boecker, Bailey Burlington Midwest Magic Adult	10m, 70.00cm	1st





Divisio	n: F_22-29_4		
Bib#	Name	Final Score	Place
0	Groenenboom, Anna Oskaloosa Special Olympics	10m, 50.00cm	1st





Divisio	n: F_30-50_1		
Bib#	Name	Final Score	Place
0	Hanson, Jinni Lynn SE IA Hot Shots	6m, 75.00cm	1st



Athletics/Track and Field



Divisio	n: F_30-50_2		
Bib#	Name	Final Score	Place
0	Nelson, Rhyan Burlington Midwest Magic Adult	8m, 15.00cm	1st





Divisio	n: F_51_2		
Bib#	Name	Final Score	Place
0	Lowry, Betty Oskaloosa Special Olympics	8m, 46.00cm	1st



Athletics/Track and Field



Divisio	n: M_8-11_1		
Bib#	Name	Final Score	Place
0	Klett, Reese SEIA Flaming Marshmallows	8m, 87.00cm	1st





Divisio	n: M_12-15_1		
Bib#	Name	Final Score	Place
0	Cosgrove, Jeremiah SEIA Flaming Marshmallows	6m, 15.00cm	1st



Athletics/Track and Field



Divisio	n: M_12-15_2		
Bib#	Name	Final Score	Place
0	Spurgeon, Cordell SEIA Flaming Marshmallows	5m, 58.00cm	1st



Athletics/Track and Field

Results Sheets for

AT Mini Javelin 400gr Men



Divisio	n: M_12-15_1		
Bib#	Name	Final Score	Place
0	Bohrn, Derek SEIA Flaming Marshmallows	12m, 15.00cm	1st



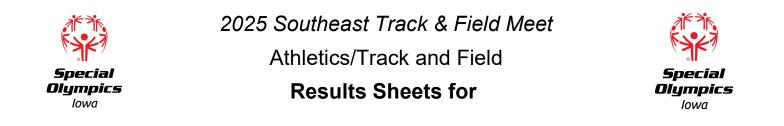
Athletics/Track and Field

Results Sheets for

AT Mini Javelin 400gr Men



Divisio	Division: M_16-21_1					
Bib#	Name	Final Score	Place			
0	Bare, Kaeden SEIA Flaming Marshmallows	7m, 30.00cm	1st			




Divisio	Division: M_16-21_2					
Bib#	Name	Final Score	Place			
0	Bernhardt, Wyatt Fort Madison Schools	12m, 0.00cm	1st			
0	Jones, Ian SEIA Flaming Marshmallows	7m, 0.00cm	2nd			



Athletics/Track and Field



Divisio	n: M_16-21_3		
Bib#	Name	Final Score	Place
0	Fleming, Brett Burlington Midwest Magic Adult	6m, 0.00cm	1st



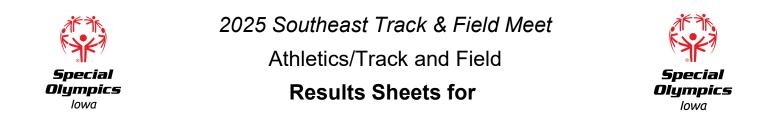
Divisio	Division: M_22-29_1					
Bib#	Name	Final Score	Place			
0	Benge, Skyler Fort Madison Schools	9m, 50.00cm	1st			
0	Putnam, Cannon SEIA Flaming Marshmallows	6m, 0.00cm	2nd			



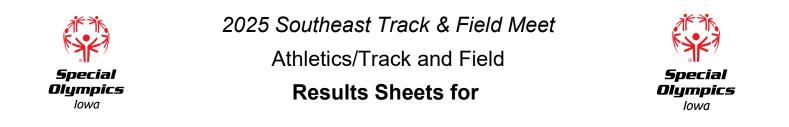
Athletics/Track and Field



Divisio	n: M_22-29_2		
Bib#	Name	Final Score	Place
0	Hawkins, Rj SEIA Flaming Marshmallows	8m, 80.00cm	1st



Divisio	on: M_22-29_3		
Bib#	Name	Final Score	Place
0	Knickerbocker, Andrew Burlington Midwest Magic Adult	15m, 10.00cm	1st
0	Albright, Austin Oskaloosa Special Olympics	11m, 90.00cm	2nd
0	Miller, Jimmy Dean Oskaloosa Special Olympics	9m, 70.00cm	3rd




Divisic	Division: M_22-29_4				
Bib#	Name	Final Score	Place		
0	Thurman, Jordan Oskaloosa Special Olympics	15m, 15.00cm	1st		
0	Haney, Cole Oskaloosa Special Olympics	13m, 50.00cm	2nd		



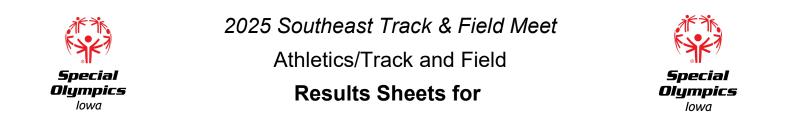
Athletics/Track and Field



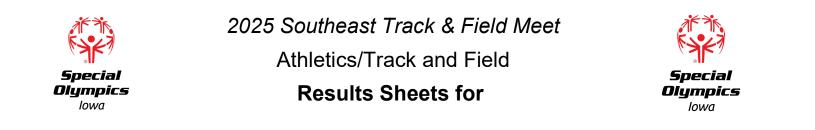
Divisio	n: M_30-50_1		
Bib#	Name	Final Score	Place
0	Jacob, James Burlington Midwest Magic Adult	8m, 60.00cm	1st



Divisio	Division: M_30-50_2					
Bib#	Name	Final Score	Place			
0	Clingman, Collins Ottumwa Bulldogs	7m, 80.00cm	1st			
0	Kamp, Matthew Burlington Midwest Magic Adult	7m, 70.00cm	2nd			



Divisic	n: M_30-50_3		
Bib#	Name	Final Score	Place
0	Robinson, Ross SE IA Hot Shots	12m, 25.00cm	1st
0	Waddell, Andrew (Aj) Oskaloosa Special Olympics	8m, 75.00cm	2nd

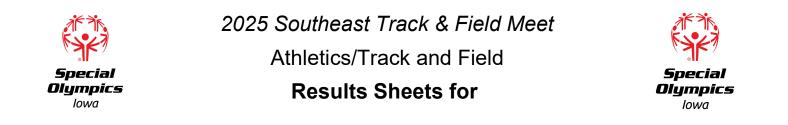


Divisio	on: M_30-50_4		
Bib#	Name	Final Score	Place
0	Doty, Kevin Burlington Midwest Magic Adult	12m, 45.00cm	1st
0	Balzer, Jacob Fort Madison Schools	12m, 25.00cm	2nd
0	Allison, Daniel Oskaloosa Special Olympics	9m, 75.00cm	3rd





Divisio	n: M_30-50_5		
Bib#	Name	Final Score	Place
0	Groenenboom, Jason Oskaloosa Special Olympics	11m, 85.00cm	1st



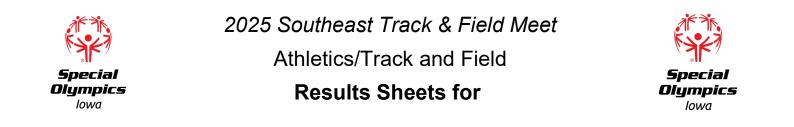
Divisic	n: M_30-50_6		
Bib#	Name	Final Score	Place
0	Eaglefeather, Terrence Oskaloosa Special Olympics	20m, 62.00cm	1st
0	Hahn, Craig Oskaloosa Special Olympics	17m, 60.00cm	2nd



Athletics/Track and Field



Divisio	n: M_51_1		
Bib#	Name	Final Score	Place
0	Kester, Brian Burlington Midwest Magic Adult	5m, 25.00cm	1st



Divisio	Division: M_51_2					
Bib#	Name	Final Score	Place			
0	Nylin, Robert Burlington Midwest Magic Adult	13m, 95.00cm	1st			
0	Boyd, David Oskaloosa Special Olympics	7m, 65.00cm	2nd			





Divisio	n: M_51_3		
Bib#	Name	Final Score	Place
0	VerSchuure, David Oskaloosa Special Olympics	13m, 30.00cm	1st



Athletics/Track and Field

Results Sheets for

AT Running Long Jump



Divisio	n: M_16-21_1		
Bib#	Name	Final Score	Place
0	Chamness, Trent Jay Fort Madison Schools	4m, 68.00cm	1st



Athletics/Track and Field

Results Sheets for

AT Shotput-Men



Divisio	n: M_16-21_2		
Bib#	Name	Final Score	Place
0	Houghton, Phillip Lamar Burlington Midwest Magic Adult	6m, 75.00cm	1st



Athletics/Track and Field

Results Sheets for

AT Shotput-Men



Divisio	n: M_16-21_3		
Bib#	Name	Final Score	Place
0	Jones, Patrick SEIA Flaming Marshmallows	8m, 39.00cm	1st



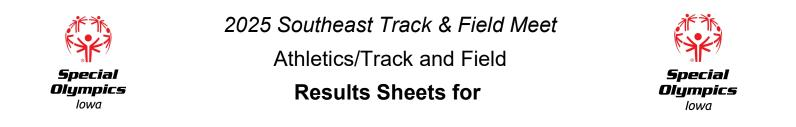


Divisio	n: M_22-29_1		
Bib#	Name	Final Score	Place
0	Freitag, Raymond Fort Madison Schools	7m, 59.00cm	1st

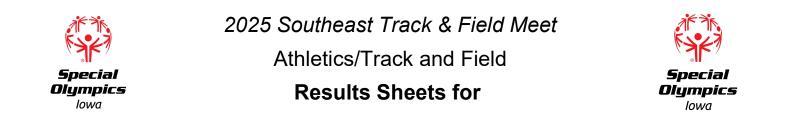




Divisio	n: M_22-29_2		
Bib#	Name	Final Score	Place
0	Coffman, Jacob Fort Madison Schools	5m, 18.00cm	1st



Divisio	Division: M_30-50_1					
Bib#	Name	Final Score	Place			
0	McBeth, Edward Burlington Midwest Magic Adult	7m, 23.00cm	1st			
0	Smith, Dakin Ottumwa Bulldogs	4m, 57.00cm	2nd			



Divisio	Division: M_30-50_2					
Bib#	Name	Final Score	Place			
0	Fullenkamp, Jacob Burlington Midwest Magic Adult	7m, 61.00cm	1st			
0	Raines, Jeremiah (JD) Ottumwa Bulldogs	5m, 92.00cm	2nd			



Athletics/Track and Field



Divisio	n: M_51_1		
Bib#	Name	Final Score	Place
0	Riley, Marvin Burlington Midwest Magic Adult	3m, 51.00cm	1st





Divisio	n: M_51_2		
Bib#	Name	Final Score	Place
0	Coakley, Terrence (Terry) Burlington Midwest Magic Adult	5m, 20.00cm	1st



Athletics/Track and Field

Results Sheets for

AT Shotput-Women



Divisio	n: F_12-15_1		
Bib#	Name	Final Score	Place
0	Chamness, Fayth Hope Fort Madison Schools	5m, 59.00cm	1st



Athletics/Track and Field

Results Sheets for

AT Shotput-Women



Divisio	n: F_22-29_1		
Bib#	Name	Final Score	Place
0	Galindo, Keera Ottumwa Bulldogs	4m, 41.00cm	1st



Athletics/Track and Field



Divisio	n: F_30_1		
Bib#	Name	Final Score	Place
0	Fuhrer, Sarah Burlington Midwest Magic Adult	3m, 68.00cm	1st





Divisio	n: F_30_2		
Bib#	Name	Final Score	Place
0	Mather, Mary Ottumwa Bulldogs	6m, 12.00cm	1st



Athletics/Track and Field Results Sheets for

AT Softball Throw



Divisio	n: F_8-11_1		
Bib#	Name	Final Score	Place
0	Miller, Juliet Fort Madison Schools	8m, 30.00cm	1st



Athletics/Track and Field Results Sheets for



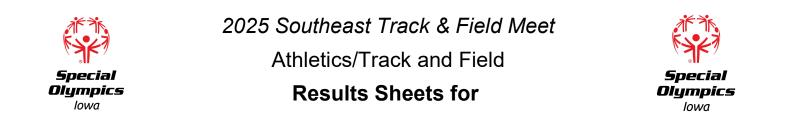


Divisio	n: F_12-15_1		
Bib#	Name	Final Score	Place
0	Lowe, Peyton Burlington Schools	5m, 30.00cm	1st

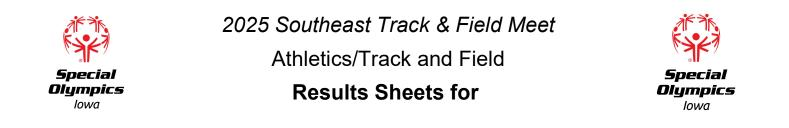




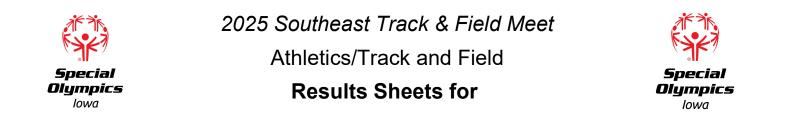
Divisio	n: F_12-15_2		
Bib#	Name	Final Score	Place
0	Starks, Bayley Fort Madison Schools	9m, 75.00cm	1st



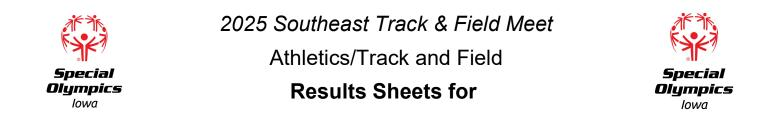
Divisio	on: F_12-15_3		
Bib#	Name	Final Score	Place
0	Faidley, Abigail Burlington Schools	13m, 58.00cm	1st
0	Dunham, Ember Sigourney Schools	10m, 97.00cm	2nd



Division: F_12-15_4				
Bib#	Name	Final Score	Place	
0	Erickson, Annie Burlington Schools	19m, 50.00cm	1st	
0	Conrad, Violet Sigourney Schools	13m, 82.00cm	2nd	
0	Clark, MaKayla Sigourney Schools	13m, 80.00cm	3rd	



Division: F_12-15_5					
Bib#	Name	Final Score	Place		
0	Lucas, Brooklyn Sigourney Schools	18m, 54.00cm	1st		
0	Bessine, Chloe Burlington Schools	12m, 53.00cm	2nd		

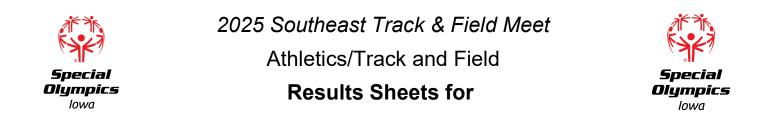


Divisio	on: F_16-21_1		
Bib#	Name	Final Score	Place
0	Dunham, Emeline (Emma) Wapello Starbursts	8m, 54.00cm	1st
0	Eskew, Janelle Ottumwa Bulldogs	6m, 26.00cm	2nd






Divisio	n: F_16-21_2		
Bib#	Name	Final Score	Place
0	Owens, Lexie Sigourney Schools	7m, 80.00cm	1st



Divisio	Division: F_16-21_3				
Bib#	Name	Final Score	Place		
0	Wymore, Morgan Burlington Schools	14m, 85.00cm	1st		
0	Houghton, Josephine (Josie) May Burlington Midwest Magic Adult	12m, 79.00cm	2nd		



Divisio	Division: F_22-29_2				
Bib#	Name	Final Score	Place		
0	VanDonselaar, Brianna Oskaloosa Special Olympics	11m, 74.00cm	1st		
0	Walsh, Kathleen (Katie) Oskaloosa Special Olympics	7m, 78.00cm	2nd		





Divisio	n: F_22-29_3		
Bib#	Name	Final Score	Place
0	Wolff, Brenna Oskaloosa Special Olympics	10m, 45.00cm	1st



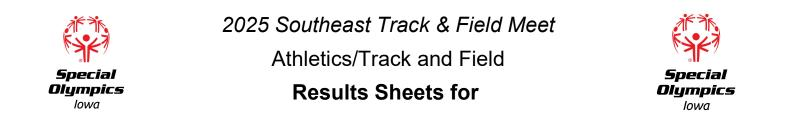


Divisio	n: F_30-50_1		
Bib#	Name	Final Score	Place
0	McWhorter, Jessica Fort Madison Schools	5m, 34.00cm	1st





Divisio	n: F_30-50_2		
Bib#	Name	Final Score	Place
0	Spence, Margaret (Maggie) Burlington Midwest Magic Adult	7m, 20.00cm	1st

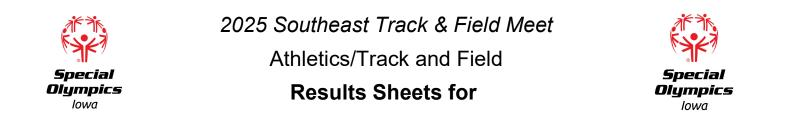


Divisio	on: F_30-50_3		
Bib#	Name	Final Score	Place
0	Askren, Elizabeth Oskaloosa Special Olympics	6m, 20.00cm	1st
0	Munsterman, Rachel Oskaloosa Special Olympics	4m, 40.00cm	2nd

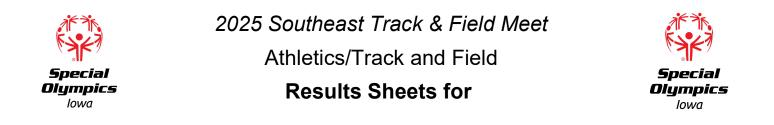




Divisio	on: F_30-50_4		
Bib#	Name	Final Score	Place
0	Burke, Krisha Fort Madison Schools	13m, 48.00cm	1st
0	Mead, Darci Burlington Midwest Magic Adult	12m, 10.00cm	2nd
0	Powell, Tina Burlington Midwest Magic Adult	11m, 25.00cm	3rd
0	Dawson, Stephanie Fort Madison Schools	10m, 64.00cm	4th
0	Hahn, Heather Brown Oskaloosa Special Olympics	10m, 38.00cm	5th
0	Engelhoven, Katie Oskaloosa Special Olympics	8m, 97.00cm	6th



Divisio	on: F_30-50_5		
Bib#	Name	Final Score	Place
0	Meislahn, Alexis Oskaloosa Special Olympics	10m, 17.00cm	1st
0	Buckles, Jolene Burlington Midwest Magic Adult	10m, 3.00cm	2nd
0	Degroot, Kelsey	7m, 20.00cm	3rd

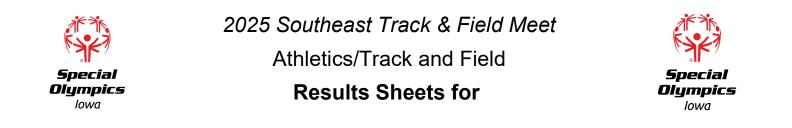


Divisio	n: F_30-50_6		
Bib#	Name	Final Score	Place
0	Starks, Sara Fort Madison Schools	18m, 51.00cm	1st
0	Holtkamp, Kasse Fort Madison Schools	16m, 76.00cm	2nd
0	Coy, Alaundra (Ali) Oskaloosa Special Olympics	15m, 28.00cm	3rd
0	Selken, Katie Oskaloosa Special Olympics	12m, 80.00cm	4th





Divisio	n: F_30-50_7		
Bib#	Name	Final Score	Place
0	Cram, Samantha Fort Madison Schools	19m, 79.00cm	1st

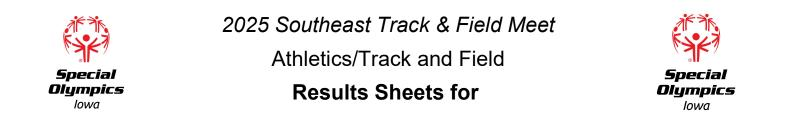


Divisio	n: F_51_3		
Bib#	Name	Final Score	Place
0	Magnuson, Regina Burlington Midwest Magic Adult	11m, 4.00cm	1st
0	Jones, Jennifer "Jill" Oskaloosa Special Olympics	9m, 13.00cm	2nd





Division: M_8-11_1				
Bib#	Name	Final Score	Place	
0	Shallcross, Benjamin Fort Madison Schools	4m, 40.00cm	1st	

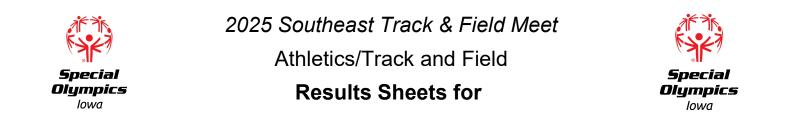


Divisio	Division: M_8-11_2				
Bib#	Name	Final Score	Place		
0	Van Wyk, Coy Wapello Starbursts	9m, 80.00cm	1st		
0	Shallcross, David Fort Madison Schools	6m, 90.00cm	2nd		





Divisio	n: M_8-11_3		
Bib#	Name	Final Score	Place
0	Starks, Anthony Fort Madison Schools	11m, 50.00cm	1st



Division: M_8-11_4				
Bib#	Name	Final Score	Place	
0	Flowers, Isaiah Oskaloosa Special Olympics	11m, 39.00cm	1st	
0	Starks, Sylvester Fort Madison Schools	7m, 67.00cm	2nd	



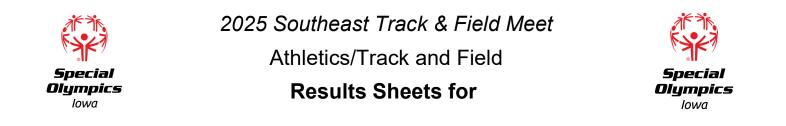


Divisio	n: M_8-11_5		
Bib#	Name	Final Score	Place
0	Lucas, Jacob Sigourney Schools	26m, 49.00cm	1st

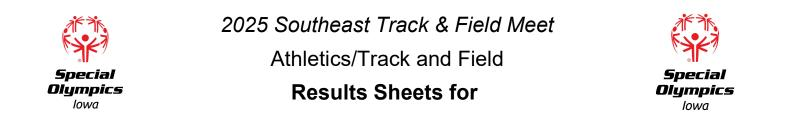




Divisio	n: M_12-15_1		
Bib#	Name	Final Score	Place
0	Donlan, Terran Burlington Schools	5m, 92.00cm	1st



Divisic	Division: M_12-15_3					
Bib#	Name	Final Score	Place			
0	Donlan, Jack Edward Nickolas Burlington Schools	17m, 48.00cm	1st			
0	Brissee, Jacob Sigourney Schools	13m, 74.00cm	2nd			



Divisic	on: M_12-15_4		
Bib#	Name	Final Score	Place
0	Kemp, Quenton Burlington Schools	23m, 52.00cm	1st
0	Newton, Jacob Fort Madison Schools	23m, 45.00cm	2nd
0	Erickson, Chance Burlington Schools	20m, 13.00cm	3rd



Deculto Chesta for



Divisio	n: M_12-15_5		
Bib#	Name	Final Score	Place
0	Boorman, Atticus Sigourney Schools	17m, 46.00cm	1st



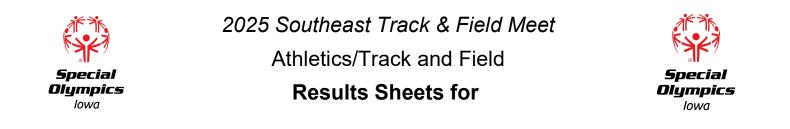


Divisio	n: M_12-15_6		
Bib#	Name	Final Score	Place
0	Berges, Memphis Burlington Schools	30m, 41.00cm	1st





Divisio	Division: M_16-21_2				
Bib#	Name	Final Score	Place		
0	Wasson, Joshua (Jj) John Burlington Schools	14m, 92.00cm	1st		



Divisio	Division: M_16-21_3				
Bib#	Name	Final Score	Place		
0	Stout, Shawn Sigourney Schools	19m, 80.00cm	1st		
0	Doane, Toby Sigourney Schools	18m, 71.00cm	2nd		



2025 Southeast Track & Field Meet

Athletics/Track and Field



Divisio	n: M_22-29_1		
Bib#	Name	Final Score	Place
0	Riles, Tyson Burlington Midwest Magic Adult	5m, 37.00cm	1st





Divisio	n: M_22-29_2		
Bib#	Name	Final Score	Place
0	Cook, Brenton Fort Madison Schools	12m, 19.00cm	1st



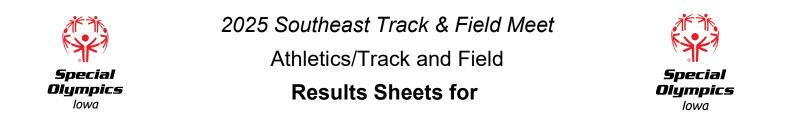


Divisio	n: M_22-29_3		
Bib#	Name	Final Score	Place
0	Stephens, Joseph E Fort Madison Schools	14m, 71.00cm	1st

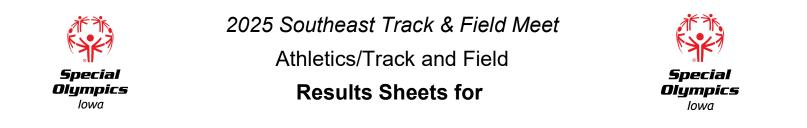




Divisio	n: M_30-50_1		
Bib#	Name	Final Score	Place
0	Pumphrey, Joshua (Josh) Ottumwa Bulldogs	4m, 30.00cm	1st



Divisio	Division: M_30-50_2				
Bib#	Name	Final Score	Place		
0	Walker Jr., Daniel SEIA Flaming Marshmallows	7m, 32.00cm	1st		
0	Boggs, Charlie Ottumwa Bulldogs	5m, 64.00cm	2nd		



Divisio	on: M_30-50_3		
Bib#	Name	Final Score	Place
0	Keppner, Austin Burlington Midwest Magic Adult	10m, 28.00cm	1st
0	Crossett, Michael Ottumwa Bulldogs	9m, 26.00cm	2nd



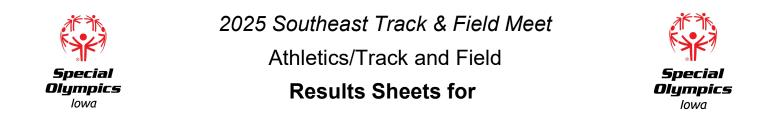


Divisio	n: M_30-50_4		
Bib#	Name	Final Score	Place
0	Kline, Jason Oskaloosa Special Olympics	7m, 62.00cm	1st

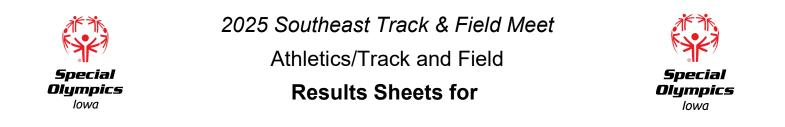




Divisio	n: M_30-50_5		
Bib#	Name	Final Score	Place
0	Starks, Nathan Fort Madison Schools	16m, 34.00cm	1st



Divisio	Division: M_51_1				
Bib#	Name	Final Score	Place		
0	Edwards, Michael (Mike) Burlington Midwest Magic Adult	5m, 96.00cm	1st		
0	Stevens, Rex Burlington Midwest Magic Adult	5m, 84.00cm	2nd		



Divisio	Division: M_51_2				
Bib#	Name	Final Score	Place		
0	Sells, Robert Burlington Midwest Magic Adult	9m, 23.00cm	1st		
0	Lee, Kelly Burlington Midwest Magic Adult	7m, 50.00cm	2nd		

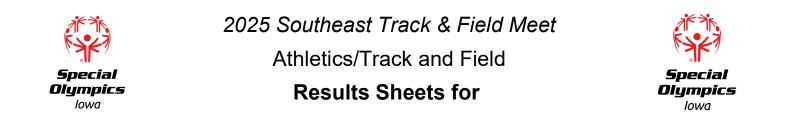


2025 Southeast Track & Field Meet


Athletics/Track and Field



Divisio	n: M_51_3		
Bib#	Name	Final Score	Place
0	Mehler, Michael Burlington Midwest Magic Adult	18m, 30.00cm	1st
0	Ealey, Kris Burlington Midwest Magic Adult	12m, 79.00cm	2nd
0	Lyons, Ben Burlington Midwest Magic Adult	8m, 40.00cm	3rd
0	York, Harold Burlington Midwest Magic Adult	8m, 0.00cm	4th



Divisic	n: M_51_4		
Bib#	Name	Final Score	Place
0	Nichols, Robert Oskaloosa Special Olympics	11m, 6.00cm	1st
0	German, Mark Oskaloosa Special Olympics	11m, 4.00cm	2nd



Divisio	on: M_51_5		
Bib#	Name	Final Score	Place
0	Coleman, Joseph (Joe) Burlington Midwest Magic Adult	19m, 6.00cm	1st
0	Coyle, Jerry Oskaloosa Special Olympics	18m, 47.00cm	2nd



Athletics/Track and Field

Results Sheets for

AT Standing Long Jump



Divisio	n: F_8-11_1		
Bib#	Name	Final Score	Place
0	Miller, Juliet Fort Madison Schools	1m, 0.00cm	1st



Athletics/Track and Field

Results Sheets for

AT Standing Long Jump



Divisio	n: F_22-29_1		
Bib#	Name	Final Score	Place
0	Schierbrock, Sarah Rose Fort Madison Schools	0m, 72.00cm	1st





Divisio	n: F_30-50_1		
Bib#	Name	Final Score	Place
0	Dawson, Stephanie Fort Madison Schools	0m, 85.00cm	1st





Divisio	n: M_12-15_1		
Bib#	Name	Final Score	Place
0	Donlan, Jack Edward Nickolas Burlington Schools	1m, 55.00cm	1st



Athletics/Track and Field




Divisio	n: M_16-21_1		
Bib#	Name	Final Score	Place
0	Allman, Brody Oskaloosa Special Olympics	1m, 15.00cm	1st





Divisio	n: M_16-21_2		
Bib#	Name	Final Score	Place
0	Carson, Caleb Fort Madison Schools	1m, 95.00cm	1st

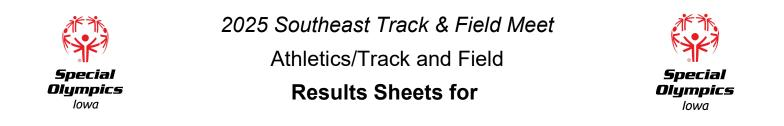


Divisio	Division: M_22-29_1				
Bib#	Name	Final Score	Place		
0	Benge, Nathan Fort Madison Schools	2m, 6.00cm	1st		
0	Walljasper, Lucas Fort Madison Schools	1m, 65.00cm	2nd		





Divisio	n: M_30-50_1		
Bib#	Name	Final Score	Place
0	Keep, Ryan Oskaloosa Special Olympics	0m, 87.00cm	1st



Divisio	on: M_30-50_2		
Bib#	Name	Final Score	Place
0	Wagner, Dominic Fort Madison Schools	1m, 45.00cm	1st
0	Ballard, Marty Oskaloosa Special Olympics	1m, 10.00cm	2nd





Divisio	n: M_30-50_3		
Bib#	Name	Final Score	Place
0	Sveback, William (Billy) Fort Madison Schools	1m, 92.00cm	1st



Athletics/Track and Field

Results Sheets for

AT Tennis Ball Throw



Divisio	n: F_12-15_1		
Bib#	Name	Final Score	Place
0	Phillips, Taylor SEIA Flaming Marshmallows	1m, 77.00cm	1st



Athletics/Track and Field

Results Sheets for

AT Tennis Ball Throw



Divisio	n: F_12-15_2		
Bib#	Name	Final Score	Place
0	Gilpin, Addison Burlington Schools	5m, 32.00cm	1st





Divisio	n: F_22-29_1		
Bib#	Name	Final Score	Place
0	Michmershuizen, Marijka Oskaloosa Special Olympics	5m, 12.00cm	1st



Athletics/Track and Field




Divisio	n: M_8-11_1		
Bib#	Name	Final Score	Place
0	Dobson, Blake SEIA Flaming Marshmallows	2m, 80.00cm	1st





Divisio	n: M_8-11_2		
Bib#	Name	Final Score	Place
0	Thompson, Aiden Burlington Schools	7m, 50.00cm	1st



Divisic	n: M_30-50_1		
Bib#	Name	Final Score	Place
0	Harris, Cody SEIA Flaming Marshmallows	2m, 34.00cm	1st
0	Harris, Cody SEIA Flaming Marshmallows	0 min, 13.97 sec	1st



Athletics/Track and Field

Results Sheets for

AT 4X100 Race Walk Relay



Division: C_22_1		
Name	Final Score	Place
Fort Madison CoEd Sr Walk Relay	3 min, 21.72 sec	1st



Athletics/Track and Field

Results Sheets for

AT 4X100 Race Walk Relay



Division: F_22_1		
Name	Final Score	Place
Fort Madison Sr Female Walk Relay	3 min, 27.97 sec	1st



Results Sheets for



Division: M_22_1		
Name	Final Score	Place
Fort Madison Sr Male Walk Relay	3 min, 5.72 sec	1st




Athletics/Track and Field

Results Sheets for

AT 4X100 Run Relay



Division: M_8-15_2		
Name	Final Score	Place
Fort Madison Jr Male Run Relay	1 min, 45.37 sec	1st



Division: M_22_1		
Name	Final Score	Place
FM Fluffernutters	2 min, 15.09 sec	1st

- -



Results Sheets for



Heat 001

Division:M_22_2
NameFinal ScorePlaceFort Madison Sr Male Run Relay1 min, 0.59 sec1st



Results Sheets for



Division: M_22_3		
Name	Final Score	Place
FM Might 'Mallows	1 min, 37.21 sec	1st



Athletics/Track and Field

Results Sheets for

AT 4X100 Run Relay Unf



Division: C_16_1		
Name	Final Score	Place
Fort Madison Unified CoEd Relay	1 min, 14.38 sec	1st



Athletics/Track and Field

Results Sheets for

AT 4X100 Run Relay Unf



Division: F_8-15_1		
Name	Final Score	Place
Fort Madison Unified Female	1 min, 33.37 sec	1st