

2025 South Central Track & Field Meet

Athletics/Track and Field

Results Sheets for

AT 100M Dash



Divisio	n: F_8-11_1		
Bib#	Name	Final Score	Place
0	Rubio, Annie Fontanelle Rubio	0 min, 20.22 sec	1st



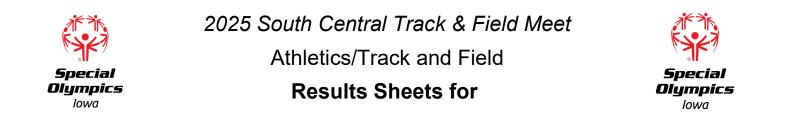
2025 South Central Track & Field Meet

Athletics/Track and Field





Division: F_12-15_1				
Bib#	Name	Final Score	Place	
0	O'Brien, Brylie Mount Ayr Schools	0 min, 17.37 sec	1st	
0	Lane, Trinity Knoxville CSD Panthers	0 min, 23.63 sec	2nd	



Divisio	Division: F_12-15_2					
Bib#	Name	Final Score	Place			
0	Anderson, Alyssa Chariton Community Schools	0 min, 15.35 sec	1st			
0	Walker, Madison Pella CSD	0 min, 22.06 sec	2nd			





Divisio	Division: F_12-15_3				
Bib#	Name	Final Score	Place		
0	Lane, Addison Knoxville CSD Panthers	0 min, 27.19 sec	1st		





Divisio	n: F_16-21_1		
Bib#	Name	Final Score	Place
0	Sook, Blakelynn Mount Ayr Schools	0 min, 18.03 sec	1st





Divisio	n: F_16-21_2		
Bib#	Name	Final Score	Place
0	Adams, Megan Norwalk High School	0 min, 21.44 sec	1st





Divisio	n: F_16-21_3		
Bib#	Name	Final Score	Place
0	Ruble, Brooklyn Chariton Community Schools	0 min, 48.37 sec	1st



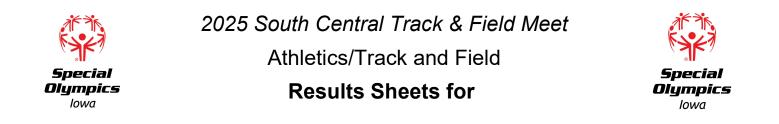


Divisio	n: F_22-29_1		
Bib#	Name	Final Score	Place
0	Jackson, Mercy Indianola Christian Oppt Ctr	0 min, 25.00 sec	1st





Divisio	n: F_22-29_2		
Bib#	Name	Final Score	Place
0	Morrow, Ashley Marion Co SO	0 min, 25.54 sec	1st

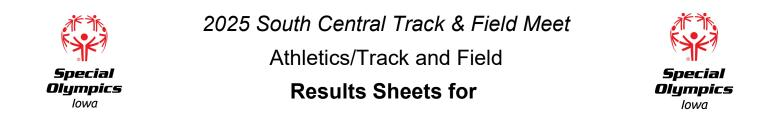


Divisio	Division: F_30-50_1					
Bib#	Name	Final Score	Place			
0	Pringle, Elizabeth (Libby) Indianola Christian Oppt Ctr	0 min, 29.50 sec	1st			
0	Remsing, Savannah Corydon Sirf Twisters	0 min, 31.46 sec	2nd			

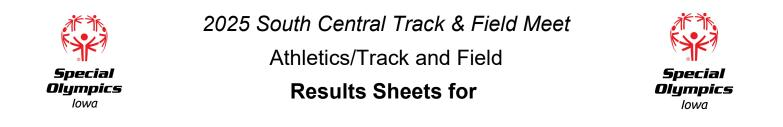




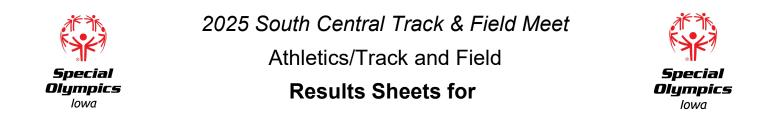
Divisio	n: F_30-50_2		
Bib#	Name	Final Score	Place
0	Reber, Theresa Corydon Sirf Twisters	0 min, 29.75 sec	1st



Divisic	Division: M_8-11_1				
Bib#	Name	Final Score	Place		
0	Pentico, Noah Norwalk Lakewood Elementary	0 min, 20.34 sec	1st		
0	Harryman, Izaac Norwalk Lakewood Elementary	1 min, 6.03 sec	2nd		



Divisio	Division: M_8-11_2				
Bib#	Name	Final Score	Place		
0	Brenizer, Hank Norwalk Lakewood Elementary	0 min, 23.72 sec	1st		
0	White, Christopher Chariton Community Schools	0 min, 28.83 sec	2nd		

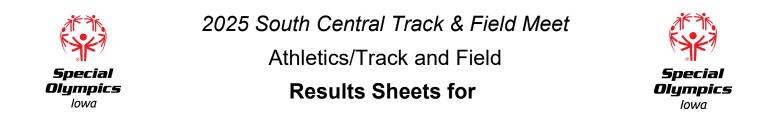


Division: M_8-11_3				
Bib#	Name	Final Score	Place	
0	Vandusseldorp, Preston Knoxville CSD Panthers	0 min, 21.87 sec	1st	
0	Marshall, Conner Knoxville CSD Panthers	0 min, 25.60 sec	2nd	





Divisio	n: M_8-11_4		
Bib#	Name	Final Score	Place
0	Hartman, James Knoxville CSD Panthers	0 min, 32.75 sec	1st

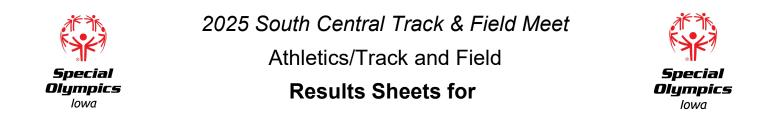


Division: M_8-11_5				
Bib#	Name	Final Score	Place	
0	Tomlinson, Blake Winterset Schools	0 min, 21.03 sec	1st	
0	Fairbairn, Dylan Prairie City Monroe PCM	0 min, 35.84 sec	2nd	

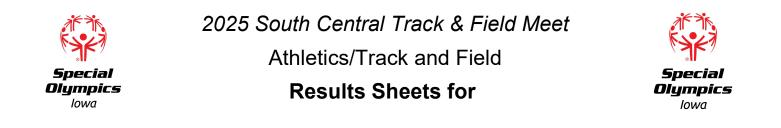




Divisio	n: M_12-15_1		
Bib#	Name	Final Score	Place
0	Davis, Zavian Murray Schools	0 min, 15.22 sec	1st



Divisio	Division: M_12-15_2				
Bib#	Name	Final Score	Place		
0	Nunnikhoven, Micah Pella CSD	0 min, 17.97 sec	1st		
0	Pope, Michael Knoxville CSD Panthers	0 min, 48.78 sec	2nd		



Divisio	Division: M_12-15_3				
Bib#	Name	Final Score	Place		
0	Coffey, Matthew Morman Trail Saints	0 min, 19.91 sec	1st		
0	Manriques, Hunter Carlisle Schools Wildcats	0 min, 20.25 sec	2nd		
0	Fields, Hudson Pella CSD	0 min, 25.22 sec	3rd		






Divisio	n: M_12-15_4		
Bib#	Name	Final Score	Place
0	Barton Jr, Tommy Knoxville CSD Panthers	0 min, 25.25 sec	1st

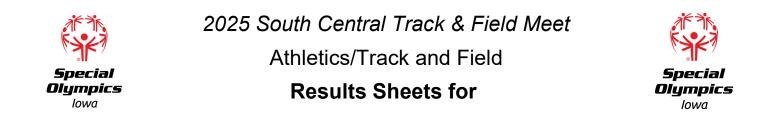




Divisio	n: M_16-21_1		
Bib#	Name	Final Score	Place
0	Tomlinson, Carsen Norwalk High School	0 min, 17.38 sec	1st



Divisio	on: M_16-21_2		
Bib#	Name	Final Score	Place
0	Messamaker, Mason Norwalk High School	0 min, 23.06 sec	1st
0	McCreery, Timothy Knoxville CSD Panthers	0 min, 26.71 sec	2nd
0	Lyons, Anthony Mount Ayr Schools	1 min, 9.47 sec	3rd



Divisio	Division: M_16-21_3				
Bib#	Name	Final Score	Place		
0	Schmitz, Mitchell Knoxville CSD Panthers	0 min, 21.31 sec	1st		
0	Larsen, Adam Norwalk High School	0 min, 23.34 sec	2nd		



Deculto Shooto for





Divisio	n: M_16-21_4		
Bib#	Name	Final Score	Place
0	Eads, Daniel Chariton Community Schools	0 min, 18.53 sec	1st





Divisio	n: M_16-21_5		
Bib#	Name	Final Score	Place
0	Martin, Seth Marion Co SO	0 min, 29.75 sec	1st



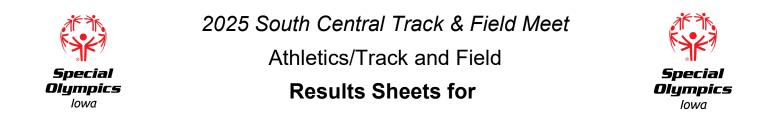


Divisio	n: M_16-21_6		
Bib#	Name	Final Score	Place
0	Hamer, Carrick Prairie City Monroe PCM	0 min, 30.41 sec	1st

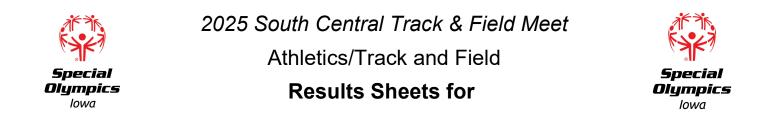




Divisio	n: M_22-29_1		
Bib#	Name	Final Score	Place
0	Echeverria, Juan Luis Clarke CSD Special Olympics	0 min, 16.03 sec	1st



Divisio	Division: M_22-29_2				
Bib#	Name	Final Score	Place		
0	Gilbride, Shawn Winterset Schools	0 min, 17.94 sec	1st		
0	Morgan, Joe Marion Co SO	0 min, 28.13 sec	2nd		



Divisio	Division: M_22-29_3				
Bib#	Name	Final Score	Place		
0	Heywood, Benjamin (Ben) Marion Co SO	0 min, 24.47 sec	1st		
0	Parkhurst, Luke Corydon Sirf Twisters	0 min, 27.04 sec	2nd		





Divisio	n: M_22-29_5		
Bib#	Name	Final Score	Place
0	Baughman, Beau Leon Sirf Twisters	0 min, 21.81 sec	1st





Divisio	n: M_30-50_1		
Bib#	Name	Final Score	Place
0	Baier, Brandon Orient Macksburg Alumni	0 min, 13.13 sec	1st





Divisio	n: M_30-50_2		
Bib#	Name	Final Score	Place
0	Cargill, Elijah Anita Golden Eagles	0 min, 17.66 sec	1st



2025 South Central Track & Field Meet

Athletics/Track and Field Results Sheets for





Divisio	Division: F_22-29_1				
Bib#	Name	Final Score	Place		
0	Lee, Paige Corydon Sirf Twisters	1 min, 1.79 sec	1st		



2025 South Central Track & Field Meet

Athletics/Track and Field Results Sheets for





Divisio	n: F_30-50_1		
Bib#	Name	Final Score	Place
0	Lynch, Judy Winterset Schools	1 min, 24.19 sec	1st





Divisio	n: F_51_1		
Bib#	Name	Final Score	Place
0	Bush, Karen Winterset Schools	1 min, 50.59 sec	1st





Divisio	n: M_30-50_1		
Bib#	Name	Final Score	Place
0	Lewis, Joshua Leon Sirf Twisters	0 min, 42.28 sec	1st





Division: M_51_1				
Bib#	Name	Final Score	Place	
0	Holmes, Raymond Afton CARE	0 min, 50.19 sec	1st	



Athletics/Track and Field





Divisio	n: M_30-50_1		
Bib#	Name	Final Score	Place
0	Blaine, Nathaniel (Nate) Greenfield Blaine	9 min, 11.75 sec	1st



Athletics/Track and Field

Results Sheets for

AT 200M Dash



Divisic	Division: M_8-11_1					
Bib#	Name	Final Score	Place			
0	Rogers, Parker Norwalk Lakewood Elementary	0 min, 43.50 sec	1st			
0	Baker, Liam Norwalk Lakewood Elementary	0 min, 46.03 sec	2nd			





Divisio	n: M_16-21_1		
Bib#	Name	Final Score	Place
0	Hull, Joe Norwalk High School	0 min, 39.97 sec	1st





Divisio	n: M_30-50_1		
Bib#	Name	Final Score	Place
0	Tridle, Jordan Orient Macksburg Alumni	0 min, 44.34 sec	1st



Athletics/Track and Field

Results Sheets for

AT 25M Push Me Please



Division: M_16-21_1				
Bib#	Name	Final Score	Place	
0	Marquis, Boden (Bo) Norwalk High School	0 min, 16.37 sec	1st	



Athletics/Track and Field

Results Sheets for

AT 25M Push Me Please



Division:					
Bib#	Name	Final Score	Place		
0	Marquis, Boden (Bo) Norwalk High School		1st		



Athletics/Track and Field

Results Sheets for

AT 25M Walk With Me




Divisic	Division: F_8-11_1					
Bib#	Name	Final Score	Place			
0	Paul, Drew Prairie City Monroe PCM	0 min, 10.28 sec	1st			
0	Henderson, Jayde Norwalk Orchard Hills Elementary	0 min, 10.57 sec	2nd			

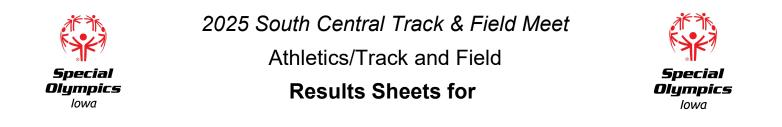




Divisio	n: F_16-21_1		
Bib#	Name	Final Score	Place
0	Cowling, Harper (Harp) Norwalk Middle School	0 min, 18.49 sec	1st



Division: M_8-11_1					
Bib#	Name	Final Score	Place		
0	Jordan, Jett Norwalk Middle School	0 min, 15.37 sec	1st		
0	O'Leary-Aerts, Conor Norwalk Orchard Hills Elementary	0 min, 16.28 sec	2nd		



Division: M_8-11_2				
Bib#	Name	Final Score	Place	
0	Rusher, Seeley Norwalk Orchard Hills Elementary	0 min, 28.75 sec	1st	
0	Avalos, Moses Prairie City Monroe PCM	0 min, 38.28 sec	2nd	





Divisio	n: M_16-21_1		
Bib#	Name	Final Score	Place
0	Schnitker, Thatcher Norwalk High School	0 min, 19.00 sec	



Athletics/Track and Field

Results Sheets for

AT 25M Walk



Divisio	n: F_12-15_1		
Bib#	Name	Final Score	Place
0	Waddell, Katelynn Carlisle Schools Wildcats	0 min, 16.93 sec	1st



Athletics/Track and Field

Results Sheets for

AT 25M Walk



Divisio	n: M_8-11_1		
Bib#	Name	Final Score	Place
0	Rassavong, Leo Carlisle Schools Wildcats	0 min, 9.53 sec	1st





Divisio	n: M_16-21_2		
Bib#	Name	Final Score	Place
0	Myers, Cooper Norwalk High School	0 min, 13.04 sec	1st



Athletics/Track and Field

Results Sheets for

AT 400M Dash



Divisio	n: F_8-11_1		
Bib#	Name	Final Score	Place
0	Manchester, Haevynn Norwalk Lakewood Elementary	2 min, 19.31 sec	1st



Athletics/Track and Field

Results Sheets for

AT 400M Dash



Divisio	n: F_12-15_1		
Bib#	Name	Final Score	Place
0	Courtney, Katie Prairie City Monroe PCM	2 min, 6.06 sec	1st





Division: M_16-21_1				
Bib#	Name	Final Score	Place	
0	Simmons, James Knoxville CSD Panthers	1 min, 16.81 sec	1st	





Divisio	n: M_16-21_2		
Bib#	Name	Final Score	Place
0	Crile, Alex Knoxville CSD Panthers	2 min, 34.25 sec	1st





Divisio	n: M_30-50_1		
Bib#	Name	Final Score	Place
0	Tridle, Jordan Orient Macksburg Alumni	1 min, 51.85 sec	1st




Athletics/Track and Field

Results Sheets for

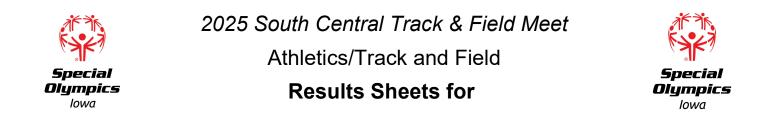
AT 50M Dash



Division: F_8-11_1					
Bib#	Name	Final Score	Place		
0	Stegmann, Haley Morman Trail Saints	0 min, 11.56 sec	1st		
0	Nickelson, Ada Prairie City Monroe PCM	0 min, 11.81 sec	2nd		
0	Rinehart, Veda Prairie City Monroe PCM		DNF		



Division: F_8-11_2				
Bib#	Name	Final Score	Place	
0	Wanders, Skyleigh Prairie City Monroe PCM	0 min, 12.09 sec	1st	
0	Emerson, Brielle Indianola Whittier Elem	0 min, 17.27 sec	2nd	
0	Gwinn, Raelynn Chariton Community Schools	0 min, 17.50 sec	3rd	

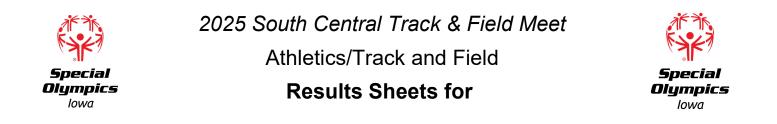


Divisio	Division: F_12-15_1					
Bib#	Name	Final Score	Place			
0	Baxter, Emily Carlisle Schools Wildcats	0 min, 9.59 sec	1st			
0	Wilson, Adrianna Carlisle Schools Wildcats	0 min, 9.88 sec	2nd			






Divisio	Division: F_12-15_2				
Bib#	Name	Final Score	Place		
0	McCleese, Kennedy Carlisle Schools Wildcats	0 min, 17.34 sec	1st		



Division: F_12-15_3				
Bib#	Name	Final Score	Place	
0	Swanson-Banks, Abby Winterset Schools	0 min, 10.69 sec	1st	
0	Kneller, Kendall Norwalk Lakewood Elementary	0 min, 15.28 sec	2nd	
0	Ehler, Alexandria Prairie City Monroe PCM	0 min, 17.71 sec	3rd	



Divisio	Division: F_12-15_4					
Bib#	Name	Final Score	Place			
0	Hugen, Teah Pella CSD	0 min, 17.19 sec	1st			
0	Kendrick, Ava Knoxville CSD Panthers	0 min, 18.47 sec	2nd			





Divisio	n: F_12-15_5		
Bib#	Name	Final Score	Place
0	Andringa, Emma Pella CSD	0 min, 11.47 sec	1st



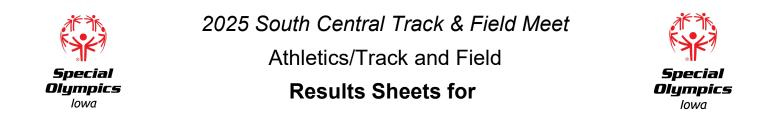


Divisio	n: F_12-15_6		
Bib#	Name	Final Score	Place
0	Blakesley, Rosaleigh Indianola HS	0 min, 11.85 sec	1st






Divisio	n: F_16-21_1		
Bib#	Name	Final Score	Place
0	Butler, Zoey Mount Ayr Schools	0 min, 12.13 sec	1st



Division: F_16-21_2					
Bib#	Name	Final Score	Place		
0	Kniep, Tessa Mount Ayr Schools	0 min, 9.31 sec	1st		
0	Garland, Cayla Pella CSD	0 min, 12.87 sec	2nd		

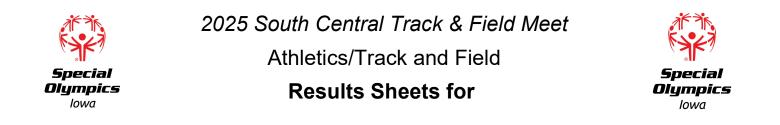


Division: F_16-21_3				
Bib#	Name	Final Score	Place	
0	Stegmann, Riley Morman Trail Saints	0 min, 13.60 sec	1st	
0	Tallman, Marisa Carlisle Schools Wildcats	0 min, 15.30 sec	2nd	
0	Willcox, Alexis	0 min, 16.38 sec	3rd	






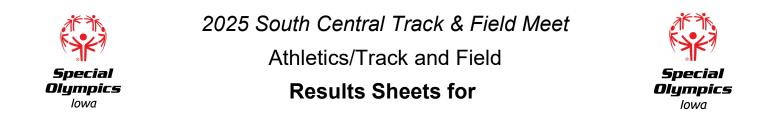
Divisio	n: F_16-21_4		
Bib#	Name	Final Score	Place
0	Barth, Kayla Indianola HS	0 min, 36.25 sec	1st



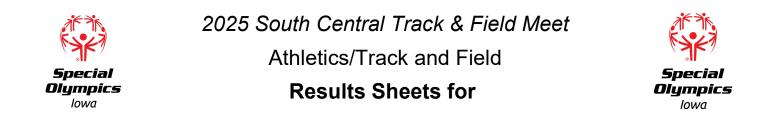
Divisio	Division: F_22-29_1					
Bib#	Name	Final Score	Place			
0	Turnage, Michelle Marion Co SO	0 min, 10.21 sec	1st			
0	Jackson, Mercy Indianola Christian Oppt Ctr	0 min, 10.91 sec	2nd			



Divisio	n: F_22-29_2		
Bib#	Name	Final Score	Place
0	Van Buren, Rebecca Leon Sirf Twisters	0 min, 9.66 sec	1st
0	O'Hair, Allison Indianola Christian Oppt Ctr	0 min, 15.59 sec	2nd



Divisic	n: F_22-29_3		
Bib#	Name	Final Score	Place
0	Curl, Savannah Leon Sirf Twisters	0 min, 12.44 sec	1st
0	Jones, Angela Winterset Schools	0 min, 14.22 sec	2nd
0	O'Connor, Tanji Marion Co SO	0 min, 20.34 sec	3rd



Divisio	Division: F_30-50_1				
Bib#	Name	Final Score	Place		
0	Wease, Angel Corydon Sirf Twisters		1st		
0	Boswell, Holly Leon Sirf Twisters		2nd		



Athletics/Track and Fleid



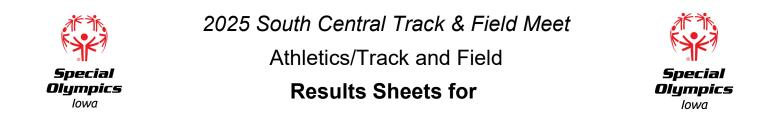
Divisio	on: F_30-50_2		
Bib#	Name	Final Score	Place
0	Silver, Melissa		1st
	Leon Sirf Twisters		




Athletics/Track and Field



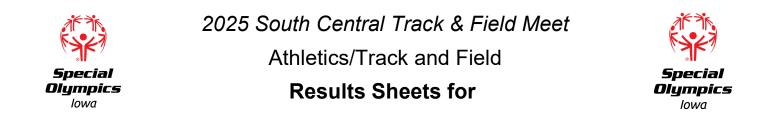
Divisio	n: F_30-50_3		
Bib#	Name	Final Score	Place
0	Marvin, Ashley		1st
	Indianola Christian Oppt Ctr		



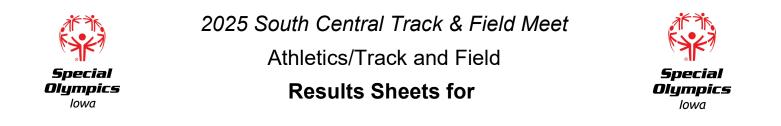
Divisic	Division: M_8-11_1				
Bib#	Name	Final Score	Place		
0	Holland, Reid Prairie City Monroe PCM	0 min, 9.72 sec	1st		
0	Davis, Kolby Murray Schools	0 min, 10.15 sec	2nd		
0	Miller, Knolan Prairie City Monroe PCM	0 min, 12.19 sec	3rd		



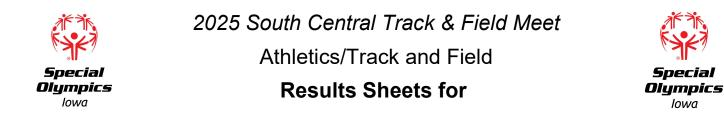
Divisio	Division: M_8-11_2				
Bib#	Name	Final Score	Place		
0	Kennedy, Caleb Winterset Schools	0 min, 12.00 sec	1st		
0	Bennett, Easton Prairie City Monroe PCM	0 min, 12.69 sec	2nd		




Divisio	Division: M_8-11_4					
Bib#	Name	Final Score	Place			
0	Dowie, Hudson Pella CSD	0 min, 12.37 sec	1st			
0	Moo, Jayson Prairie City Monroe PCM	0 min, 17.04 sec	2nd			




Division: M_12-15_1					
Bib#	Name	Final Score	Place		
0	Smith, Bentlee Carlisle Schools Wildcats	0 min, 12.22 sec	1st		
0	Bugge, Damien Carlisle Schools Wildcats	0 min, 12.78 sec	2nd		



Divisio	on: M_12-15_2		
Bib#	Name	Final Score	Place
0	Davis, Waylon Murray Schools	0 min, 8.34 sec	1st
0	Heap, Lucas Pella CSD	0 min, 9.69 sec	2nd
0	McCollough, Connor Indianola MS	0 min, 10.37 sec	3rd
0	Smith, Eli Carlisle Schools Wildcats	0 min, 18.65 sec	4th



Divisio	on: M_12-15_3		
Bib#	Name	Final Score	Place
0	Rewerts, Dominic Winterset Schools	0 min, 12.30 sec	1st
0	Marvin, Brody Indianola MS	0 min, 10.75 sec	1st
0	Larson, Jonathan Clarke CSD Special Olympics	0 min, 15.35 sec	3rd




Divisio	Division: M_12-15_4				
Bib#	Name	Final Score	Place		
0	Bakley, Brooks Norwalk Middle School	0 min, 12.47 sec	1st		
0	Cooper, Wyatt Prairie City Monroe PCM	0 min, 34.87 sec	2nd		





Divisio	n: M_16-21_1		
Bib#	Name	Final Score	Place
0	Mann, Jordan Clarke CSD Special Olympics	0 min, 8.44 sec	1st



Divisio	Division: M_16-21_2					
Bib#	Name	Final Score	Place			
0	Pinegar, Gage Carlisle Schools Wildcats	0 min, 8.79 sec	1st			
0	Williams, Charles Winterset Schools	0 min, 9.66 sec	2nd			





Divisio	n: M_16-21_3		
Bib#	Name	Final Score	Place
0	Helton, Landyn Prairie City Monroe PCM	0 min, 10.63 sec	1st





Divisio	n: M_22-29_1		
Bib#	Name	Final Score	Place
0	Fearno, Taylor Marion Co SO	0 min, 7.78 sec	1st






Divisio	n: M_30-50_1		
Bib#	Name	Final Score	Place
0	Wampler, Terry (TJ) James Anita Golden Eagles	0 min, 9.52 sec	1st





Divisio	n: M_30-50_2		
Bib#	Name	Final Score	Place
0	Wilson, Connor Indianola Wilson	0 min, 16.83 sec	1st



Division: M_30-50_3				
Bib#	Name	Final Score	Place	
0	Cross, Cameron Marion Co SO	0 min, 13.85 sec	1st	
0	Livingston, Owen Fontanelle Cyclones	0 min, 30.50 sec	2nd	



Athletics/Track and Field

Results Sheets for

AT 50M Walk With Me



Divisio	n: F_12-15_1		
Bib#	Name	Final Score	Place
0	Reum, Mei-Lin Norwalk Middle School	0 min, 15.90 sec	1st



Athletics/Track and Field

Results Sheets for

AT 50M Walk With Me



Division: F_16-21_1				
Bib#	Name	Final Score	Place	
0	Pettyjohn, Caylee Knoxville CSD Panthers	0 min, 44.72 sec	1st	





Division: F_51_1				
Bib#	Name	Final Score	Place	
0	Brown, Tracey Gene Fontanelle Cyclones	0 min, 41.28 sec	1st	



Athletics/Track and Field



Divisio	n: M_8-11_1		
Bib#	Name	Final Score	Place
0	Criger, Max Norwalk Orchard Hills Elementary	0 min, 15.06 sec	1st



Athletics/Track and Field

Results Sheets for

AT 50M Walk



Divisio	n: F_8-11_1		
Bib#	Name	Final Score	Place
0	Cockerham, Savannah Chariton Community Schools	0 min, 17.94 sec	1st



Athletics/Track and Field

Results Sheets for

AT 50M Walk

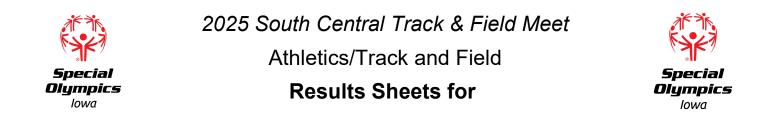


Divisio	n: F_8-11_2		
Bib#	Name	Final Score	Place
0	Graham, Vivienne Prairie City Monroe PCM	0 min, 22.43 sec	1st






Divisio	n: F_22-29_1		
Bib#	Name	Final Score	Place
0	Christensen, Marissa Anita Golden Eagles	0 min, 19.60 sec	1st



Divisio	on: F_22-29_2		
Bib#	Name	Final Score	Place
0	Taylor, Jessika Leon Sirf Twisters	0 min, 20.50 sec	1st
0	Beeler, Amber Anita Golden Eagles	0 min, 22.91 sec	2nd



Divisio	Division: F_30-50_1				
Bib#	Name	Final Score	Place		
0	Prunty, Mary-Kate Anita Golden Eagles	0 min, 20.53 sec	1st		
0	Ford, Kristyn Elaine Leon Sirf Twisters	0 min, 26.53 sec	2nd		






Divisio	n: F_30-50_2		
Bib#	Name	Final Score	Place
0	Parmer, Racheal Leon Sirf Twisters	0 min, 27.68 sec	1st





Divisio	n: M_12-15_1		
Bib#	Name	Final Score	Place
0	Hensley, Jantz Carlisle Schools Wildcats	0 min, 26.30 sec	1st



Divisio	Division: M_16-21_1				
Bib#	Name	Final Score	Place		
0	Thompson, Brayedin Indianola HS	0 min, 33.50 sec	1st		
0	Beckjorden, Breyton Prairie City Monroe PCM	0 min, 53.50 sec	2nd		






Divisio	n: M_16-21_2		
Bib#	Name	Final Score	Place
0	Bakley, Bronson Norwalk High School	0 min, 50.99 sec	1st





Divisio	n: M_22-29_1		
Bib#	Name	Final Score	Place
0	Ripperger, Tegan Marion Co SO	0 min, 41.81 sec	1st



Divisic	Division: M_30-50_1				
Bib#	Name	Final Score	Place		
0	Prunty, Kyler Joseph Anita Golden Eagles	0 min, 19.19 sec	1st		
0	Garrison, Shawn Corydon Sirf Twisters	0 min, 22.31 sec	2nd		





Divisio	n: M_30-50_2		
Bib#	Name	Final Score	Place
0	Gulbranson, Patrick Renn Anita Golden Eagles	0 min, 19.50 sec	1st





Divisio	n: M_30-50_3		
Bib#	Name	Final Score	Place
0	Roemer, James Leon Sirf Twisters	0 min, 22.37 sec	1st



Athletics/Track and Field

Results Sheets for

AT High Jump



Divisio	n: M_12-15_1		
Bib#	Name	Final Score	Place
0	Davis, Zavian Murray Schools	1m, 50.00cm	1st



Athletics/Track and Field

Results Sheets for

AT High Jump



Division:				
Bib#	Name	Final Score	Place	
0	Davis, Zavian Murray Schools		1st	



Athletics/Track and Field



Results Sheets for

AT Mini Javelin 300gr Female / Male 8-15

Divisio	Division: F_8-11_1					
Bib#	Name	Final Score	Place			
0	Mielak, Lily Norwalk Lakewood Elementary	4m, 30.00cm	1st			
0	Cockerham, Savannah Chariton Community Schools	2m, 70.00cm	2nd			





Divisio	n: F_12-15_1		
Bib#	Name	Final Score	Place
0	Bugge, Alessa Carlisle Big Cats	4m, 89.00cm	1st





Divisio	n: F_12-15_2		
Bib#	Name	Final Score	Place
0	Hugen, Teah Pella CSD	4m, 3.00cm	1st



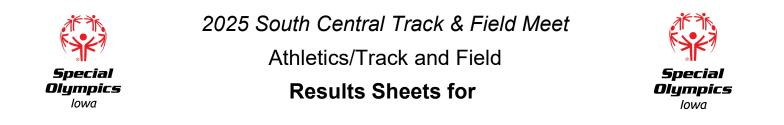


Divisio	n: F_12-15_3		
Bib#	Name	Final Score	Place
0	Stewart, Cheyenne Carlisle Big Cats	5m, 76.00cm	1st






Divisio	n: F_16-21_1		
Bib#	Name	Final Score	Place
0	Ruble, Brooklyn Chariton Community Schools	2m, 60.00cm	1st



Divisio	Division: F_16-21_2					
Bib#	Name	Final Score	Place			
0	Easton, Justyne Indianola HS	7m, 0.00cm	1st			
0	Cole, Alivia Mount Ayr Schools	6m, 7.00cm	2nd			

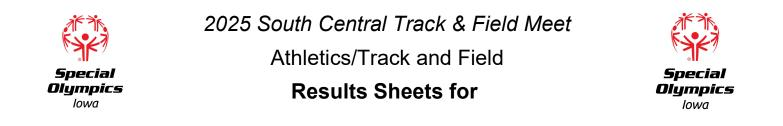


Divisio	Division: F_16-21_3				
Bib#	Name	Final Score	Place		
0	Garland, Cayla Pella CSD	9m, 68.00cm	1st		
0	Sook, Blakelynn Mount Ayr Schools	8m, 79.00cm	1st		





Divisio	n: F_16-21_4		
Bib#	Name	Final Score	Place
0	Butler, Zoey Mount Ayr Schools	6m, 42.00cm	1st

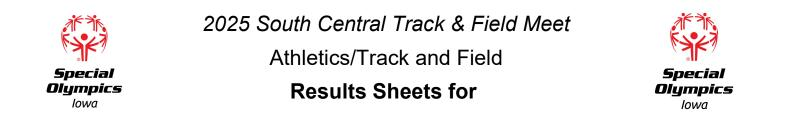


Divisic	n: F_22-29_1		
Bib#	Name	Final Score	Place
0	Turnage, Michelle Marion Co SO	9m, 57.00cm	1st
0	Taylor, Jessika Leon Sirf Twisters	8m, 32.00cm	2nd
0	O'Hair, Allison Indianola Christian Oppt Ctr	6m, 85.00cm	3rd





Divisio	n: F_22-29_2		
Bib#	Name	Final Score	Place
0	Curl, Savannah Leon Sirf Twisters	11m, 16.00cm	1st



Divisio	Division: F_22-29_3				
Bib#	Name	Final Score	Place		
0	Beeler, Amber Anita Golden Eagles	21m, 11.00cm	1st		
0	Van Buren, Rebecca Leon Sirf Twisters	18m, 42.00cm	2nd		





Divisio	n: F_30-50_1		
Bib#	Name	Final Score	Place
0	Parmer, Racheal Leon Sirf Twisters	3m, 19.00cm	1st





Divisio	n: F_30-50_2		
Bib#	Name	Final Score	Place
0	Reber, Theresa Corydon Sirf Twisters	7m, 8.00cm	1st





Divisio	n: F_30-50_3		
Bib#	Name	Final Score	Place
0	Boswell, Holly Leon Sirf Twisters	11m, 5.00cm	1st






Divisio	n: F_30-50_4		
Bib#	Name	Final Score	Place
0	Silver, Melissa Leon Sirf Twisters	7m, 75.00cm	1st






Divisio	n: F_51_1		
Bib#	Name	Final Score	Place
0	Brown, Tracey Gene Fontanelle Cyclones	4m, 28.00cm	1st



Divisio	Division: M_8-11_1					
Bib#	Name	Final Score	Place			
0	Pentico, Noah Norwalk Lakewood Elementary	9m, 20.00cm	1st			
0	Wilson, Tyson Carlisle Schools Wildcats	8m, 90.00cm	2nd			



Divisio	Division: M_8-11_2					
Bib#	Name	Final Score	Place			
0	Schreiner, Henry Carlisle Big Cats	5m, 67.00cm	1st			
0	Brenizer, Hank Norwalk Lakewood Elementary	5m, 60.00cm	2nd			



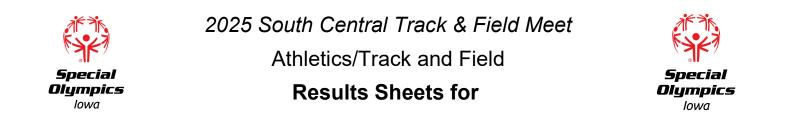


Divisio	n: M_12-15_1		
Bib#	Name	Final Score	Place
0	Boyer, Hayden Carlisle Schools Wildcats	4m, 53.00cm	1st

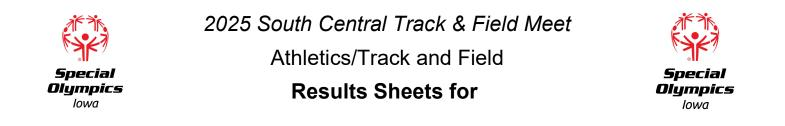




Divisio	n: M_12-15_2		
Bib#	Name	Final Score	Place
0	Pope, Michael Knoxville CSD Panthers	9m, 69.00cm	1st



Division: M_12-15_3					
Bib#	Name	Final Score	Place		
0	Bergstrom, Miles Carlisle Schools Wildcats	10m, 67.00cm	1st		
0	Coffey, Matthew Morman Trail Saints	3m, 87.00cm	2nd		



Divisio	Division: M_12-15_4					
Bib#	Name	Final Score	Place			
0	Nunnikhoven, Micah Pella CSD	11m, 37.00cm	1st			
0	Young, Dillon Mount Ayr Schools	6m, 75.00cm	2nd			



2025 South Central Track & Field Meet

Athletics/Track and Field



Results Sheets for

AT Mini Javelin 400gr Men

Divisio	Division: M_16-21_1					
Bib#	Name	Final Score	Place			
0	Martin, Seth Marion Co SO	9m, 23.00cm	1st			
0	Pinegar, Gage Carlisle Schools Wildcats	9m, 70.00cm	1st			



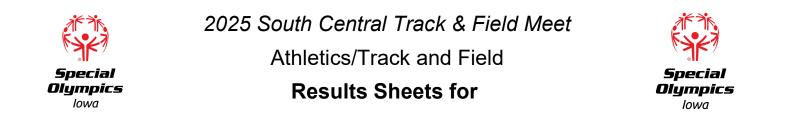


Divisio	n: M_22-29_1		
Bib#	Name	Final Score	Place
0	Gall, Tyler Anita Golden Eagles	16m, 48.00cm	1st





Divisio	n: M_22-29_2		
Bib#	Name	Final Score	Place
0	Baughman, Beau Leon Sirf Twisters	12m, 49.00cm	1st

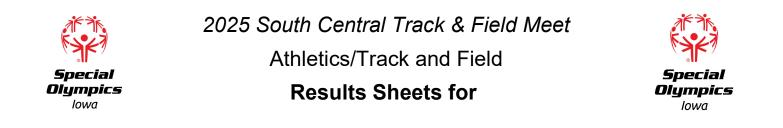


Division: M_22-29_3				
Bib#	Name	Final Score	Place	
0	Clapham, James Leon Sirf Twisters	16m, 55.00cm	1st	
0	Fearno, Taylor Marion Co SO	14m, 37.00cm	2nd	





Divisio	n: M_30-50_1		
Bib#	Name	Final Score	Place
0	Gulbranson, Patrick Renn Anita Golden Eagles	9m, 40.00cm	1st



Divisio	on: M_30-50_2		
Bib#	Name	Final Score	Place
0	Lewis, Joshua Leon Sirf Twisters	14m, 90.00cm	1st
0	Roemer, James Leon Sirf Twisters	12m, 60.00cm	2nd
0	Garrison, Shawn Corydon Sirf Twisters	11m, 87.00cm	3rd





Divisio	n: M_30-50_3		
Bib#	Name	Final Score	Place
0	Wampler, Terry (TJ) James Anita Golden Eagles	14m, 81.00cm	1st





Divisio	n: M_30-50_4		
Bib#	Name	Final Score	Place
0	Baier, Brandon Orient Macksburg Alumni	36m, 0.00cm	1st



2025 South Central Track & Field Meet

Athletics/Track and Field

Results Sheets for

AT Running Long Jump



Division: F_8-11_1				
Bib#	Name	Final Score	Place	
0	Owens, Payton Carlisle Big Cats	1m, 60.00cm	1st	



2025 South Central Track & Field Meet

Athletics/Track and Field

Results Sheets for

AT Running Long Jump



Divisio	n: F_12-15_1		
Bib#	Name	Final Score	Place
0	Bugge, Alessa Carlisle Big Cats	1m, 60.00cm	1st





Divisio	n: F_12-15_2		
Bib#	Name	Final Score	Place
0	Stewart, Cheyenne Carlisle Big Cats	2m, 40.00cm	1st





Divisio	n: F_16-21_1		
Bib#	Name	Final Score	Place
0	Rice, Jordan Carlisle Big Cats	1m, 80.00cm	1st






Divisio	n: F_16-21_2		
Bib#	Name	Final Score	Place
0	Bugge, Regan Carlisle Big Cats	2m, 10.00cm	1st

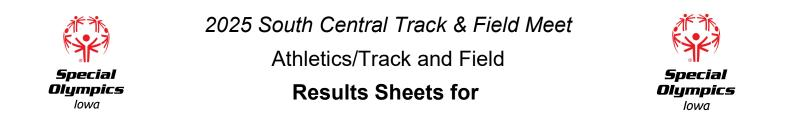




Divisio	n: F_30-50_1		
Bib#	Name	Final Score	Place
0	Hart, Charity Indianola Christian Oppt Ctr	2m, 70.00cm	1st



Divisio	on: M_8-11_1		
Bib#	Name	Final Score	Place
0	Rogers, Parker Norwalk Lakewood Elementary	2m, 86.00cm	1st
0	Harryman, Izaac Norwalk Lakewood Elementary	1m, 68.00cm	2nd



Divisic	Division: M_8-11_2					
Bib#	Name	Final Score	Place			
0	Ramos, Xavier Carlisle Big Cats	1m, 70.00cm	1st			
0	Schreiner, Henry Carlisle Big Cats	1m, 13.00cm	2nd			
0	Stutsman, Avery Carlisle Big Cats	0m, 95.00cm	3rd			





Divisio	n: M_8-11_3		
Bib#	Name	Final Score	Place
0	Holland, Reid Prairie City Monroe PCM	0m, 80.00cm	1st





Divisio	n: M_30-50_1		
Bib#	Name	Final Score	Place
0	Cargill, Elijah Anita Golden Eagles		1st



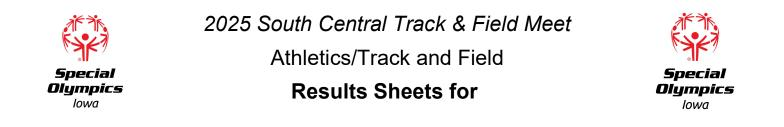
Athletics/Track and Field

Results Sheets for

AT Shotput-Men



Divisio	Division: M_16-21_1				
Bib#	Name	Final Score	Place		
0	Hull, Joe Norwalk High School	8m, 35.00cm	1st		
0	Williams, Charles Winterset Schools	6m, 90.00cm	2nd		



Divisio	Division: M_16-21_2				
Bib#	Name	Final Score	Place		
0	Martin, Jacob Norwalk High School	7m, 37.00cm	1st		
0	Lyons, Anthony Mount Ayr Schools	6m, 71.00cm	2nd		





Divisic	n: M_22-29_1		
Bib#	Name	Final Score	Place
0	Gilbride, Shawn Winterset Schools	6m, 10.00cm	1st





Divisio	n: M_22-29_2		
Bib#	Name	Final Score	Place
0	Parkhurst, Luke Corydon Sirf Twisters	10m, 30.00cm	1st





Divisio	n: M_22-29_3		
Bib#	Name	Final Score	Place
0	Morgan, Joe Marion Co SO	5m, 60.00cm	1st





Divisio	n: M_30-50_1		
Bib#	Name	Final Score	Place
0	Reineke, Cody Anita Golden Eagles	4m, 55.00cm	1st





Divisio	n: M_30-50_2		
Bib#	Name	Final Score	Place
0	Prunty, Kyler Joseph Anita Golden Eagles	7m, 69.00cm	1st



Athletics/Track and Field

Results Sheets for

AT Shotput-Women



Divisic	on: F_30_1		
Bib#	Name	Final Score	Place
0	Prunty, Mary-Kate		1st
	Anita Golden Eagles		



Athletics/Track and Field

Results Sheets for

AT Softball Throw



Divisio	n: F_8-11_2		
Bib#	Name	Final Score	Place
0	O'Neil, Leslie Mount Ayr Schools	5m, 70.00cm	1st



Athletics/Track and Field

Results Sheets for

AT Softball Throw



Divisio	Division: F_8-11_3					
Bib#	Name	Final Score	Place			
0	Gwinn, Raelynn Chariton Community Schools	10m, 67.00cm	1st			
0	Stegmann, Haley Morman Trail Saints	9m, 98.00cm	2nd			






Divisio	n: F_8-11_4		
Bib#	Name	Final Score	Place
0	Owens, Payton Carlisle Big Cats	12m, 35.00cm	1st

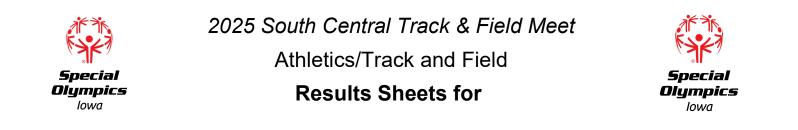




Divisio	n: F_8-11_5		
Bib#	Name	Final Score	Place
0	Rubio, Annie Fontanelle Rubio	11m, 77.00cm	1st



Divisic	on: F_12-15_1		
Bib#	Name	Final Score	Place
0	McCleese, Kennedy Carlisle Schools Wildcats	11m, 30.00cm	1st
0	Andringa, Emma Pella CSD	9m, 0.00cm	2nd
0	Reum, Mei-Lin Norwalk Middle School	6m, 27.00cm	3rd



Divisio	on: F_12-15_2		
Bib#	Name	Final Score	Place
0	Baxter, Emily Carlisle Schools Wildcats	16m, 1.00cm	1st
0	Swanson-Banks, Abby Winterset Schools	12m, 92.00cm	2nd
0	Wilson, Adrianna Carlisle Schools Wildcats	9m, 63.00cm	3rd



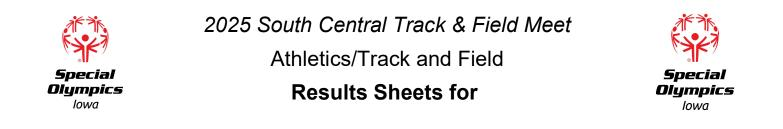


Divisio	Division: F_12-15_3				
Bib#	Name	Final Score	Place		
0	Walker, Madison Pella CSD	12m, 70.00cm	1st		

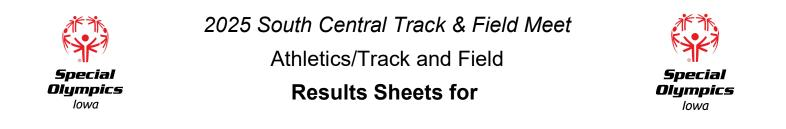





Divisio	n: F_12-15_4		
Bib#	Name	Final Score	Place
0	Anderson, Alyssa Chariton Community Schools	9m, 95.00cm	1st



Division: F_16-21_1					
Bib#	Name	Final Score	Place		
0	Tallman, Marisa Carlisle Schools Wildcats	8m, 50.00cm	1st		
0	Stegmann, Riley Morman Trail Saints	7m, 90.00cm	2nd		
0	Cowling, Harper (Harp) Norwalk Middle School	0m, 50.00cm	3rd		



Divisic	n: F_16-21_2		
Bib#	Name	Final Score	Place
0	Rice, Jordan Carlisle Big Cats	12m, 40.00cm	1st
0	Willcox, Alexis Winterset Schools	10m, 18.00cm	2nd
0	Bugge, Regan Carlisle Big Cats	8m, 30.00cm	3rd



Divisio	Division: F_22-29_1					
Bib#	Name	Final Score	Place			
0	Lee, Paige Corydon Sirf Twisters	9m, 50.00cm	1st			
0	Jones, Angela Winterset Schools	8m, 50.00cm	2nd			






Divisio	n: F_22-29_2		
Bib#	Name	Final Score	Place
0	Morrow, Ashley Marion Co SO	16m, 70.00cm	1st

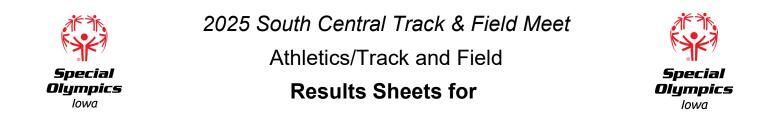




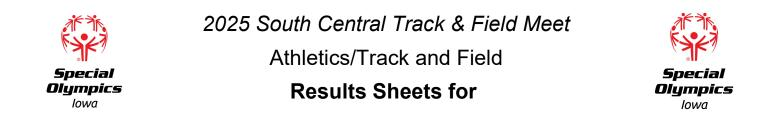
Divisio	n: F_30-50_1		
Bib#	Name	Final Score	Place
0	Marvin, Ashley Indianola Christian Oppt Ctr	6m, 70.00cm	1st



Divisio	Division: F_30-50_2					
Bib#	Name	Final Score	Place			
0	Remsing, Savannah Corydon Sirf Twisters	9m, 30.00cm	1st			
0	Pringle, Elizabeth (Libby) Indianola Christian Oppt Ctr	8m, 80.00cm	2nd			



Divisio	on: F_30-50_3		
Bib#	Name	Final Score	Place
0	Lynch, Judy Winterset Schools	9m, 90.00cm	1st
0	Wease, Angel Corydon Sirf Twisters	9m, 70.00cm	2nd
0	Miller, Kristen Afton CARE	9m, 20.00cm	3rd



Divisio	Division: F_30-50_4					
Bib#	Name	Final Score	Place			
0	Stralow, Savannah Marion Co SO	13m, 60.00cm	1st			
0	Hart, Charity Indianola Christian Oppt Ctr	12m, 50.00cm	2nd			



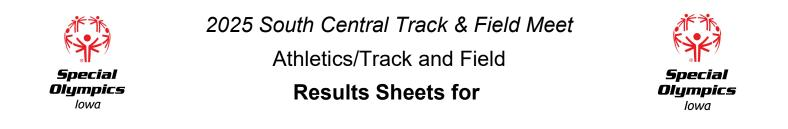


Divisio	n: F_30-50_5		
Bib#	Name	Final Score	Place
0	Ford, Kristyn Elaine Leon Sirf Twisters	5m, 80.00cm	1st





Divisio	n: F_51_1		
Bib#	Name	Final Score	Place
0	Bush, Karen Winterset Schools	8m, 10.00cm	1st



Division: M_8-11_1					
Bib#	Name	Final Score	Place		
0	Baker, Liam Norwalk Lakewood Elementary	16m, 80.00cm	1st		
0	Jordan, Jett Norwalk Middle School	3m, 16.00cm	2nd		





Divisio	n: M_8-11_4		
Bib#	Name	Final Score	Place
0	Stutsman, Avery Carlisle Big Cats	5m, 10.00cm	1st



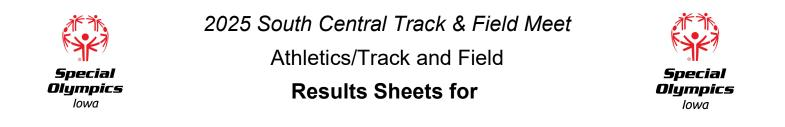


Division: M_8-11_5					
Bib#	Name	Final Score	Place		
0	Dowie, Hudson Pella CSD	6m, 24.00cm	1st		






Divisio	n: M_8-11_6		
Bib#	Name	Final Score	Place
0	Kennedy, Caleb Winterset Schools	11m, 44.00cm	1st



Divisio	Division: M_8-11_7					
Bib#	Name	Final Score	Place			
0	Tomlinson, Blake Winterset Schools	15m, 25.00cm	1st			
0	Ramos, Xavier Carlisle Big Cats	5m, 24.00cm	2nd			

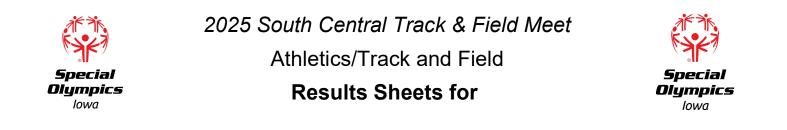


Divisio	Division: M_8-11_8					
Bib#	Name	Final Score	Place			
0	Miller, Knolan Prairie City Monroe PCM	10m, 28.00cm	1st			
0	White, Christopher Chariton Community Schools	7m, 54.00cm	2nd			





Divisio	n: M_12-15_1		
Bib#	Name	Final Score	Place
0	Bakley, Brooks Norwalk Middle School	7m, 7.00cm	1st

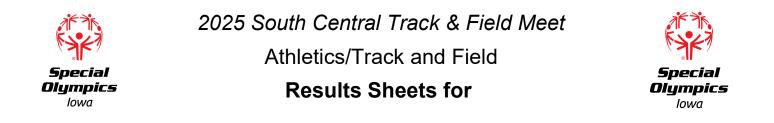


Divisic	n: M_12-15_2		
Bib#	Name	Final Score	Place
0	Smith, Bentlee Carlisle Schools Wildcats	13m, 72.00cm	1st
0	Rewerts, Dominic Winterset Schools	13m, 55.00cm	2nd
0	Barton Jr, Tommy Knoxville CSD Panthers	11m, 72.00cm	3rd

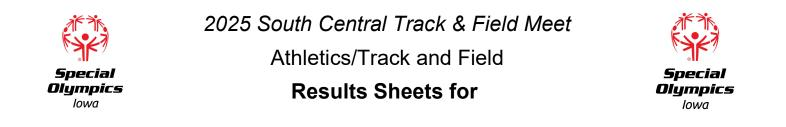




Divisio	n: M_12-15_3		
Bib#	Name	Final Score	Place
0	Knode, Zackariah Carlisle Schools Wildcats	6m, 20.00cm	1st



Divisic	n: M_12-15_4		
Bib#	Name	Final Score	Place
0	Burnsworth, Milan Carlisle Schools Wildcats	12m, 54.00cm	1st
0	Bugge, Damien Carlisle Schools Wildcats	8m, 84.00cm	2nd
0	Smith, Eli Carlisle Schools Wildcats	8m, 69.00cm	3rd
0	Larson, Jonathan Clarke CSD Special Olympics	8m, 52.00cm	4th

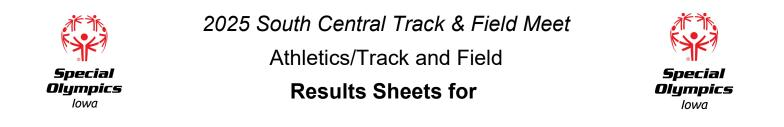


Divisio	Division: M_12-15_5					
Bib#	Name	Final Score	Place			
0	Heap, Lucas Pella CSD	20m, 54.00cm	1st			
0	Fields, Hudson Pella CSD	13m, 35.00cm	2nd			

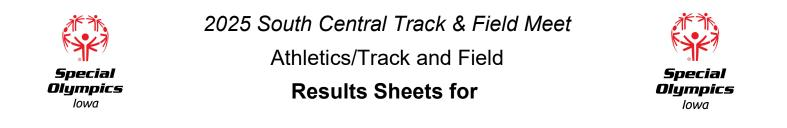




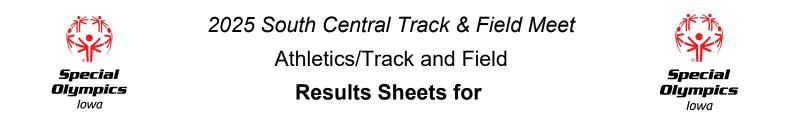
Divisio	n: M_16-21_1		
Bib#	Name	Final Score	Place
0	Bakley, Bronson Norwalk High School	2m, 63.00cm	1st



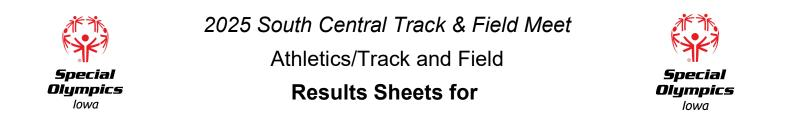
Divisio	Division: M_16-21_2				
Bib#	Name	Final Score	Place		
0	Crile, Alex Knoxville CSD Panthers	14m, 20.00cm	1st		
0	Simmons, James Knoxville CSD Panthers	7m, 75.00cm	2nd		



Divisio	Division: M_16-21_3					
Bib#	Name	Final Score	Place			
0	Schmitz, Mitchell Knoxville CSD Panthers	20m, 15.00cm	1st			
0	Larsen, Adam Norwalk High School	14m, 78.00cm	2nd			



Divisic	on: M_16-21_4		
Bib#	Name	Final Score	Place
0	Messamaker, Mason Norwalk High School	15m, 30.00cm	1st
0	Ward Well, Aden Norwalk High School	13m, 15.00cm	2nd
0	Beckjorden, Breyton Prairie City Monroe PCM	9m, 48.00cm	3rd



Divisio	on: M_16-21_5		
Bib#	Name	Final Score	Place
0	Tomlinson, Carsen Norwalk High School	33m, 30.00cm	1st
0	Helton, Landyn Prairie City Monroe PCM	8m, 80.00cm	2nd
0	Hanson, Sam Norwalk High School	4m, 25.00cm	3rd





Divisio	n: M_22-29_1		
Bib#	Name	Final Score	Place
0	Ripperger, Tegan Marion Co SO	6m, 60.00cm	1st






Divisio	n: M_22-29_2		
Bib#	Name	Final Score	Place
0	Heywood, Benjamin (Ben) Marion Co SO	21m, 0.00cm	1st





Divisio	n: M_22-29_3		
Bib#	Name	Final Score	Place
0	Barker, Shawn Marion Co SO	28m, 30.00cm	1st



Division: M_30-50_1				
Bib#	Name	Final Score	Place	
0	Cross, Cameron Marion Co SO	3m, 30.00cm	1st	
0	Babalola, Adabiyi Corydon Sirf Twisters	3m, 10.00cm	2nd	





Divisio	n: M_30-50_2		
Bib#	Name	Final Score	Place
0	Smith, Spencer Leon Sirf Twisters	7m, 80.00cm	1st





Divisio	n: M_30-50_3		
Bib#	Name	Final Score	Place
0	Wilson, Connor Indianola Wilson	12m, 10.00cm	1st





Divisio	n: M_30-50_4		
Bib#	Name	Final Score	Place
0	Livingston, Owen Fontanelle Cyclones	9m, 50.00cm	1st





Divisio	n: M_51_1		
Bib#	Name	Final Score	Place
0	Hoffman, Francis Leon Sirf Twisters	4m, 70.00cm	1st





Divisio	n: M_51_2		
Bib#	Name	Final Score	Place
0	Baucom, John Afton CARE	6m, 40.00cm	1st





Divisio	n: M_51_3		
Bib#	Name	Final Score	Place
0	Holmes, Raymond Afton CARE	12m, 80.00cm	1st





Divisio	n: M_51_4		
Bib#	Name	Final Score	Place
0	Scott, Danny Afton CARE	14m, 10.00cm	1st



2025 South Central Track & Field Meet

Athletics/Track and Field

Results Sheets for

AT Standing Long Jump



Divisio	n: F_8-11_1		
Bib#	Name	Final Score	Place
0	Mielak, Lily Norwalk Lakewood Elementary	0m, 52.00cm	1st



2025 South Central Track & Field Meet

Athletics/Track and Field

Results Sheets for

AT Standing Long Jump




Divisio	n: F_12-15_1		
Bib#	Name	Final Score	Place
0	Avina, Emma Indianola HS	0m, 16.00cm	1st





Divisio	n: F_12-15_2		
Bib#	Name	Final Score	Place
0	Carter, Emily Indianola MS	0m, 6.00cm	1st



Divisio	Division: F_12-15_3				
Bib#	Name	Final Score	Place		
0	Dawson, Emma Indianola MS	0m, 89.00cm	1st		
0	Courtney, Katie Prairie City Monroe PCM	0m, 85.00cm	2nd		





Division: F_12-15_4				
Bib#	Name	Final Score	Place	
0	O'Brien, Brylie Mount Ayr Schools	1m, 55.00cm	1st	





Division: F_16-21_1				
Bib#	Name	Final Score	Place	
0	Kniep, Tessa Mount Ayr Schools	1m, 26.00cm	1st	





Division: F_22-29_1				
Bib#	Name	Final Score	Place	
0	O'Connor, Tanji Marion Co SO	0m, 41.00cm	1st	





Division: F_22-29_2				
Bib#	Name	Final Score	Place	
0	Christensen, Marissa Anita Golden Eagles	1m, 74.00cm	1st	





Divisio	Division: F_30-50_1				
Bib#	Name	Final Score	Place		
0	Miller, Kristen Afton CARE	0m, 84.00cm	1st		



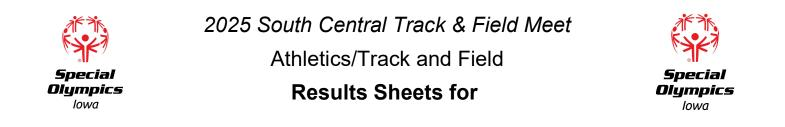


Division: M_8-11_1				
Bib#	Name	Final Score	Place	
0	Fairbairn, Dylan Prairie City Monroe PCM	0m, 54.00cm	1st	






Divisio	n: M_8-11_2		
Bib#	Name	Final Score	Place
0	Davis, Kolby Murray Schools	1m, 34.00cm	1st



	Division: M_12-15_2				
Bib#	Name	Final Score	Place		
0	Burnsworth, Milan Carlisle Schools Wildcats	1m, 74.00cm	1st		
0	Manriques, Hunter Carlisle Schools Wildcats	1m, 49.00cm	2nd		
0	Boyer, Hayden Carlisle Schools Wildcats	1m, 7.00cm	3rd		



Division: M_12-15_3				
Bib#	Name	Final Score	Place	
0	Davis, Waylon Murray Schools	1m, 52.00cm	1st	
0	Bergstrom, Miles Carlisle Schools Wildcats	1m, 52.00cm	1st	
0	Knode, Zackariah Carlisle Schools Wildcats	1m, 28.00cm	2nd	






Division: M_16-21_1				
Bib#	Name	Final Score	Place	
0	Mann, Jordan Clarke CSD Special Olympics	1m, 70.00cm	1st	





Divisio	n: M_16-21_2		
Bib#	Name	Final Score	Place
0	Ward Well, Aden Norwalk High School	1m, 43.00cm	1st



Divisio	n: M_22-29_1		
Bib#	Name	Final Score	Place
0	Gall, Tyler Anita Golden Eagles	1m, 83.00cm	1st
0	Echeverria, Juan Luis Clarke CSD Special Olympics	1m, 74.00cm	2nd





Divisio	n: M_30-50_1		
Bib#	Name	Final Score	Place
0	Reineke, Cody Anita Golden Eagles	1m, 15.00cm	1st





Divisio	n: M_30-50_2		
Bib#	Name	Final Score	Place
0	Blaine, Nathaniel (Nate) Greenfield Blaine	1m, 84.00cm	1st




Athletics/Track and Field

Results Sheets for

AT Tennis Ball Throw



Divisio	Division: F_8-11_1					
Bib#	Name	Final Score	Place			
0	Manchester, Haevynn Norwalk Lakewood Elementary	7m, 60.00cm	1st			
0	Paul, Drew Prairie City Monroe PCM	3m, 80.00cm	2nd			



Division: F_8-11_2					
Bib#	Name	Final Score	Place		
0	Nickelson, Ada Prairie City Monroe PCM	6m, 20.00cm	1st		
0	Rinehart, Veda Prairie City Monroe PCM	5m, 50.00cm	2nd		
0	Graham, Vivienne Prairie City Monroe PCM	5m, 10.00cm	3rd		





Divisio	n: F_8-11_3		
Bib#	Name	Final Score	Place
0	Wanders, Skyleigh Prairie City Monroe PCM	10m, 30.00cm	1st






Divisio	n: F_8-11_4		
Bib#	Name	Final Score	Place
0	Emerson, Brielle Indianola Whittier Elem	4m, 60.00cm	1st



Athletics/Track and Field



Divisio	n: F_8-11_5		
Bib#	Name	Final Score	Place
0	Henderson, Jayde Norwalk Orchard Hills Elementary	1m, 10.00cm	1st

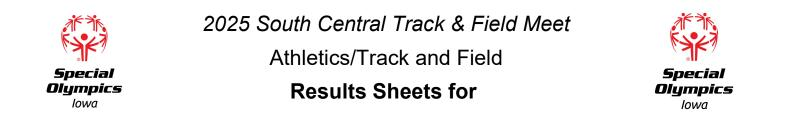


Divisio	on: F_12-15_1		
Bib#	Name	Final Score	Place
0	Kneller, Kendall Norwalk Lakewood Elementary	10m, 0.00cm	1st
0	Waddell, Katelynn Carlisle Schools Wildcats	3m, 20.00cm	2nd
0	Ehler, Alexandria Prairie City Monroe PCM	2m, 40.00cm	3rd

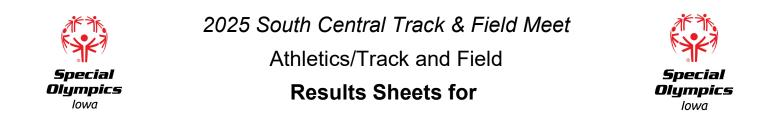




Divisio	n: F_12-15_2		
Bib#	Name	Final Score	Place
0	Kendrick, Ava Knoxville CSD Panthers	7m, 80.00cm	1st



Divisio	Division: F_12-15_3					
Bib#	Name	Final Score	Place			
0	Carter, Emily Indianola MS	5m, 0.00cm	1st			
0	Avina, Emma Indianola HS	5m, 0.00cm	1st			



	Division: F_12-15_4					
Bib#	Name	Final Score	Place			
0	Blakesley, Rosaleigh Indianola HS	11m, 50.00cm	1st			
0	Lane, Addison Knoxville CSD Panthers	10m, 70.00cm	2nd			
0	Lane, Trinity Knoxville CSD Panthers	8m, 40.00cm	3rd			





Divisio	n: F_12-15_5		
Bib#	Name	Final Score	Place
0	Dawson, Emma Indianola MS	11m, 30.00cm	1st





Divisio	n: F_16-21_1		
Bib#	Name	Final Score	Place
0	Barth, Kayla Indianola HS	1m, 0.00cm	1st






Divisio	n: F_16-21_2		
Bib#	Name	Final Score	Place
0	Pettyjohn, Caylee Knoxville CSD Panthers	12m, 10.00cm	1st





Divisio	n: M_8-11_1		
Bib#	Name	Final Score	Place
0	Avalos, Moses Prairie City Monroe PCM	1m, 30.00cm	1st

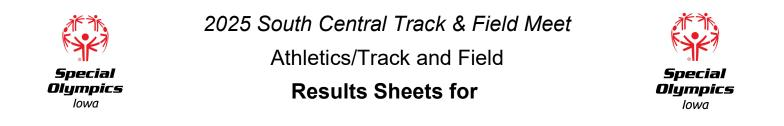


Divisio	Division: M_8-11_2				
Bib#	Name	Final Score	Place		
0	Rassavong, Leo Carlisle Schools Wildcats	4m, 70.00cm	1st		
0	Bennett, Easton Prairie City Monroe PCM	4m, 50.00cm	2nd		





Divisio	n: M_8-11_3		
Bib#	Name	Final Score	Place
0	Hartman, James Knoxville CSD Panthers	8m, 0.00cm	1st



Division: M_8-11_4				
Bib#	Name	Final Score	Place	
0	Moo, Jayson Prairie City Monroe PCM	9m, 80.00cm	1st	
0	Forst, Asher Knoxville CSD Panthers	1m, 40.00cm	2nd	





Divisio	n: M_8-11_5		
Bib#	Name	Final Score	Place
0	Marshall, Conner Knoxville CSD Panthers	10m, 40.00cm	1st





Divisio	n: M_8-11_6		
Bib#	Name	Final Score	Place
0	Vandusseldorp, Preston Knoxville CSD Panthers	2m, 20.00cm	1st



Athletics/Track and Field



Divisio	n: M_8-11_7		
Bib#	Name	Final Score	Place
0	Rusher, Seeley Norwalk Orchard Hills Elementary	0m, 40.00cm	1st



Athletics/Track and Field



Divisio	n: M_8-11_8		
Bib#	Name	Final Score	Place
0	Criger, Max Norwalk Orchard Hills Elementary	5m, 50.00cm	1st



Athletics/Track and Field



Divisio	n: M_8-11_9		
Bib#	Name	Final Score	Place
0	O'Leary-Aerts, Conor Norwalk Orchard Hills Elementary	2m, 20.00cm	1st





Divisio	n: M_12-15_1		
Bib#	Name	Final Score	Place
0	Hensley, Jantz Carlisle Schools Wildcats	4m, 60.00cm	1st





Divisio	Division: M_12-15_2				
Bib#	Name	Final Score	Place		
0	Cooper, Wyatt Prairie City Monroe PCM	4m, 0.00cm	1st		





Divisio	n: M_12-15_3		
Bib#	Name	Final Score	Place
0	Marvin, Brody Indianola MS	4m, 30.00cm	1st



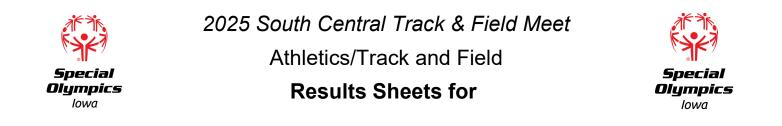


Divisio	Division: M_12-15_4				
Bib#	Name	Final Score	Place		
0	McCollough, Connor Indianola MS	6m, 40.00cm	1st		






Divisio	n: M_16-21_1		
Bib#	Name	Final Score	Place
0	Krotz, Dylan Indianola HS	3m, 50.00cm	1st



Divisio	Division: M_16-21_2				
Bib#	Name	Final Score	Place		
0	Schnitker, Thatcher Norwalk High School	0m, 70.00cm	1st		
0	Marquis, Boden (Bo) Norwalk High School	0m, 10.00cm	2nd		



Divisio	Division: M_16-21_3					
Bib#	Name	Final Score	Place			
0	McCreery, Timothy Knoxville CSD Panthers	6m, 80.00cm	1st			
0	Hamer, Carrick Prairie City Monroe PCM	6m, 60.00cm	2nd			





Divisio	Division: M_16-21_4				
Bib#	Name	Final Score	Place		
0	Leavitt, Charles (Charlie) J Marion Co SO	5m, 90.00cm	1st		





Divisio	n: M_16-21_5		
Bib#	Name	Final Score	Place
0	Myers, Cooper Norwalk High School	5m, 80.00cm	1st





Divisio	Division: M_16-21_6				
Bib#	Name	Final Score	Place		
0	Thompson, Brayedin Indianola HS	4m, 70.00cm	1st		





Divisio	n: M_16-21_7		
Bib#	Name	Final Score	Place
0	Heston, Connor Knoxville CSD Panthers	3m, 30.00cm	1st





Divisio	n: M_22-29_1		
Bib#	Name	Final Score	Place
0	Boss, Nickolas Anita Golden Eagles	6m, 20.00cm	1st



Athletics/Track and Field

Results Sheets for

ATWC 100M Manual Race



Divisio	n: M_8-11_1		
Bib#	Name	Final Score	Place
0	Forst, Asher Knoxville CSD Panthers	1 min, 43.56 sec	1st



Athletics/Track and Field

Results Sheets for

ATWC 100M Manual Race



Divisio	n:		
Bib#	Name	Final Score	Place
0	Forst, Asher Knoxville CSD Panthers		1st



Athletics/Track and Field

Results Sheets for

ATWC 100M Motorized



Divisio	n: M_16-21_1		
Bib#	Name	Final Score	Place
0	Heston, Connor Knoxville CSD Panthers	0 min, 39.20 sec	1st



Athletics/Track and Field

Results Sheets for

ATWC 100M Motorized



Divisio	on:		
Bib#	Name	Final Score	Place
0	Heston, Connor Knoxville CSD Panthers		1st



Athletics/Track and Field

Results Sheets for





Divisio	n: M_16-21_1		
Bib#	Name	Final Score	Place
0	Leavitt, Charles (Charlie) J Marion Co SO	0 min, 17.28 sec	1st



Athletics/Track and Field

Results Sheets for





Divisio	n:		
Bib#	Name	Final Score	Place
0	Leavitt, Charles (Charlie) J Marion Co SO		1st



Athletics/Track and Field

Results Sheets for

AT 4X100M Walk Relay Unified



Division: F1		
Name	Final Score	Place
Lakewood Warrior 3 (Walk)	2 min, 42.28 sec	1st



Athletics/Track and Field

Results Sheets for





Division: M1		
Name	Final Score	Place
Norwalk White	2 min, 55.59 sec	1st



Athletics/Track and Field

Results Sheets for

AT 4X100M Run Relay



Division: F_16-21_1		
Name	Final Score	Place
Big Cats 3	1 min, 42.28 sec	1st



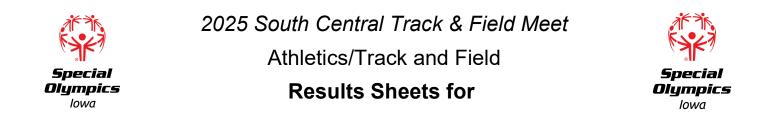
Athletics/Track and Field

Results Sheets for

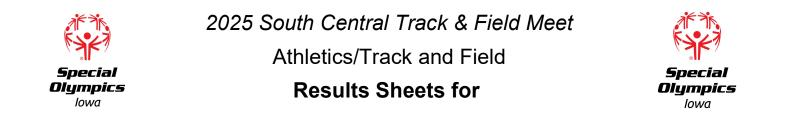




Division: M1		
Name	Final Score	Place
Lakewood Warrior 1	1 min, 28.03 sec	1st
Lakewood Warrior 2	1 min, 41.50 sec	2nd



		Heat 001
Division: M2		
Name	Final Score	Place
Big Cats 1	1 min, 42.28 sec	1st
Big Cats 2	2 min, 0.59 sec	2nd



Division: M3		
Name	Final Score	Place
Norwalk Gold	1 min, 4.19 sec	1st



2025 South Central Track & Field Meet Athletics/Track and Field

Results Sheets for



 Heat 002

 Division:
 M4

 Name
 Final Score
 Place

 Norwalk Black
 1 min, 16.87 sec
 1 st

 Norwalk Purple
 1 min, 21.10 sec
 2nd



2025 South Central Track & Field Meet Athletics/Track and Field

Results Sheets for



Division: M5		
Name	Final Score	Place
Marion County SO	1 min, 6.18 sec	1st