

Athletics/Track and Field

Results Sheets for

AT 100M Dash



Divisio	n: F1		
Bib#	Name	Final Score	Place
6163	Shelton, Gracie Cedar Rapids Parks & Rec	0 min, 16.00 sec	1st

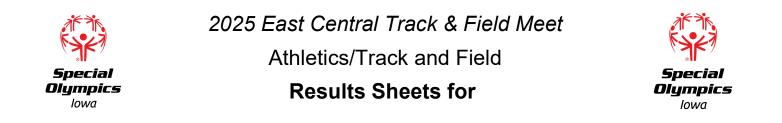


Athletics/Track and Field **Results Sheets for**

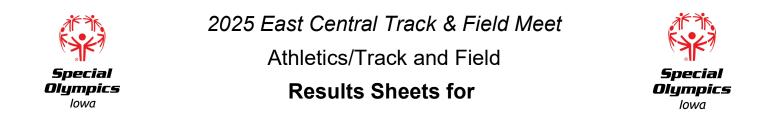


AT 100M Dash

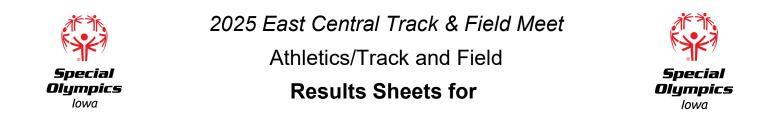
Divisio	n: F2		
Bib#	Name	Final Score	Place
6316	Neuenschwanter, Claire Vinton Shellsburg United	0 min, 20.33 sec	1st



Divisio	Division: F3					
Bib#	Name	Final Score	Place			
6136	Hunter, Abigail Cedar Rapids Parks & Rec	0 min, 15.63 sec	1st			
6180	Westphal, Kamryn Cedar Rapids Parks & Rec	0 min, 20.22 sec	2nd			



Divisio	Division: F4					
Bib#	Name	Final Score	Place			
6103	Adams, Courtney Cedar Rapids Parks & Rec	0 min, 16.88 sec	1st			
6297	Anderson, Katelynn Marie Vinton Shellsburg United	0 min, 17.07 sec	2nd			



Divisio	Division: F6					
Bib#	Name	Final Score	Place			
6166	Stastny, Abbi Cedar Rapids Parks & Rec	0 min, 17.83 sec	1st			
6325	Andrew, Sydney Washington	0 min, 17.95 sec	2nd			



Athletics/Track and Field



Divisio	n: F7		
Bib#	Name	Final Score	Place
6124	Guerrero, Raquel Cedar Rapids Parks & Rec	0 min, 29.00 sec	1st



Athletics/Track and Field



Divisio	n: F8		
Bib#	Name	Final Score	Place
6142	Krahmer, Mercedes Cedar Rapids Parks & Rec	0 min, 33.47 sec	1st



Athletics/Track and Field



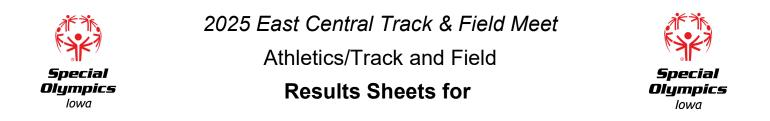
Divisio	n: M1		
Bib#	Name	Final Score	Place
6151	Perez, Hunter Cedar Rapids Parks & Rec	0 min, 25.60 sec	1st



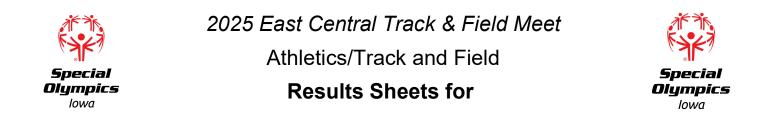
Athletics/Track and Field



Divisior	ו: M2		
Bib#	Name	Final Score	Place
6320	Wheeler, Dallas Vinton Shellsburg United	0 min, 24.88 sec	1st



Divisio	n: M4		
Bib#	Name	Final Score	Place
6252	Laue, Hunter Marion Linn Mar	0 min, 12.58 sec	1st
6318	Shafer, Owen Robert Vinton Shellsburg United	0 min, 17.41 sec	2nd
6262	Pulju, Bradley Marion Linn Mar	0 min, 17.56 sec	3rd
6242	Bradley, Kaden Marion Linn Mar	0 min, 19.03 sec	4th



Divisio	Division: M5				
Bib#	Name	Final Score	Place		
6192	Corrin, Jacob Cedar Rapids Prairie HS	0 min, 12.07 sec	1st		
6139	Klein, Jack Cedar Rapids Parks & Rec	0 min, 12.77 sec	2nd		
6286	Griebat, Holden Dwain Tipton HS Tigers	0 min, 19.56 sec	3rd		



Athletics/Track and Field



Divisio	on: M6		
Bib#	Name	Final Score	Place
6087	Bednar, John Cedar Rapids John F Kennedy HS	0 min, 13.53 sec	1st
6213	Weber, Braden Cedar Rapids Prairie HS	0 min, 13.83 sec	2nd
6073	Drew, Riley Cedar Rapids Jefferson HS	0 min, 14.28 sec	3rd
6158	Scheckel, Myles Cedar Rapids Parks & Rec	0 min, 15.81 sec	4th
6122	Goodrow, Jack Cedar Rapids Parks & Rec	0 min, 19.31 sec	5th



Athletics/Track and Field



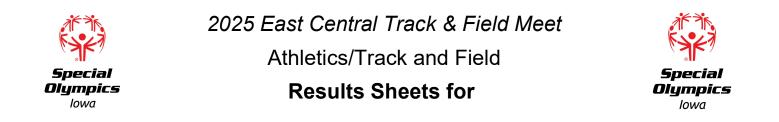
Division: M7				
Bib#	Name	Final Score	Place	
6100	Vander Horn, Jacob Cedar Rapids John F Kennedy HS	0 min, 14.72 sec	1st	
6080	Moses, Logan Cedar Rapids Jefferson HS	0 min, 15.01 sec	2nd	
6088	Bennett, Bryan Cedar Rapids John F Kennedy HS	0 min, 16.91 sec	3rd	
6206	Molyneux, Hunter Cedar Rapids Prairie HS	0 min, 22.06 sec	4th	



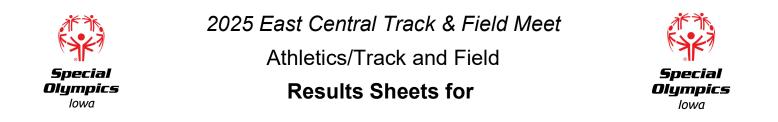
Athletics/Track and Field



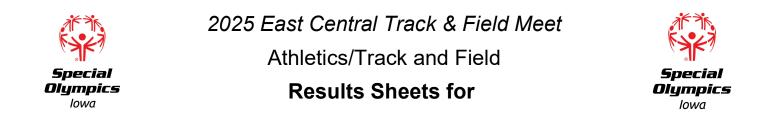
Divisio	Division: M8				
Bib#	Name	Final Score	Place		
6258	Myers, Brennan Marion Linn Mar	0 min, 12.13 sec	1st		
6099	Trinidad Jones, Lupus Cedar Rapids John F Kennedy HS	0 min, 19.03 sec	2nd		
6359	McGaffey, Anthony Wellman Mid Prairie Golden Hawks	0 min, 19.18 sec	3rd		
6082	Phillips, Zajaun Cedar Rapids Jefferson HS	0 min, 19.62 sec	4th		



Division: M10					
Bib#	Name	Final Score	Place		
6343	Martin, Dominic Washington	0 min, 14.18 sec	1st		
6114	Collins, Anthony Cedar Rapids Parks & Rec	0 min, 15.53 sec	2nd		



Division: M11				
Bib#	Name	Final Score	Place	
6310	Kramer, Zachary Vinton Shellsburg United	0 min, 16.57 sec	1st	
6322	Young, Cody Vinton Shellsburg United	0 min, 17.38 sec	2nd	
6176	Todd, Adam Cedar Rapids Parks & Rec	0 min, 23.37 sec	3rd	




Divisic Bib#	Division: M12 Bib# Name Final Score Place				
6335	Gary, Maximus Washington	0 min, 21.00 sec	Place 1st		
6340	Holtmeyer, Matthew Washington	0 min, 24.53 sec	2nd		
6169	Steinke, Aaron Cedar Rapids Parks & Rec	0 min, 36.62 sec	3rd		



Athletics/Track and Field



Divisior	n: M13		
Bib#	Name	Final Score	Place
6140	Knudson, Peter Cedar Rapids Parks & Rec	0 min, 13.58 sec	1st



Division: M14				
Bib#	Name	Final Score	Place	
6284	Wright, Tony Therapeutic Adventures	0 min, 12.46 sec	1st	
6135	Hotka, Derek Cedar Rapids Parks & Rec	0 min, 15.69 sec	2nd	
6105	Ahrendsen, Kevin Cedar Rapids Parks & Rec	0 min, 18.08 sec	3rd	



Athletics/Track and Field



Divisio	Division: M15				
Bib#	Name	Final Score	Place		
6121	Francois, Tyler Cedar Rapids Parks & Rec	0 min, 16.13 sec	1st		
6120	Fourage, Brandon Cedar Rapids Parks & Rec	0 min, 20.50 sec	2nd		
6344	Morrow, Zane Washington	0 min, 26.96 sec	3rd		
6116	Donahue, Parker Cedar Rapids Parks & Rec	0 min, 29.27 sec	4th		



Athletics/Track and Field



Divisior	n: M16		
Bib#	Name	Final Score	Place
6182	White, Elbert (Elbie) Cedar Rapids Parks & Rec	0 min, 16.22 sec	1st



Athletics/Track and Field Results Sheets for





Divisio	Division: F1				
Bib#	Name	Final Score	Place		
6357	Hochstedler, Lois Wellman Mid Prairie Golden Hawks	0 min, 56.89 sec	1st		



Athletics/Track and Field Results Sheets for AT 100M Walk



Divisio	n: F2		
Bib#	Name	Final Score	Place
6298	Beyer-Lamfers, Morgan Vinton Shellsburg United	0 min, 54.45 sec	1st



Athletics/Track and Field



Divisio	Division: F3				
Bib#	Name	Final Score	Place		
6174	Terrill, Erin Cedar Rapids Parks & Rec	0 min, 37.07 sec	1st		



Athletics/Track and Field



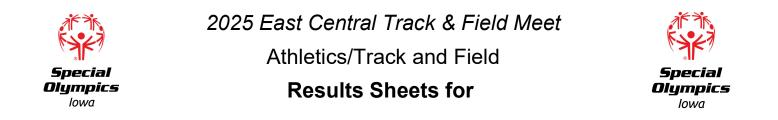
Divisio	n: F4		
Bib#	Name	Final Score	Place
6184	Zankowski, Ashley Cedar Rapids Parks & Rec	0 min, 42.31 sec	1st



Athletics/Track and Field



Divisio	n: F5		
Bib#	Name	Final Score	Place
6112	Buresh, Ashley Cedar Rapids Parks & Rec	0 min, 43.02 sec	1st



Divisio	n: F6		
Bib#	Name	Final Score	Place
6276	Nussle, Sarah Therapeutic Adventures	0 min, 44.65 sec	1st
6271	Burns, Amber Therapeutic Adventures	0 min, 50.26 sec	2nd
6289	Burgess, Beth Vinton Cedar Valley Ranch	0 min, 59.19 sec	3rd



Athletics/Track and Field



Divisio	n: F7		
Bib#	Name	Final Score	Place
6279	Schmitz, Lorie Therapeutic Adventures	0 min, 46.76 sec	1st



Athletics/Track and Field



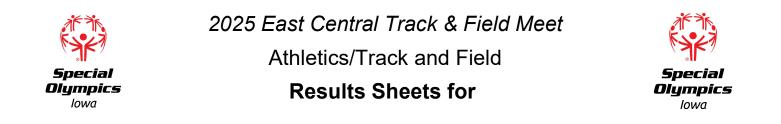
Divisio	n: M1		
Bib#	Name	Final Score	Place
6356	Hesseltine, Dalton Wellman Mid Prairie Golden Hawks	1 min, 2.33 sec	1st



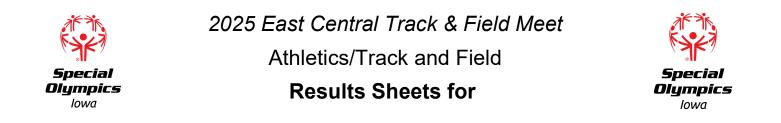
Athletics/Track and Field



Divisio	n: M2		
Bib#	Name	Final Score	Place
6137	Jensen, Brian Cedar Rapids Parks & Rec	1 min, 8.63 sec	1st



Division: M3				
Bib#	Name	Final Score	Place	
6346	Potratz, Joshua Washington	0 min, 42.68 sec	1st	
6104	Ahrendsen, Doug Cedar Rapids Parks & Rec	1 min, 4.65 sec	2nd	



Division: M4				
Bib#	Name	Final Score	Place	
6069	Hughes, Robert Leroy Anamosa Jones Co	0 min, 34.65 sec	1st	
6351	Smith, Doug Washington	0 min, 45.96 sec	2nd	



Athletics/Track and Field



Divisio	n: M5		
Bib#	Name	Final Score	Place
6295	Wagner, David Vinton Cedar Valley Ranch	0 min, 41.43 sec	1st



Athletics/Track and Field

Special Olympics Iowa

Results Sheets for

AT 1500M Run

Divisio	on: M1		
Bib#	Name	Final Score	Place
6256	Mattson, James Marion Linn Mar	6 min, 16.28 sec	1st
6260	Pederson, Micah Marion Linn Mar	6 min, 34.57 sec	2nd
6153	Rannals, Wyatt	0 min, 53.82 sec	1st



Athletics/Track and Field



Results Sheets for

AT 200M Dash

Divisio	n: M2		
Bib#	Name	Final Score	Place
6235	Meyers, Brenden Cedar Rapids Washington HS	0 min, 42.12 sec	1st



Athletics/Track and Field




Divisior	n: M3		
Bib#	Name	Final Score	Place
6306	Heims, Derrick Vinton Shellsburg United	0 min, 38.01 sec	1st



Athletics/Track and Field



Division: M4				
Bib#	Name	Final Score	Place	
6302	Farmer, Jesse Vinton Shellsburg United	0 min, 33.72 sec	1st	



Division: M5				
Bib#	Name	Final Score	Place	
6192	Corrin, Jacob Cedar Rapids Prairie HS	0 min, 31.96 sec	1st	
6213	Weber, Braden Cedar Rapids Prairie HS	0 min, 33.19 sec	2nd	
6254	Lovetinsky, Owen Marion Linn Mar	0 min, 44.75 sec	3rd	



Athletics/Track and Field



Divisio	n: M6		
Bib#	Name	Final Score	Place
6314	Moore, Casey Vinton Shellsburg United	0 min, 34.87 sec	1st



Athletics/Track and Field



Divisio	n: M7		
Bib#	Name	Final Score	Place
6135	Hotka, Derek Cedar Rapids Parks & Rec	0 min, 38.38 sec	1st



Athletics/Track and Field

Results Sheets for

AT 25M Push Me Please



Divisio	n: F1		
Bib#	Name	Final Score	Place
6222	Henderson, Rosslyn Cedar Rapids Prairie Point MS	0 min, 18.84 sec	1st



Athletics/Track and Field

Results Sheets for

AT 25M Push Me Please



Divisio	n: F2		
Bib#	Name	Final Score	Place
6331	Davis, Shaila Washington	0 min, 12.70 sec	1st



Athletics/Track and Field



Divisio	Division: F3				
Bib#	Name	Final Score	Place		
6339	Holmes, Bev Washington	0 min, 17.87 sec	1st		



Athletics/Track and Field



Divisio	n: M2		
Bib#	Name	Final Score	Place
6188	Barnum, Koan Cedar Rapids Prairie HS	0 min, 7.52 sec	1st



Athletics/Track and Field



Divisio	Division: M3				
Bib#	Name	Final Score	Place		
6362	Sparks, Landon Wellman Mid Prairie Golden Hawks	0 min, 11.54 sec	1st		



Athletics/Track and Field

Results Sheets for

AT 25M Walk With Me



Division: F1				
Bib#	Name	Final Score	Place	
6278	Roff, Hunter Therapeutic Adventures	0 min, 31.57 sec	1st	



Athletics/Track and Field

Results Sheets for

AT 25M Walk With Me



Division: M1				
Bib#	Name	Final Score	Place	
6089	Bestick, Cameron Cedar Rapids John F Kennedy HS	2 min, 29.41 sec	1st	



Athletics/Track and Field



Divisio	n: M2		
Bib#	Name	Final Score	Place
6246	Gardner, Devon Marion Linn Mar	0 min, 26.81 sec	1st



Athletics/Track and Field



Divisio	n: M4		
Bib#	Name	Final Score	Place
6273	Kitchens, Kaden Therapeutic Adventures	0 min, 16.57 sec	1st



Athletics/Track and Field



Divisio	n: M5		
Bib#	Name	Final Score	Place
6360	Miller, Johnathon Wellman Mid Prairie Golden Hawks	0 min, 15.62 sec	1st



Athletics/Track and Field



Division: M6				
Bib#	Name	Final Score	Place	
6098	Titman, Noah Thomas Cedar Rapids John F Kennedy HS	3 min, 38.68 sec	1st	



Athletics/Track and Field

Results Sheets for

AT 25M Walk



Divisio	n: F1		
Bib#	Name	Final Score	Place
6231	Wasek, Piper Cedar Rapids Prairie Point MS	1 min, 3.75 sec	1st



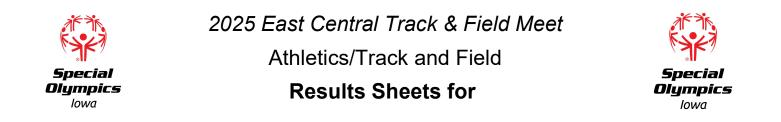
Athletics/Track and Field

Results Sheets for

AT 25M Walk



Divisio	n: F3		
Bib#	Name	Final Score	Place
6334	Gadbaw, Amanda (Mandy) Washington	0 min, 16.93 sec	1st
6347	Ramsey, Erin Washington	0 min, 17.33 sec	2nd




Division: F6				
Bib#	Name	Final Score	Place	
6348	Rugg, Sara Washington	0 min, 26.65 sec	1st	
6128	Hart, Beth Cedar Rapids Parks & Rec	0 min, 28.96 sec	2nd	



Athletics/Track and Field



Divisio	n: F8		
Bib#	Name	Final Score	Place
6145	McCrea, Rebecca (Becky) Cedar Rapids Parks & Rec	0 min, 31.03 sec	1st



Divisic	on: M2		
Bib#	Name	Final Score	Place
6125	Hagen, Brian Cedar Rapids Parks & Rec	0 min, 9.40 sec	1st
6349	Sanders, Jeffrey (Jeff) Washington	0 min, 13.45 sec	2nd



Athletics/Track and Field



Divisior	n: M3		
Bib#	Name	Final Score	Place
6141	Kotowske, Brian Cedar Rapids Parks & Rec	0 min, 53.57 sec	1st



Athletics/Track and Field



Divisio	ו: M4		
Bib#	Name	Final Score	Place
6332	Egli, Ryan Washington	0 min, 56.00 sec	1st



Athletics/Track and Field



Divisior	n: M5		
Bib#	Name	Final Score	Place
6106	Baldwin, Kevin Cedar Rapids Parks & Rec	0 min, 16.52 sec	1st



Athletics/Track and Field



Divisior	n: M6		
Bib#	Name	Final Score	Place
6292	Heidemann, Don Vinton Cedar Valley Ranch	0 min, 16.21 sec	1st



Athletics/Track and Field



Divisio	Division: M7				
Bib#	Name	Final Score	Place		
6323	Anderson, Phillip Washington	0 min, 31.87 sec	1st		



Athletics/Track and Field



Division: M8				
Bib#	Name	Final Score	Place	
6329	Cheney, Taylor Washington	0 min, 17.77 sec	1st	



Athletics/Track and Field

Results Sheets for

AT 2K Race Walk



Divisio	n: F1		
Bib#	Name	Final Score	Place
6281	Sir, Amanda Therapeutic Adventures	23 min, 38.35 sec	1st



Athletics/Track and Field





Division: M1				
Bib#	Name	Final Score	Place	
6361	Sieren, Mason Wellman Mid Prairie Golden Hawks	21 min, 55.13 sec	1st	



Athletics/Track and Field



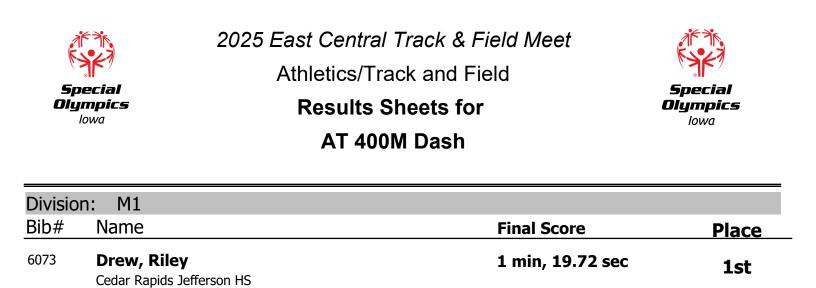
Divisio	n: M2		
Bib#	Name	Final Score	Place
6167	Steele, Jacob Cedar Rapids Parks & Rec	18 min, 7.97 sec	1st



Athletics/Track and Field



Divisio	n: M3		
Bib#	Name	Final Score	Place
6138	Johnson, Trevor Cedar Rapids Parks & Rec	22 min, 1.93 sec	1st



1 min, 26.09 sec

1 min, 29.63 sec

2nd

3rd

Bruner, Chet

Walz, Ethan

Cedar Rapids Prairie HS

Cedar Rapids John F Kennedy HS

6189

6101



Athletics/Track and Field



Divisior	n: M2		
Bib#	Name	Final Score	Place
6208	Norby (Gibbs), Noah Cedar Rapids Prairie HS	1 min, 53.83 sec	1st



Athletics/Track and Field



Divisior	n: M3		
Bib#	Name	Final Score	Place
6162	Shaw, Justin Cedar Rapids Parks & Rec	1 min, 48.76 sec	1st



Athletics/Track and Field



Divisio	Division: M4				
Bib#	Name	Final Score	Place		
6108	Blankenship, Jonathan Cedar Rapids Parks & Rec	2 min, 20.81 sec	1st		



Athletics/Track and Field

Results Sheets for

AT 400M Race Walk



Division: F1				
Bib#	Name	Final Score	Place	
6290	Cummings, Mary Vinton Cedar Valley Ranch	3 min, 55.46 sec	1st	



Athletics/Track and Field

Results Sheets for

AT 400M Race Walk



Divisio	n: F2		
Bib#	Name	Final Score	Place
6294	Kriegler, Dezi Vinton Cedar Valley Ranch	4 min, 22.02 sec	1st



Athletics/Track and Field



Division: M1				
Bib#	Name	Final Score	Place	
6358	Jeffries, Tate Wellman Mid Prairie Golden Hawks	3 min, 3.07 sec	1st	



Athletics/Track and Field



Divisio	n: M3		
Bib#	Name	Final Score	Place
6171	Streff, Jason (JR) Cedar Rapids Parks & Rec	3 min, 49.07 sec	1st



Athletics/Track and Field



Divisior	n: M5		
Bib#	Name	Final Score	Place
6291	Haley, Doug Vinton Cedar Valley Ranch	3 min, 42.76 sec	1st



Athletics/Track and Field

Results Sheets for

AT 50M Dash



Divisio	n: F01		
Bib#	Name	Final Score	Place
6110	Brindley, Gabbie Cedar Rapids Parks & Rec	0 min, 9.12 sec	1st



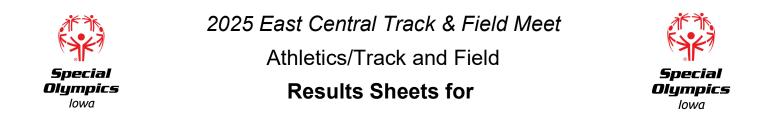
Athletics/Track and Field

Results Sheets for

AT 50M Dash



Divisio	n: F02		
Bib#	Name	Final Score	Place
6259	Nirmal Raj, Mahathi Marion Linn Mar	0 min, 13.33 sec	1st



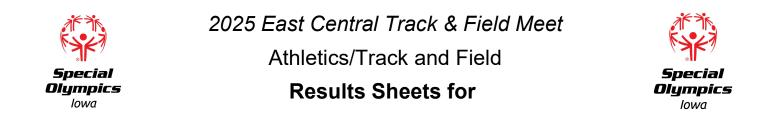
Divisio	Division: F03				
Bib#	Name	Final Score	Place		
6263	Schumann, Addy Marion Linn Mar	0 min, 14.65 sec	1st		
6118	Edwards, Blakely Cedar Rapids Parks & Rec	0 min, 15.34 sec	2nd		
6317	Rammelsberg, Ellie Vinton Shellsburg United	0 min, 16.21 sec	3rd		



Athletics/Track and Field



Divisio	Division: F04				
Bib#	Name	Final Score	Place		
6227	Rannals, Lillian Cedar Rapids Prairie Point MS	0 min, 11.62 sec	1st		



Divisio	Division: F05				
Bib#	Name	Final Score	Place		
6257	Merrick, Emeri Marion Linn Mar	0 min, 11.39 sec	1st		
6078	Irishura, Janine Cedar Rapids Jefferson HS	0 min, 11.82 sec	2nd		
6244	Finch, Ally Marion Linn Mar	0 min, 12.70 sec	3rd		



Athletics/Track and Field



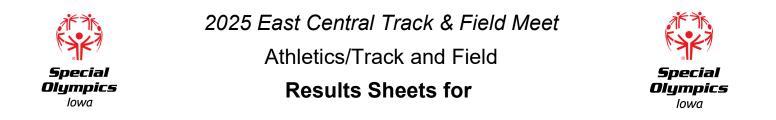
Divisio	n: F06		
Bib#	Name	Final Score	Place
6136	Hunter, Abigail Cedar Rapids Parks & Rec	0 min, 8.87 sec	1st



Athletics/Track and Field



Divisic	n: F07		
Bib#	Name	Final Score	Place
6309	Kramer, Emma Vinton Shellsburg United	0 min, 10.93 sec	1st
6198	Kallas, Gabrielle Cedar Rapids Prairie HS	0 min, 11.12 sec	2nd
6234	Goodall, Carolynne Cedar Rapids Washington HS	0 min, 40.07 sec	3rd
6215	Winterberg, Miko Cedar Rapids Prairie HS	0 min, 9.51 sec	Part



Divisio	Division: F08				
Bib#	Name	Final Score	Place		
6103	Adams, Courtney Cedar Rapids Parks & Rec	0 min, 9.41 sec	1st		
6093	McGuire, Julia Cedar Rapids John F Kennedy HS	0 min, 11.65 sec	2nd		
6095	Presley, Ashlyn Cedar Rapids John F Kennedy HS	0 min, 13.65 sec	4th		



Athletics/Track and Field



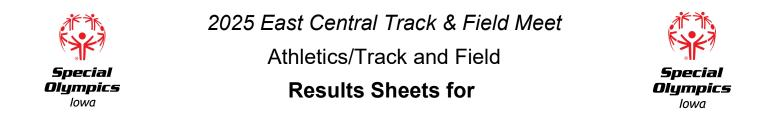
Divisio	on: F09		
Bib#	Name	Final Score	Place
6079	Mallory, Jasmine Cedar Rapids Jefferson HS	0 min, 10.45 sec	1st
6071	Barroso, Aracely Cedar Rapids Jefferson HS	0 min, 12.69 sec	2nd
6083	Roberts, Aireanna Cedar Rapids Jefferson HS	0 min, 13.72 sec	3rd
6077	Hudson Evans, Julia Cedar Rapids Jefferson HS	0 min, 15.71 sec	4th



Athletics/Track and Field



Divisio	Division: F10				
Bib#	Name	Final Score	Place		
6312	Kurth, Shelby Vinton Shellsburg United	0 min, 21.27 sec	1st		



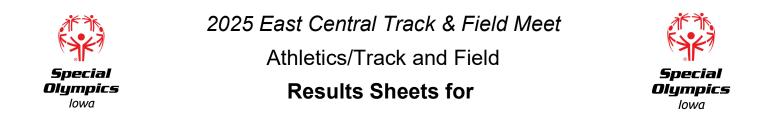
Divisio	Division: F12				
Bib#	Name	Final Score	Place		
6178	Wesbrook, Kamrie Cedar Rapids Parks & Rec	0 min, 10.28 sec	1st		
6133	Hess, Jessie Cedar Rapids Parks & Rec	0 min, 12.12 sec	2nd		



Athletics/Track and Field



Divisio	n: F13		
Bib#	Name	Final Score	Place
6170	Steinke, Lexi Cedar Rapids Parks & Rec	0 min, 16.06 sec	1st




Division: F14				
Bib#	Name	Final Score	Place	
6149	Nissen, Melinda Cedar Rapids Parks & Rec	0 min, 11.58 sec	1st	
6304	Greaser, Christy Vinton Shellsburg United	0 min, 12.46 sec	2nd	
6327	Butler, Megan Washington	0 min, 12.56 sec	3rd	



Athletics/Track and Field



Divisio	Division: M01				
Bib#	Name	Final Score	Place		
6303	Gordon, Andeen (Aj) Vinton Shellsburg United	0 min, 10.89 sec	1st		




Division: M02				
Bib#	Name	Final Score	Place	
6255	Mally-Nawaz, Zay Marion Linn Mar	0 min, 12.12 sec	1st	
6268	Unemin, Yohan Marion Linn Mar	0 min, 13.22 sec	2nd	
6251	Houke, Castel Marion Linn Mar	0 min, 14.02 sec	3rd	



Athletics/Track and Field



Divisio	n: M04		
Bib#	Name	Final Score	Place
6269	Wilks, Spencer Marion Linn Mar	0 min, 18.19 sec	1st



Division: M05				
Bib#	Name	Final Score	Place	
6194	Dewater, Anakin Cedar Rapids Prairie HS	0 min, 9.31 sec	1st	
6223	Hyppolite, Wenderson Cedar Rapids Prairie Point MS	0 min, 10.35 sec	2nd	



Athletics/Track and Field



Divisic	Division: M06				
Bib#	Name	Final Score	Place		
6085	Upton, Klayton Cedar Rapids Jefferson HS	0 min, 8.83 sec	1st		
6219	Dowd, Tyler Cedar Rapids Prairie Point MS	0 min, 10.19 sec	2nd		
6228	Rienle, Aiden Cedar Rapids Prairie Point MS	0 min, 10.89 sec	3rd		
6233	Wutzke, Landon Cedar Rapids Prairie Point MS	0 min, 11.93 sec	4th		



Athletics/Track and Field



Divisior	n: M07		
Bib#	Name	Final Score	Place
6239	Bean, Mars Marion Linn Mar	8 min, 52.00 sec	1st



Athletics/Track and Field




Divisio	Division: M08				
Bib#	Name	Final Score	Place		
6238	Basu Roy Choudhury, Riyyansh Marion Linn Mar	0 min, 45.00 sec	DQ-AST		



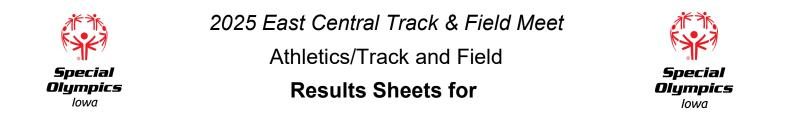
Athletics/Track and Field



Divisio	n: M10		
Bib#	Name	Final Score	Place
6243	Dryer, Hunter Marion Linn Mar	0 min, 30.27 sec	1st



Division: M11					
Bib#	Name	Final Score	Place		
6139	Klein, Jack Cedar Rapids Parks & Rec	0 min, 7.82 sec	1st		
6210	Reynolds, Dakota Cedar Rapids Prairie HS	0 min, 12.27 sec	2nd		




Division: M12				
Bib#	Name	Final Score	Place	
6102	Witter, Caden Cedar Rapids John F Kennedy HS	0 min, 10.01 sec	1st	
6342	Kasper, Riley Washington	0 min, 10.58 sec	2nd	



Athletics/Track and Field



Divisio	n: M13		
Bib#	Name	Final Score	Place
6258	Myers, Brennan Marion Linn Mar	0 min, 7.32 sec	1st
6299	Bruce, Brady Vinton Shellsburg United	0 min, 9.31 sec	2nd
6075	Fleetwood, De'marion Cedar Rapids Jefferson HS	0 min, 9.53 sec	3rd
6076	Fleetwood-Flores, Noe Cedar Rapids Jefferson HS	0 min, 10.14 sec	4th
6315	Mosher, Austin Vinton Shellsburg United	0 min, 10.33 sec	5th
6097	Tipton, Andrew Cedar Rapids John F Kennedy HS	0 min, 10.98 sec	6th
6236	Murray, Jonathan (Jon) Cedar Rapids Washington HS	0 min, 12.37 sec	7th
6311	Kruse, Jonathan Vinton Shellsburg United	0 min, 13.38 sec	8th



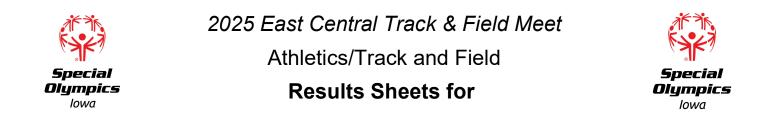
Divisic	n: M14		
Bib#	Name	Final Score	Place
6285	Avey, Nathan Tipton HS Tigers	0 min, 10.27 sec	1st
6074	Faulkner, Austin Cedar Rapids Jefferson HS	0 min, 10.66 sec	2nd
6200	Krug, Karsten Cedar Rapids Prairie HS	0 min, 13.22 sec	3rd




Athletics/Track and Field




Divisio	n: M15		
Bib#	Name	Final Score	Place
6092	Lutz, Joseph Cedar Rapids John F Kennedy HS	0 min, 14.52 sec	1st



Divisio	on: M16		
Bib#	Name	Final Score	Place
6272	Davis, Austin Therapeutic Adventures	0 min, 8.03 sec	1st
6280	Sexton Jr, Bryan Therapeutic Adventures	0 min, 8.22 sec	2nd



	Division: M17				
Bib#	Name	Final Score	Place		
6336	Gevock, Adam Washington	0 min, 10.25 sec	1st		
6132	Henry, Brendyn Cedar Rapids Parks & Rec	0 min, 11.53 sec	2nd		
6144	McCoy, Tyler Cedar Rapids Parks & Rec		DNF		



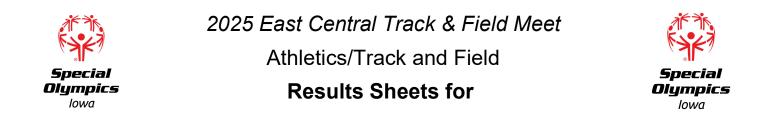
Division: M18				
Bib#	Name	Final Score	Place	
6283	Wood, Zac Therapeutic Adventures	0 min, 13.46 sec	1st	
6117	Eckhardt, Nicolas Cedar Rapids Parks & Rec	0 min, 14.44 sec	2nd	



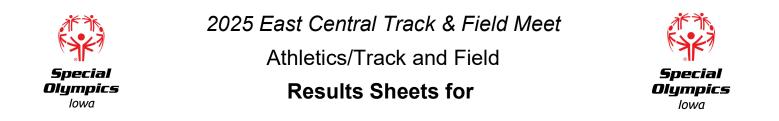
Athletics/Track and Field



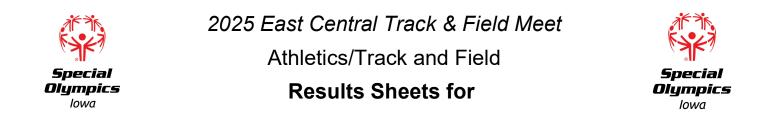
Divisior	n: M19		
Bib#	Name	Final Score	Place
6313	Lane, Ryan Vinton Shellsburg United	0 min, 16.26 sec	1st



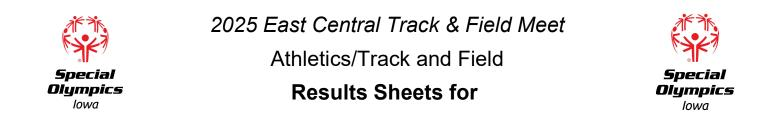
Divisio	Division: M20				
Bib#	Name	Final Score	Place		
6282	White, Paul Therapeutic Adventures	0 min, 7.37 sec	1st		
6183	Wooldridge, Christopher Allen Cedar Rapids Parks & Rec	0 min, 9.97 sec	2nd		



Division: M21					
Bib#	Name	Final Score	Place		
6328	Canny, Ronald (Ron) Washington	0 min, 9.83 sec	1st		
6150	Ongie, Kyle Cedar Rapids Parks & Rec	0 min, 10.07 sec	2nd		



Division: M22					
Bib#	Name	Final Score	Place		
6143	Marconi, Gary Cedar Rapids Parks & Rec	0 min, 11.35 sec	1st		
6161	Sharp, Ryan Cedar Rapids Parks & Rec	0 min, 11.53 sec	2nd		



Divisio	Division: M23				
Bib#	Name	Final Score	Place		
6345	Pike, Alex Washington	0 min, 13.91 sec	1st		
6182	White, Elbert (Elbie) Cedar Rapids Parks & Rec	0 min, 17.77 sec	2nd		



Athletics/Track and Field



Divisio	n: M24		
Bib#	Name	Final Score	Place
6107	Beaty, Brandon Cedar Rapids Parks & Rec	0 min, 23.62 sec	1st



Athletics/Track and Field



Divisio	n: M25		
Bib#	Name	Final Score	Place
6354	Woodsmall, Ethan Washington	0 min, 25.53 sec	1st



Athletics/Track and Field



Divisior	n: M26		
Bib#	Name	Final Score	Place
6130	Hartwig, Don Cedar Rapids Parks & Rec	0 min, 11.88 sec	1st



Athletics/Track and Field



Divisio	n: M27		
Bib#	Name	Final Score	Place
6173	Swanson, Aaron Cedar Rapids Parks & Rec	0 min, 17.96 sec	1st



Athletics/Track and Field

Results Sheets for

AT 50M Walk With Me



Divisio	n: F1		
Bib#	Name	Final Score	Place
6321	Yessak, Marissa Vinton Shellsburg United	1 min, 16.26 sec	1st



Athletics/Track and Field

Results Sheets for

AT 50M Walk With Me



Divisio	n: M1		
Bib#	Name	Final Score	Place
6305	Hammond, Michael Vinton Shellsburg United	0 min, 59.19 sec	1st




Athletics/Track and Field




Results Sheets for

AT 50M Walk

Divisic	Division: F2				
Bib#	Name	Final Score	Place		
6201	Leis, Emma Cedar Rapids Prairie HS	0 min, 23.38 sec	1st		
6091	Hoffmann, Kyleigh Cedar Rapids John F Kennedy HS	0 min, 24.52 sec	2nd		



Divisio	Division: F3				
Bib#	Name	Final Score	Place		
6086	Woodcock, Noelle Cedar Rapids Jefferson HS	0 min, 19.34 sec	1st		
6287	Guy, Salina Tipton HS Tigers	0 min, 27.58 sec	2nd		



Divisio	Division: F4				
Bib#	Name	Final Score	Place		
6084	Stevenson, Kailynn Cedar Rapids Jefferson HS	0 min, 25.57 sec	1st		
6070	Aldrich, Leyton Cedar Rapids Jefferson HS	0 min, 26.89 sec	2nd		



Athletics/Track and Field



Divisio	Division: F5				
Bib#	Name	Final Score	Place		
6308	Kardell, Norah Vinton Shellsburg United	0 min, 33.43 sec	1st		



Athletics/Track and Field



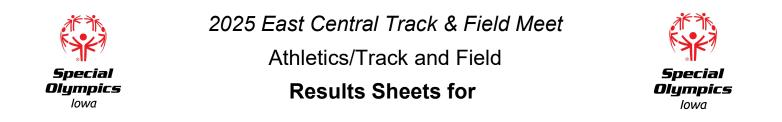
Divisio	Division: F6				
Bib#	Name	Final Score	Place		
6301	Campbell, Kacie Vinton Shellsburg United	0 min, 18.31 sec	1st		




Athletics/Track and Field



Division: F7				
Bib#	Name	Final Score	Place	
6338	Hodgell, Stacy Marie Washington	0 min, 30.76 sec	1st	



Division: F8				
Bib#	Name	Final Score	Place	
6300	Busch, Crystal Vinton Shellsburg United	0 min, 25.00 sec	1st	
6160	Sexton, Betty Cedar Rapids Parks & Rec	0 min, 25.37 sec	2nd	



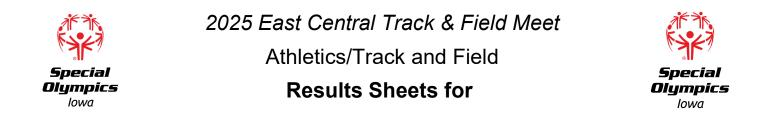
Division: F9				
Bib#	Name	Final Score	Place	
6277	Prince, Tara Therapeutic Adventures	0 min, 25.00 sec	1st	
6123	Griffin, Kaitlyn Cedar Rapids Parks & Rec	0 min, 29.91 sec	2nd	
6111	Burd, Melissa (Missy) Cedar Rapids Parks & Rec	0 min, 47.00 sec	3rd	



Athletics/Track and Field



Divisio	n: F10		
Bib#	Name	Final Score	Place
6159	Schneiter, Jane Cedar Rapids Parks & Rec	0 min, 21.66 sec	1st



Divisio	on: F11		
Bib#	Name	Final Score	Place
6147	Muters, Antoinette (Toni) Cedar Rapids Parks & Rec	0 min, 20.70 sec	1st
6165	Snider, Debbie Cedar Rapids Parks & Rec	0 min, 31.03 sec	2nd



Athletics/Track and Field



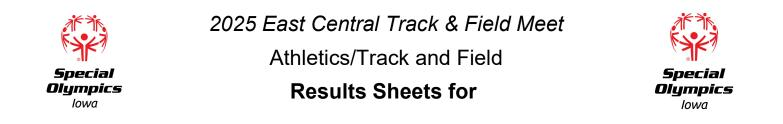
Divisio	n: M1		
Bib#	Name	Final Score	Place
6205	Miranda, Jonathan Cedar Rapids Prairie HS	0 min, 20.93 sec	1st




Athletics/Track and Field




Divisio	n: M2		
Bib#	Name	Final Score	Place
6211	Simmons, Allen Cedar Rapids Prairie HS	0 min, 23.39 sec	1st



Division: M4				
Bib#	Name	Final Score	Place	
6212	Sorensen, Ayden Cedar Rapids Prairie HS	0 min, 22.44 sec	1st	
6081	Paz III, Nasareno Cedar Rapids Jefferson HS	0 min, 22.66 sec	2nd	



Division: M5				
Bib#	Name	Final Score	Place	
6209	Pisarik, Brayden Cedar Rapids Prairie HS	0 min, 21.96 sec	1st	
6199	Koppula, Jonathan Cedar Rapids Prairie HS	0 min, 58.33 sec	2nd	



Division: M6				
Bib#	Name	Final Score	Place	
6119	Filson, John Cedar Rapids Parks & Rec	0 min, 14.02 sec	1st	
6154	Redecker, John Cedar Rapids Parks & Rec	0 min, 16.44 sec	2nd	



Athletics/Track and Field

Results Sheets for

AT 800M Race Walk



Divisio	n: M1		
Bib#	Name	Final Score	Place
6171	Streff, Jason (JR) Cedar Rapids Parks & Rec	8 min, 37.40 sec	1st



Athletics/Track and Field

Results Sheets for

AT 800M Race Walk



Divisio	n: M2		
Bib#	Name	Final Score	Place
6138	Johnson, Trevor Cedar Rapids Parks & Rec	10 min, 5.21 sec	1st



Athletics/Track and Field

Results Sheets for

AT 800M Run



Divisio	n: M1		
Bib#	Name	Final Score	Place
6256	Mattson, James Marion Linn Mar	2 min, 51.76 sec	1st



Athletics/Track and Field



Results Sheets for

AT 800M Run

Division	: M2		
Bib#	Name	Final Score	Place
6208	Norby (Gibbs), Noah Cedar Rapids Prairie HS	3 min, 52.84 sec	1st



Athletics/Track and Field



Divisio	n: M3		
Bib#	Name	Final Score	Place
6176	Todd, Adam Cedar Rapids Parks & Rec	4 min, 52.27 sec	1st



Athletics/Track and Field

Results Sheets for



AT Mini Javelin 300gr Female / Male 8-15

Divisio	n: F1		
Bib#	Name	Final Score	Place
6298	Beyer-Lamfers, Morgan Vinton Shellsburg United	6m, 60.00cm	1st



Athletics/Track and Field

Results Sheets for



AT Mini Javelin 300gr Female / Male 8-15

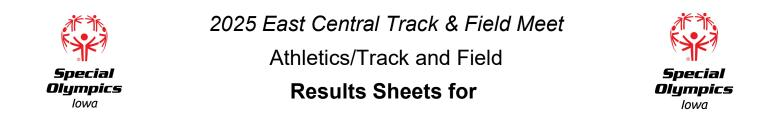
Divisio	n: F2		
Bib#	Name	Final Score	Place
6276	Nussle, Sarah Therapeutic Adventures	8m, 95.00cm	1st



Athletics/Track and Field



Divisio	n: F3		
Bib#	Name	Final Score	Place
6301	Campbell, Kacie Vinton Shellsburg United	6m, 54.00cm	1st



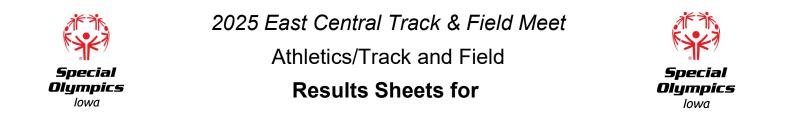
Division: M1				
Bib#	Name	Final Score	Place	
6320	Wheeler, Dallas Vinton Shellsburg United	10m, 0.00cm	1st	
6303	Gordon, Andeen (Aj) Vinton Shellsburg United	9m, 20.00cm	2nd	



Athletics/Track and Field



Divisio	n: M2		
Bib#	Name	Final Score	Place
6168	Steeples, Jayse Cedar Rapids Parks & Rec	12m, 83.00cm	1st




Division: M3					
Bib#	Name	Final Score	Place		
6358	Jeffries, Tate Wellman Mid Prairie Golden Hawks	13m, 40.00cm	1st		
6262	Pulju, Bradley Marion Linn Mar	8m, 75.00cm	2nd		



Athletics/Track and Field



Divisio	n: M4		
Bib#	Name	Final Score	Place
6239	Bean, Mars Marion Linn Mar	12m, 55.00cm	1st



Division: M5					
Bib#	Name	Final Score	Place		
6260	Pederson, Micah Marion Linn Mar	17m, 80.00cm	1st		
6252	Laue, Hunter Marion Linn Mar	16m, 35.00cm	2nd		



Athletics/Track and Field



Divisio	n: M6		
Bib#	Name	Final Score	Place
6306	Heims, Derrick Vinton Shellsburg United	11m, 11.00cm	1st



Athletics/Track and Field



Results Sheets for

AT Mini Javelin 400gr Men


Division: M1				
Bib#	Name	Final Score	Place	
6254	Lovetinsky, Owen Marion Linn Mar	5m, 0.00cm	1st	
6361	Sieren, Mason Wellman Mid Prairie Golden Hawks	3m, 97.00cm	2nd	



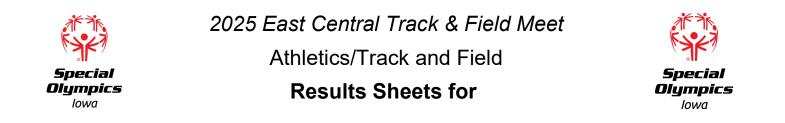
Athletics/Track and Field



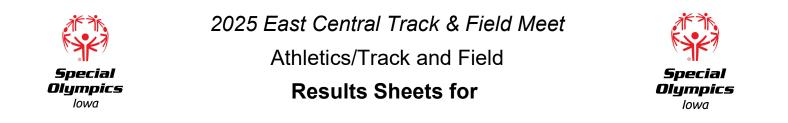
Divisio	n: M2		
Bib#	Name	Final Score	Place
6359	McGaffey, Anthony Wellman Mid Prairie Golden Hawks	16m, 96.00cm	1st



Division: M3				
Bib#	Name	Final Score	Place	
6286	Griebat, Holden Dwain Tipton HS Tigers	13m, 94.00cm	1st	
6299	Bruce, Brady Vinton Shellsburg United	12m, 38.00cm	2nd	



Divisic	Division: M4				
Bib#	Name	Final Score	Place		
6285	Avey, Nathan Tipton HS Tigers	15m, 3.00cm	1st		
6101	Walz, Ethan Cedar Rapids John F Kennedy HS	13m, 25.00cm	2nd		



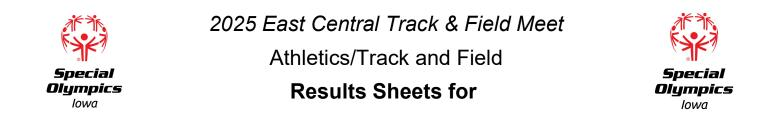
Divisic	Division: M5				
Bib#	Name	Final Score	Place		
6158	Scheckel, Myles Cedar Rapids Parks & Rec	20m, 86.00cm	1st		
6342	Kasper, Riley Washington	17m, 5.00cm	2nd		



Athletics/Track and Field



Divisio	n: M6		
Bib#	Name	Final Score	Place
6336	Gevock, Adam Washington	17m, 20.00cm	1st



Division: M7				
Bib#	Name	Final Score	Place	
6108	Blankenship, Jonathan Cedar Rapids Parks & Rec	15m, 40.00cm	1st	
6328	Canny, Ronald (Ron) Washington	13m, 20.00cm	2nd	



Athletics/Track and Field



Divisio	n: M8		
Bib#	Name	Final Score	Place
6172	Swallom, Kyle Cedar Rapids Parks & Rec	25m, 60.00cm	1st



Athletics/Track and Field



Divisio	n: M9		
Bib#	Name	Final Score	Place
6351	Smith, Doug Washington	7m, 44.00cm	1st



Athletics/Track and Field

Results Sheets for

AT Pentathlon



Divisio	Division: M1				
Bib#	Name	Final Score	Place		
6307	Holmes, Sage Vinton Shellsburg United	350 points	1st		



Athletics/Track and Field

Results Sheets for

AT Pentathlon



Divisio	n: M2		
Bib#	Name	Final Score	Place
6319	Vinton, Beauregard (Beau) Vinton Shellsburg United	1242 points	1st



Athletics/Track and Field



Divisio	n: M3		
Bib#	Name	Final Score	Place
6131	Henley, Greg Cedar Rapids Parks & Rec	923 points	1st



Athletics/Track and Field **Results Sheets for**

AT Running Long Jump



Divisio	Division: F1				
Bib#	Name	Final Score	Place		
6297	Anderson, Katelynn Marie Vinton Shellsburg United	1m, 93.00cm	1st		



Athletics/Track and Field

Results Sheets for

AT Running Long Jump



Divisio	n: F2		
Bib#	Name	Final Score	Place
6129	Hartman, Taylor Cedar Rapids Parks & Rec	0m, 65.00cm	1st



Athletics/Track and Field



Divisio	n: F3		
Bib#	Name	Final Score	Place
6304	Greaser, Christy Vinton Shellsburg United	1m, 28.00cm	1st



Athletics/Track and Field



Divisio	n: F4		
Bib#	Name	Final Score	Place
6149	Nissen, Melinda Cedar Rapids Parks & Rec	1m, 90.00cm	1st



Athletics/Track and Field



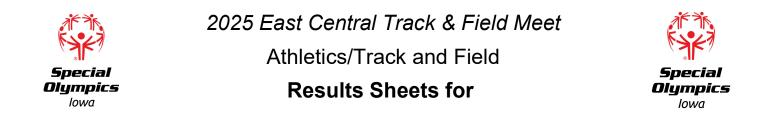
Divisio	n: F6		
Bib#	Name	Final Score	Place
6115	Cook, Kayla Cedar Rapids Parks & Rec	1m, 56.00cm	1st




Athletics/Track and Field



Divisio	n: M1		
Bib#	Name	Final Score	Place
6168	Steeples, Jayse Cedar Rapids Parks & Rec	2m, 12.00cm	1st



Division: M2				
Bib#	Name	Final Score	Place	
6237	Robinson-Valley, Glennkelly Cedar Rapids Washington HS	1m, 78.00cm	1st	
6235	Meyers, Brenden Cedar Rapids Washington HS	1m, 63.00cm	2nd	



Divisio	Division: M3				
Bib#	Name	Final Score	Place		
6302	Farmer, Jesse Vinton Shellsburg United	2m, 44.00cm	1st		
6082	Phillips, Zajaun Cedar Rapids Jefferson HS	2m, 14.00cm	2nd		



Athletics/Track and Field



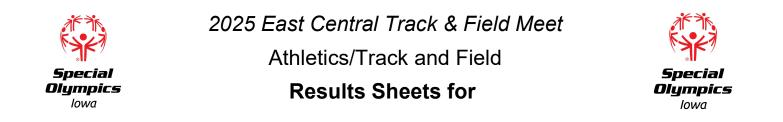
Divisio	n: M4		
Bib#	Name	Final Score	Place
6314	Moore, Casey Vinton Shellsburg United	2m, 76.00cm	1st




Athletics/Track and Field



Divisio	n: M5		
Bib#	Name	Final Score	Place
6280	Sexton Jr, Bryan Therapeutic Adventures	3m, 35.00cm	1st



Divisio	on: M6		
Bib#	Name	Final Score	Place
6105	Ahrendsen, Kevin Cedar Rapids Parks & Rec	1m, 91.00cm	1st
6274	Larkin, John Therapeutic Adventures	1m, 38.00cm	2nd



Divisio	Division: M7				
Bib#	Name	Final Score	Place		
6183	Wooldridge, Christopher Allen Cedar Rapids Parks & Rec	3m, 55.00cm	1st		
6282	White, Paul Therapeutic Adventures	2m, 68.00cm	2nd		



Athletics/Track and Field

Results Sheets for

AT Shotput-Men



Divisio	n: M1		
Bib#	Name	Final Score	Place
6200	Krug, Karsten Cedar Rapids Prairie HS	4m, 70.00cm	1st




Athletics/Track and Field

Results Sheets for

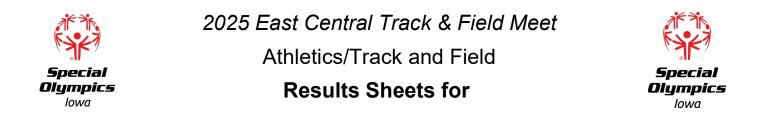
AT Shotput-Men




Divisio	on: M2		
Bib#	Name	Final Score	Place
6210	Reynolds, Dakota Cedar Rapids Prairie HS	6m, 74.00cm	1st



Divisio	Division: M3				
Bib#	Name	Final Score	Place		
6310	Kramer, Zachary Vinton Shellsburg United	7m, 50.00cm	1st		
6157	Rosenberg, Fritz Cedar Rapids Parks & Rec	7m, 25.00cm	2nd		



Divisic	n: M4		
Bib#	Name	Final Score	Place
6322	Young, Cody Vinton Shellsburg United	12m, 18.00cm	1st
6272	Davis, Austin Therapeutic Adventures	11m, 30.00cm	2nd
6343	Martin, Dominic Washington	10m, 24.00cm	3rd
6162	Shaw, Justin Cedar Rapids Parks & Rec	9m, 5.00cm	4th



Divisio	Division: M6				
Bib#	Name	Final Score	Place		
6116	Donahue, Parker Cedar Rapids Parks & Rec	6m, 89.00cm	1st		
6274	Larkin, John Therapeutic Adventures	6m, 46.00cm	2nd		



Athletics/Track and Field



Divisior	Division: M7				
Bib#	Name	Final Score	Place		
6354	Woodsmall, Ethan Washington	6m, 70.00cm	1st		



Athletics/Track and Field



Divisio	n: M8		
Bib#	Name	Final Score	Place
6113	Cassell, Avery Cedar Rapids Parks & Rec	10m, 72.00cm	1st



Athletics/Track and Field



Divisio	Division: M9				
Bib#	Name	Final Score	Place		
6323	Anderson, Phillip Washington	3m, 31.00cm	1st		



Athletics/Track and Field

Results Sheets for

AT Shotput-Women



Divisio	Division: F1					
Bib#	Name	Final Score	Place			
6198	Kallas, Gabrielle Cedar Rapids Prairie HS	5m, 21.00cm				



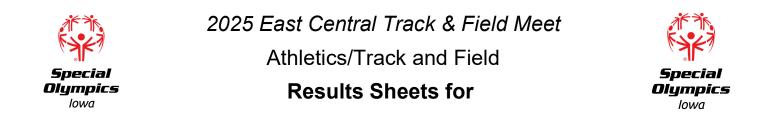
Athletics/Track and Field

Results Sheets for

AT Shotput-Women



Divisio	Division: F2				
Bib#	Name	Final Score	Place		
6325	Andrew, Sydney Washington	4m, 34.00cm	1st		



Division: F3				
Bib#	Name	Final Score	Place	
6281	Sir, Amanda Therapeutic Adventures	7m, 15.00cm	1st	
6166	Stastny, Abbi Cedar Rapids Parks & Rec	5m, 73.00cm	2nd	
6133	Hess, Jessie Cedar Rapids Parks & Rec	4m, 64.00cm	3rd	



Athletics/Track and Field



Divisio	Division: F4				
Bib#	Name	Final Score	Place		
6127	Hanus, Allison Cedar Rapids Parks & Rec	3m, 17.00cm	1st		



Athletics/Track and Field



Divisio	Division: F5				
Bib#	Name	Final Score	Place		
6334	Gadbaw, Amanda (Mandy) Washington	3m, 44.00cm	1st		



Athletics/Track and Field

Results Sheets for

AT Softball Throw



Divisio	Division: F01					
Bib#	Name	Final Score	Place			
6263	Schumann, Addy Marion Linn Mar	6m, 65.00cm	1st			
6259	Nirmal Raj, Mahathi Marion Linn Mar	3m, 50.00cm	2nd			



Athletics/Track and Field




Divisior	n: F02		
Bib#	Name	Final Score	Place
6118	Edwards, Blakely Cedar Rapids Parks & Rec	7m, 90.00cm	1st



Athletics/Track and Field



Divisio	n: F03		
Bib#	Name	Final Score	Place
6227	Rannals, Lillian Cedar Rapids Prairie Point MS	7m, 0.00cm	1st



Divisio	Division: F04					
Bib#	Name	Final Score	Place			
6316	Neuenschwanter, Claire Vinton Shellsburg United	10m, 35.00cm	1st			
6257	Merrick, Emeri Marion Linn Mar	9m, 90.00cm	2nd			



Athletics/Track and Field



Divisio	n: F05		
Bib#	Name	Final Score	Place
6078	Irishura, Janine Cedar Rapids Jefferson HS	13m, 15.00cm	1st



Athletics/Track and Field



Divisio	n: F06		
Bib#	Name	Final Score	Place
6357	Hochstedler, Lois Wellman Mid Prairie Golden Hawks	7m, 55.00cm	1st



Athletics/Track and Field



Divisio	n: F07		
Bib#	Name	Final Score	Place
6201	Leis, Emma Cedar Rapids Prairie HS	3m, 55.00cm	1st



Athletics/Track and Field



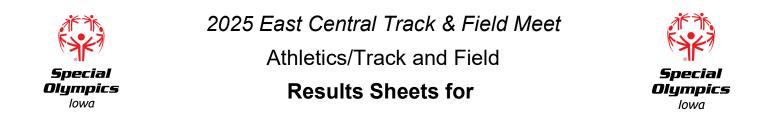
Divisio	n: F09		
Bib#	Name	Final Score	Place
6196	Frambach, Baylie Cedar Rapids Prairie HS	13m, 65.00cm	1st
6071	Barroso, Aracely Cedar Rapids Jefferson HS	7m, 25.00cm	2nd
6095	Presley, Ashlyn Cedar Rapids John F Kennedy HS	7m, 0.00cm	3rd
6091	Hoffmann, Kyleigh Cedar Rapids John F Kennedy HS	4m, 20.00cm	4th




Athletics/Track and Field



Divisio	n: F10		
Bib#	Name	Final Score	Place
6191	Cavin-Decker, Jauzlynn (Jazzy) Cedar Rapids Prairie HS	8m, 30.00cm	1st
6215	Winterberg, Miko Cedar Rapids Prairie HS	7m, 75.00cm	2nd
6287	Guy, Salina Tipton HS Tigers	6m, 55.00cm	3rd
6094	Perez, Brooklyn Cedar Rapids John F Kennedy HS	5m, 65.00cm	4th



Division: F11				
Bib#	Name	Final Score	Place	
6077	Hudson Evans, Julia Cedar Rapids Jefferson HS	7m, 70.00cm	1st	
6079	Mallory, Jasmine Cedar Rapids Jefferson HS	7m, 25.00cm	2nd	
6234	Goodall, Carolynne Cedar Rapids Washington HS	5m, 15.00cm	3rd	



Division: F12				
Bib#	Name	Final Score	Place	
6084	Stevenson, Kailynn Cedar Rapids Jefferson HS	12m, 10.00cm	1st	
6180	Westphal, Kamryn Cedar Rapids Parks & Rec	10m, 95.00cm	2nd	
6086	Woodcock, Noelle Cedar Rapids Jefferson HS	9m, 55.00cm	3rd	



Athletics/Track and Field



Divisio	Division: F13				
Bib#	Name	Final Score	Place		
6093	McGuire, Julia Cedar Rapids John F Kennedy HS	14m, 15.00cm	1st		



Athletics/Track and Field



Divisio	n: F14		
Bib#	Name	Final Score	Place
6309	Kramer, Emma Vinton Shellsburg United	14m, 30.00cm	1st



Athletics/Track and Field



Divisio	Division: F15				
Bib#	Name	Final Score	Place		
6170	Steinke, Lexi Cedar Rapids Parks & Rec	10m, 75.00cm	1st		



Athletics/Track and Field



Divisior	n: F16		
Bib#	Name	Final Score	Place
6129	Hartman, Taylor Cedar Rapids Parks & Rec	10m, 35.00cm	1st



Athletics/Track and Field



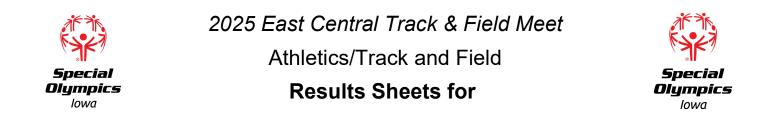
Divisio	on: F17		
Bib#	Name	Final Score	Place
6178	Wesbrook, Kamrie Cedar Rapids Parks & Rec	10m, 20.00cm	1st




Athletics/Track and Field



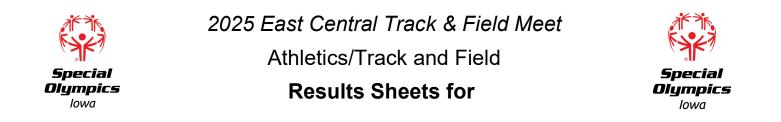
Divisior	n: F18		
Bib#	Name	Final Score	Place
6123	Griffin, Kaitlyn Cedar Rapids Parks & Rec	7m, 20.00cm	1st



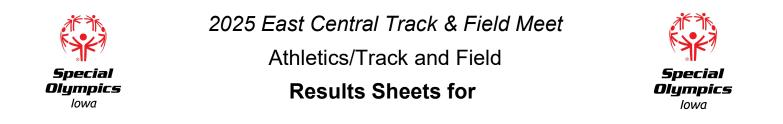
Divisio	Division: F19					
Bib#	Name	Final Score	Place			
6271	Burns, Amber Therapeutic Adventures	9m, 15.00cm	1st			
6327	Butler, Megan Washington	3m, 70.00cm	2nd			



Division: F20				
Bib#	Name	Final Score	Place	
6112	Buresh, Ashley Cedar Rapids Parks & Rec	8m, 75.00cm	1st	
6142	Krahmer, Mercedes Cedar Rapids Parks & Rec	8m, 30.00cm	2nd	



Division: F21				
Bib#	Name	Final Score	Place	
6184	Zankowski, Ashley Cedar Rapids Parks & Rec	11m, 65.00cm	1st	
6174	Terrill, Erin Cedar Rapids Parks & Rec	10m, 75.00cm	2nd	
6124	Guerrero, Raquel Cedar Rapids Parks & Rec	10m, 15.00cm	3rd	



Division: F22				
Bib#	Name	Final Score	Place	
6160	Sexton, Betty Cedar Rapids Parks & Rec	12m, 65.00cm	1st	
6277	Prince, Tara Therapeutic Adventures	12m, 15.00cm	2nd	
6148	Muters, Eliza Cedar Rapids Parks & Rec	11m, 80.00cm	3rd	



Athletics/Track and Field




Divisio	n: F23		
Bib#	Name	Final Score	Place
6115	Cook, Kayla Cedar Rapids Parks & Rec	18m, 85.00cm	1st



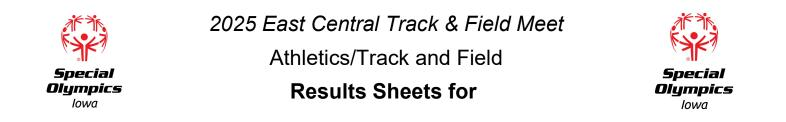
Athletics/Track and Field



Divisio	Division: F24				
Bib#	Name	Final Score	Place		
6300	Busch, Crystal Vinton Shellsburg United	7m, 0.00cm	1st		



Division: F25				
Bib#	Name	Final Score	Place	
6159	Schneiter, Jane Cedar Rapids Parks & Rec	8m, 20.00cm	1st	
6279	Schmitz, Lorie Therapeutic Adventures	5m, 85.00cm	2nd	



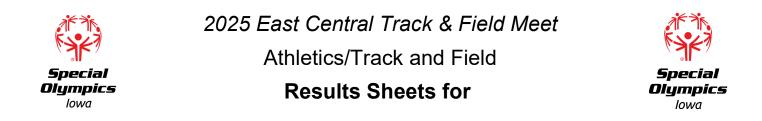
Divisio	n: F26		
Bib#	Name	Final Score	Place
6290	Cummings, Mary Vinton Cedar Valley Ranch	9m, 45.00cm	1st
6353	Triska, Marlene Washington	8m, 0.00cm	2nd



Athletics/Track and Field



Divisio	n: M01		
Bib#	Name	Final Score	Place
6241	Boone, Thomas (Tommy) Marion Linn Mar	1m, 87.00cm	1st



Divisio	n: M02		
Bib#	Name	Final Score	Place
6269	Wilks, Spencer Marion Linn Mar	4m, 60.00cm	1st
6251	Houke, Castel Marion Linn Mar	4m, 10.00cm	2nd
6255	Mally-Nawaz, Zay Marion Linn Mar	2m, 90.00cm	3rd
6253	Lovejoy, Liam Marion Linn Mar	1m, 90.00cm	4th



Athletics/Track and Field



Divisio	Division: M03				
Bib#	Name	Final Score	Place		
6153	Rannals, Wyatt Cedar Rapids Parks & Rec	7m, 3.00cm	1st		



Athletics/Track and Field



Divisior	n: M04		
Bib#	Name	Final Score	Place
6268	Unemin, Yohan Marion Linn Mar	10m, 80.00cm	1st



Athletics/Track and Field



Divisio	Division: M05				
Bib#	Name	Final Score	Place		
6151	Perez, Hunter Cedar Rapids Parks & Rec	2m, 94.00cm	1st		



Athletics/Track and Field



Divisio	n: M06		
Bib#	Name	Final Score	Place
6243	Dryer, Hunter Marion Linn Mar	1m, 60.00cm	1st



Athletics/Track and Field



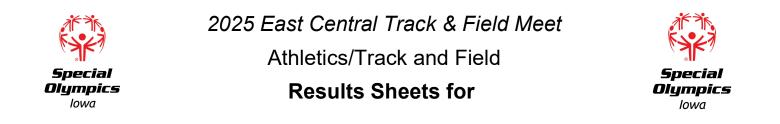
Divisio	n: M07		
Bib#	Name	Final Score	Place
6216	Augustine, Sloan Cedar Rapids Prairie Point MS	2m, 82.00cm	1st



Athletics/Track and Field



Divisior	n: M08		
Bib#	Name	Final Score	Place
6211	Simmons, Allen Cedar Rapids Prairie HS	14m, 60.00cm	1st



Division: M09				
Bib#	Name	Final Score	Place	
6205	Miranda, Jonathan Cedar Rapids Prairie HS	15m, 50.00cm	1st	
6238	Basu Roy Choudhury, Riyyansh Marion Linn Mar	13m, 90.00cm	2nd	
6318	Shafer, Owen Robert Vinton Shellsburg United	10m, 89.00cm	3rd	



Athletics/Track and Field



Divisio	n: M10		
Bib#	Name	Final Score	Place
6233	Wutzke, Landon Cedar Rapids Prairie Point MS	8m, 60.00cm	1st



Athletics/Track and Field



Divisio	Division: M11				
Bib#	Name	Final Score	Place		
6223	Hyppolite, Wenderson Cedar Rapids Prairie Point MS	17m, 10.00cm	1st		
6219	Dowd, Tyler Cedar Rapids Prairie Point MS	16m, 42.00cm	2nd		
6237	Robinson-Valley, Glennkelly Cedar Rapids Washington HS	16m, 35.00cm	3rd		
6228	Rienle, Aiden Cedar Rapids Prairie Point MS	13m, 20.00cm	4th		



Athletics/Track and Field



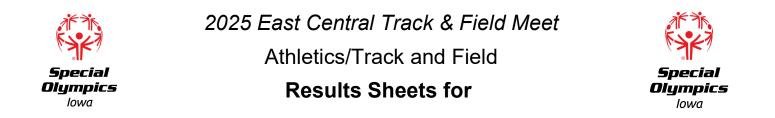
Divisio	n: M12		
Bib#	Name	Final Score	Place
6242	Bradley, Kaden Marion Linn Mar	14m, 30.00cm	1st



Athletics/Track and Field



Divisio	n: M13		
Bib#	Name	Final Score	Place
6085	Upton, Klayton Cedar Rapids Jefferson HS	17m, 49.00cm	1st



Division: M14				
Bib#	Name	Final Score	Place	
6356	Hesseltine, Dalton Wellman Mid Prairie Golden Hawks	6m, 50.00cm	1st	
6360	Miller, Johnathon Wellman Mid Prairie Golden Hawks	2m, 80.00cm	2nd	
6199	Koppula, Jonathan Cedar Rapids Prairie HS	2m, 10.00cm	3rd	



Athletics/Track and Field



Divisio	n: M15		
Bib#	Name	Final Score	Place
6246	Gardner, Devon Marion Linn Mar	2m, 9.00cm	1st



Athletics/Track and Field



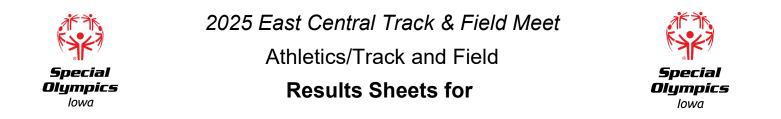
Divisio	n: M16		
Bib#	Name	Final Score	Place
6329	Cheney, Taylor Washington	11m, 30.00cm	1st



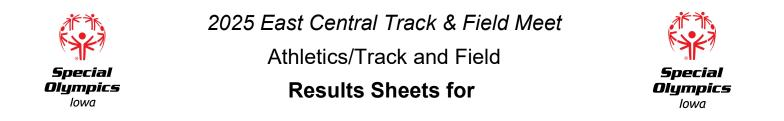
Athletics/Track and Field



Divisio	n: M18		
Bib#	Name	Final Score	Place
6206	Molyneux, Hunter Cedar Rapids Prairie HS	8m, 80.00cm	1st



Divisio	n: M19		
Bib#	Name	Final Score	Place
6099	Trinidad Jones, Lupus Cedar Rapids John F Kennedy HS	13m, 93.00cm	1st
6209	Pisarik, Brayden Cedar Rapids Prairie HS	8m, 95.00cm	2nd
6092	Lutz, Joseph Cedar Rapids John F Kennedy HS	7m, 45.00cm	3rd



Division: M20				
Bib#	Name	Final Score	Place	
6097	Tipton, Andrew Cedar Rapids John F Kennedy HS	11m, 80.00cm	1st	
6189	Bruner, Chet Cedar Rapids Prairie HS	10m, 60.00cm	2nd	
6074	Faulkner, Austin Cedar Rapids Jefferson HS	5m, 30.00cm	3rd	



Athletics/Track and Field



Divisio	Division: M21				
Bib#	Name	Final Score	Place		
6087	Bednar, John Cedar Rapids John F Kennedy HS	14m, 22.00cm	1st		
6075	Fleetwood, De'marion Cedar Rapids Jefferson HS	12m, 82.00cm	2nd		
6311	Kruse, Jonathan Vinton Shellsburg United	9m, 89.00cm	3rd		
6076	Fleetwood-Flores, Noe Cedar Rapids Jefferson HS	9m, 1.00cm	4th		



Athletics/Track and Field




Divisio	n: M22		
Bib#	Name	Final Score	Place
6236	Murray, Jonathan (Jon) Cedar Rapids Washington HS	17m, 40.00cm	1st



Athletics/Track and Field



Divisio	n: M23		
Bib#	Name	Final Score	Place
6102	Witter, Caden Cedar Rapids John F Kennedy HS	24m, 43.00cm	1st
6100	Vander Horn, Jacob Cedar Rapids John F Kennedy HS	19m, 13.00cm	2nd
6296	Warren, Aaron Vinton Cedar Valley Ranch	18m, 3.00cm	3rd
6288	Proctor, Connor Tipton HS Tigers	16m, 66.00cm	4th
6080	Moses, Logan Cedar Rapids Jefferson HS	16m, 7.00cm	5th




Division: M24				
Bib#	Name	Final Score	Place	
6214	Wedemeier, Jacob Cedar Rapids Prairie HS	25m, 0.00cm	1st	
6122	Goodrow, Jack Cedar Rapids Parks & Rec	20m, 40.00cm	2nd	
6315	Mosher, Austin Vinton Shellsburg United	16m, 10.00cm	3rd	




Athletics/Track and Field



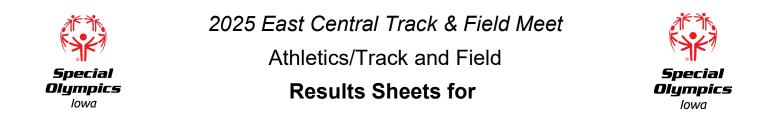
Divisio	n: M25		
Bib#	Name	Final Score	Place
6152	Poage, Jonathan Cedar Rapids Parks & Rec	6m, 87.00cm	1st



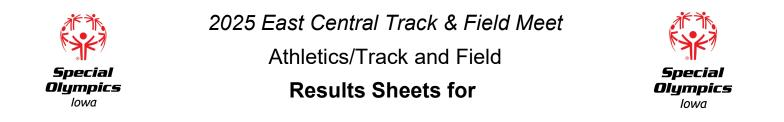
Division: M26				
Bib#	Name	Final Score	Place	
6340	Holtmeyer, Matthew Washington	13m, 90.00cm	1st	
6181	Wheeler, Brett Cedar Rapids Parks & Rec	4m, 0.00cm	2nd	



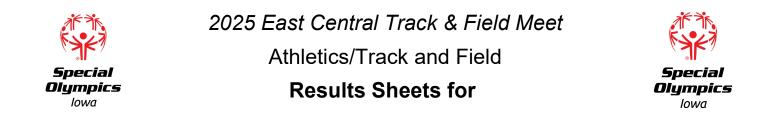
Division: M27				
Bib#	Name	Final Score	Place	
6283	Wood, Zac Therapeutic Adventures	12m, 56.00cm	1st	
6144	McCoy, Tyler Cedar Rapids Parks & Rec	8m, 14.00cm	2nd	



Division: M28				
Bib#	Name	Final Score	Place	
6132	Henry, Brendyn Cedar Rapids Parks & Rec	12m, 10.00cm	1st	
6117	Eckhardt, Nicolas Cedar Rapids Parks & Rec	7m, 40.00cm	2nd	



Division: M29					
Bib#	Name	Final Score	Place		
6167	Steele, Jacob Cedar Rapids Parks & Rec	20m, 56.00cm	1st		
6114	Collins, Anthony Cedar Rapids Parks & Rec	18m, 78.00cm	2nd		



Divisio	Division: M30				
Bib#	Name	Final Score	Place		
6293	Kern, Hayes Vinton Cedar Valley Ranch	28m, 90.00cm	1st		
6146	Miller, Austin Cedar Rapids Parks & Rec	27m, 40.00cm	2nd		



Athletics/Track and Field



Divisio	n: M31		
Bib#	Name	Final Score	Place
6143	Marconi, Gary Cedar Rapids Parks & Rec	8m, 20.00cm	1st



Athletics/Track and Field




Divisio	n: M32		
Bib#	Name	Final Score	Place
6107	Beaty, Brandon Cedar Rapids Parks & Rec	4m, 90.00cm	1st



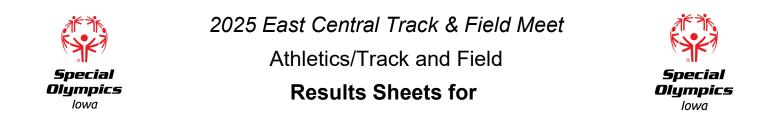
Athletics/Track and Field




Divisio	n: M33		
Bib#	Name	Final Score	Place
6161	Sharp, Ryan Cedar Rapids Parks & Rec	9m, 8.00cm	1st




Division: M34				
Bib#	Name	Final Score	Place	
6119	Filson, John Cedar Rapids Parks & Rec	14m, 40.00cm	1st	
6345	Pike, Alex Washington	10m, 70.00cm	2nd	
6150	Ongie, Kyle Cedar Rapids Parks & Rec	7m, 60.00cm	3rd	



Division: M35				
Bib#	Name	Final Score	Place	
6346	Potratz, Joshua Washington	14m, 32.00cm	1st	
6349	Sanders, Jeffrey (Jeff) Washington	14m, 8.00cm	2nd	
6120	Fourage, Brandon Cedar Rapids Parks & Rec	13m, 95.00cm	3rd	



Division: M36				
Bib#	Name	Final Score	Place	
6344	Morrow, Zane Washington	20m, 60.00cm	1st	
6140	Knudson, Peter Cedar Rapids Parks & Rec	17m, 50.00cm	2nd	



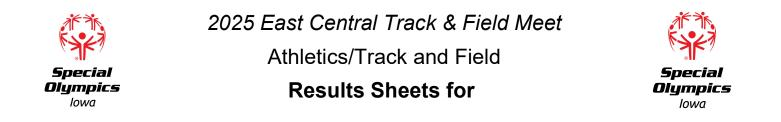
Division: M37				
Bib#	Name	Final Score	Place	
6173	Swanson, Aaron Cedar Rapids Parks & Rec	7m, 67.00cm	1st	
6106	Baldwin, Kevin Cedar Rapids Parks & Rec	6m, 17.00cm	2nd	



Athletics/Track and Field



Divisior	n: M38		
Bib#	Name	Final Score	Place
6295	Wagner, David Vinton Cedar Valley Ranch	14m, 60.00cm	1st



Division: M40				
Bib#	Name	Final Score	Place	
6069	Hughes, Robert Leroy Anamosa Jones Co	27m, 20.00cm	1st	
6134	Hines, Fred Cedar Rapids Parks & Rec	25m, 20.00cm	2nd	



Athletics/Track and Field

Results Sheets for

AT Standing Long Jump



Divisio	on: F1		
Bib#	Name	Final Score	Place
6317	Rammelsberg, Ellie Vinton Shellsburg United	0m, 70.00cm	1st



Athletics/Track and Field

Results Sheets for

AT Standing Long Jump



Divisio	n: F2		
Bib#	Name	Final Score	Place
6308	Kardell, Norah Vinton Shellsburg United	0m, 24.00cm	1st



Athletics/Track and Field



Division: F4				
Bib#	Name	Final Score	Place	
6191	Cavin-Decker, Jauzlynn (Jazzy) Cedar Rapids Prairie HS	0m, 90.00cm	1st	



Athletics/Track and Field




Divisio	n: F5		
Bib#	Name	Final Score	Place
6148	Muters, Eliza Cedar Rapids Parks & Rec	0m, 84.00cm	1st



Athletics/Track and Field



Divisio	n: F6		
Bib#	Name	Final Score	Place
6147	Muters, Antoinette (Toni) Cedar Rapids Parks & Rec	0m, 78.00cm	1st



Division: M2				
Bib#	Name	Final Score	Place	
6288	Proctor, Connor Tipton HS Tigers	1m, 18.00cm	1st	
6088	Bennett, Bryan Cedar Rapids John F Kennedy HS	0m, 95.00cm	2nd	



Athletics/Track and Field



Divisio	n: M3		
Bib#	Name	Final Score	Place
6313	Lane, Ryan Vinton Shellsburg United	0m, 60.00cm	1st



Athletics/Track and Field



Divisio	n: M4		
Bib#	Name	Final Score	Place
6335	Gary, Maximus Washington	1m, 1.00cm	1st



Athletics/Track and Field



Divisio	n: M5		
Bib#	Name	Final Score	Place
6146	Miller, Austin Cedar Rapids Parks & Rec	1m, 2.00cm	1st



Athletics/Track and Field




Divisic	Division: M6				
Bib#	Name	Final Score	Place		
6104	Ahrendsen, Doug Cedar Rapids Parks & Rec	0m, 73.00cm	1st		



Athletics/Track and Field



Divisio	n: M7		
Bib#	Name	Final Score	Place
6113	Cassell, Avery Cedar Rapids Parks & Rec	1m, 72.00cm	1st



Division: M8				
Bib#	Name	Final Score	Place	
6172	Swallom, Kyle Cedar Rapids Parks & Rec	1m, 47.00cm	1st	
6154	Redecker, John Cedar Rapids Parks & Rec	1m, 30.00cm	2nd	



Athletics/Track and Field



Divisio	n: M9		
Bib#	Name	Final Score	Place
6134	Hines, Fred Cedar Rapids Parks & Rec	1m, 30.00cm	1st



Athletics/Track and Field

Results Sheets for

AT Tennis Ball Throw



Divisio	n: F01		
Bib#	Name	Final Score	Place
6110	Brindley, Gabbie Cedar Rapids Parks & Rec	11m, 45.00cm	1st



Athletics/Track and Field

Results Sheets for

AT Tennis Ball Throw



Divisio	n: F02		
Bib#	Name	Final Score	Place
6222	Henderson, Rosslyn Cedar Rapids Prairie Point MS	0m, 25.00cm	1st



Athletics/Track and Field



Divisio	n: F03		
Bib#	Name	Final Score	Place
6231	Wasek, Piper Cedar Rapids Prairie Point MS	0m, 88.00cm	1st



Athletics/Track and Field



Divisio	n: F04		
Bib#	Name	Final Score	Place
6312	Kurth, Shelby Vinton Shellsburg United	6m, 21.00cm	1st



Athletics/Track and Field



Divisio	n: F05		
Bib#	Name	Final Score	Place
6083	Roberts, Aireanna Cedar Rapids Jefferson HS	5m, 10.00cm	1st



Athletics/Track and Field



Divisio	n: F06		
Bib#	Name	Final Score	Place
6070	Aldrich, Leyton Cedar Rapids Jefferson HS	8m, 74.00cm	1st



Athletics/Track and Field



Divisio	n: F07		
Bib#	Name	Final Score	Place
6321	Yessak, Marissa Vinton Shellsburg United	1m, 58.00cm	1st



Athletics/Track and Field



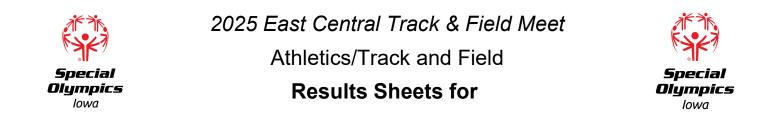
Divisio	n: F08		
Bib#	Name	Final Score	Place
6128	Hart, Beth Cedar Rapids Parks & Rec	2m, 24.00cm	1st



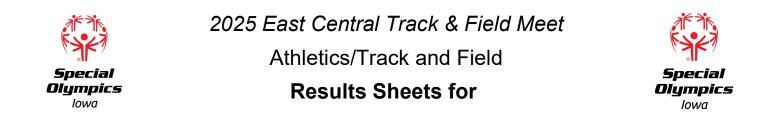
Athletics/Track and Field



Divisio	on: F09		
Bib#	Name	Final Score	Place
6111	Burd, Melissa (Missy) Cedar Rapids Parks & Rec	3m, 61.00cm	1st



Division: F10					
Bib#	Name	Final Score	Place		
6348	Rugg, Sara Washington	5m, 42.00cm	1st		
6338	Hodgell, Stacy Marie Washington	4m, 19.00cm	2nd		



Division: F11					
Bib#	Name	Final Score	Place		
6347	Ramsey, Erin Washington	8m, 80.00cm	1st		
6289	Burgess, Beth Vinton Cedar Valley Ranch	7m, 77.00cm	2nd		



Athletics/Track and Field



Divisio	n: F12		
Bib#	Name	Final Score	Place
6339	Holmes, Bev Washington	4m, 19.00cm	1st



Athletics/Track and Field



Divisio	n: F13		
Bib#	Name	Final Score	Place
6145	McCrea, Rebecca (Becky) Cedar Rapids Parks & Rec	4m, 51.00cm	1st



Athletics/Track and Field



Divisio	n: F14		
Bib#	Name	Final Score	Place
6165	Snider, Debbie Cedar Rapids Parks & Rec	7m, 98.00cm	1st



Athletics/Track and Field



Divisio	n: F15		
Bib#	Name	Final Score	Place
6278	Roff, Hunter Therapeutic Adventures	0m, 62.00cm	1st



Athletics/Track and Field




Divisio	Division: M02				
Bib#	Name	Final Score	Place		
6362	Sparks, Landon Wellman Mid Prairie Golden Hawks	0m, 57.00cm	1st		



Athletics/Track and Field



Divisio	n: M4b		
Bib#	Name	Final Score	Place
6188	Barnum, Koan Cedar Rapids Prairie HS	0m, 11.00cm	1st



Division: M04				
Bib#	Name	Final Score	Place	
6212	Sorensen, Ayden Cedar Rapids Prairie HS	10m, 69.00cm	1st	
6273	Kitchens, Kaden Therapeutic Adventures	1m, 56.00cm	2nd	



Athletics/Track and Field



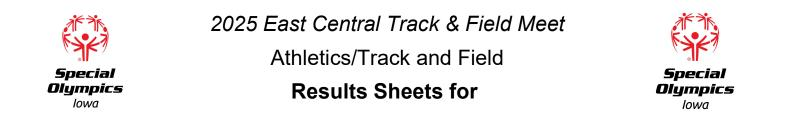
Divisio	n: M05		
Bib#	Name	Final Score	Place
6081	Paz III, Nasareno Cedar Rapids Jefferson HS	9m, 50.00cm	1st



Athletics/Track and Field



Divisio	n: M08		
Bib#	Name	Final Score	Place
6305	Hammond, Michael Vinton Shellsburg United	1m, 44.00cm	1st




Divisio	n: M09		
Bib#	Name	Final Score	Place
6125	Hagen, Brian Cedar Rapids Parks & Rec	4m, 33.00cm	1st
6332	Egli, Ryan Washington	2m, 42.00cm	2nd



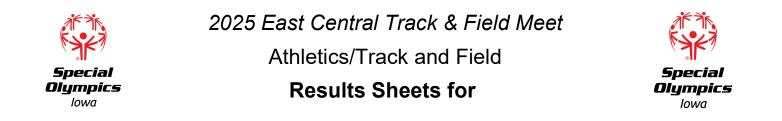
Athletics/Track and Field



Divisio	n: M10		
Bib#	Name	Final Score	Place
6137	Jensen, Brian Cedar Rapids Parks & Rec	3m, 46.00cm	1st



Divisio	n: M11		
Bib#	Name	Final Score	Place
6141	Kotowske, Brian Cedar Rapids Parks & Rec	8m, 47.00cm	1st
6175	Tisel, Michael Cedar Rapids Parks & Rec	7m, 43.00cm	2nd



Divisic	n: M13		
Bib#	Name	Final Score	Place
6292	Heidemann, Don Vinton Cedar Valley Ranch	8m, 27.00cm	1st
6291	Haley, Doug Vinton Cedar Valley Ranch	7m, 99.00cm	2nd



Athletics/Track and Field



Results Sheets for

ATWC 25M Manual Race

Divisio	n: M1		
Bib#	Name	Final Score	Place
6164	Smothers, Tyler Cedar Rapids Parks & Rec	0 min, 49.63 sec	1st
6164	Smothers, Tyler Cedar Rapids Parks & Rec	0 min, 58.87 sec	1st



Athletics/Track and Field

Results Sheets for

AT 4X100 Race Walk Relay



Division: F_1		
Name	Final Score	Place
CR Bubbles	3 min, 23.41 sec	1st



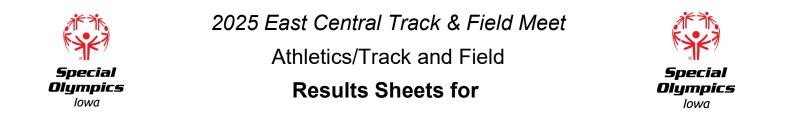
Athletics/Track and Field



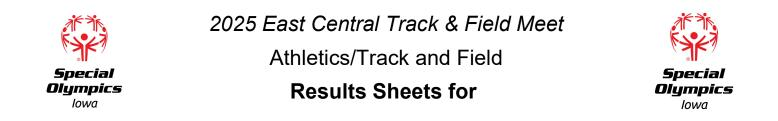




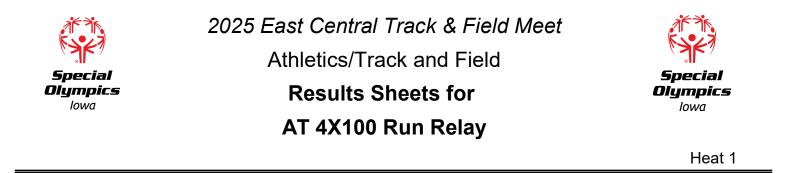
Division: F_2		
Name	Final Score	Place
TA - Wonder Women	3 min, 20.88 sec	1st
VSU 3	3 min, 43.69 sec	2nd




Division: M_1		
Name	Final Score	Place
CR Speedy	3 min, 6.34 sec	1st



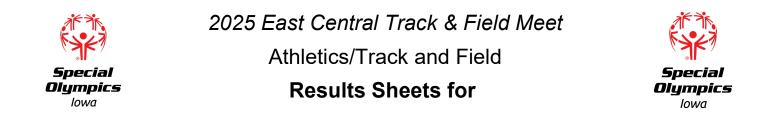
Division: M_2		
Name	Final Score	Place
CR Leopards	3 min, 13.27 sec	1st



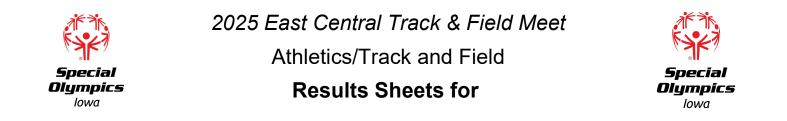
Division: C01		
Name	Final Score	Place
CR Kennedy #1	1 min, 38.35 sec	1st



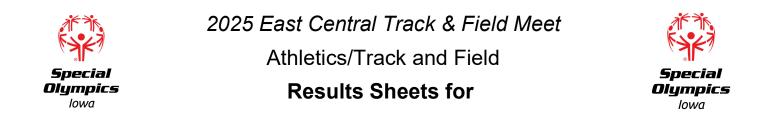
Division: C02		
Name	Final Score	Place
CR Mix	1 min, 42.72 sec	1st



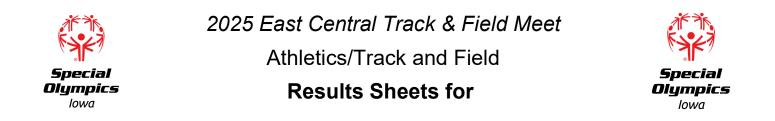
Division: C03		
Name	Final Score	Place
VSU 5	2 min, 55.81 sec	1st



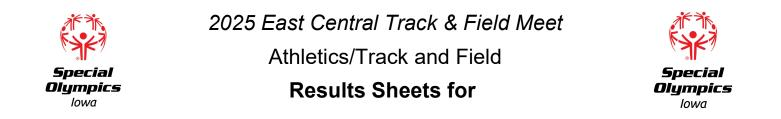
Division: F01		
Name	Final Score	Place
VSU #2	2 min, 5.00 sec	1st



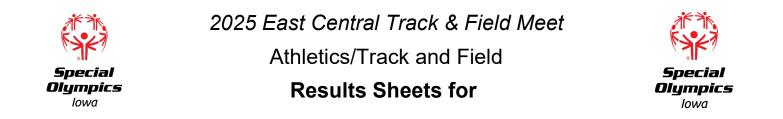
		Heat 1
Division: F02		
Name	Final Score	Place
CR Wild	1 min, 17.28 sec	1st
CR Hawks	1 min, 59.47 sec	2nd



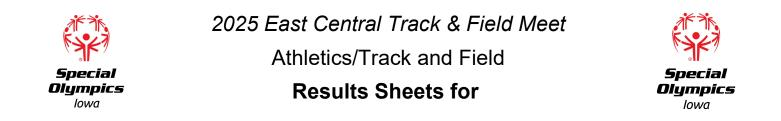
		Heat 2
Division: M02		
Name	Final Score	Place
CR Tigers	1 min, 39.56 sec	1st
CR Stampede	1 min, 28.52 sec	1st




Division: M04		
Name	Final Score	Place
CR Greyhound	1 min, 39.50 sec	DQ-INT



Division: M05		
Name	Final Score	Place
VSU #1	1 min, 35.13 sec	1st



Division: M06		
Name	Final Score	Place
CR Kennedy #2	1 min, 19.62 sec	1st



Division: M07		
Name	Final Score	Place
VSU 4	1 min, 22.63 sec	1st



Athletics/Track and Field

Results Sheets for




 Heat 3

 Division:
 M08

 Name
 Final Score
 Place

 TA - The Flash
 1 min, 1.27 sec
 1st

 CR Cheetah
 1 min, 5.00 sec
 2nd



Division: M09		
Name	Final Score	Place
VSU 6	1 min, 19.40 sec	1st