

2023 Southeast Track & Field Meet

Athletics/Track and Field

Results Sheets for

AT 50M Dash



Divisio	n: 01		
Bib#	Name	Final Score	Place
0	Erickson, Annie Burlington Schools	0 min, 9.50 sec	1st



2023 Southeast Track & Field Meet

Athletics/Track and Field

Results Sheets for

AT 50M Dash

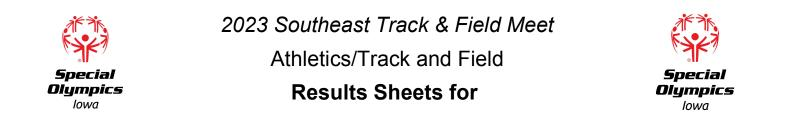


Divisio	Division: 02				
Bib#	Name	Final Score	Place		
0	Chamness, Fayth Hope Fort Madison Schools	0 min, 10.19 sec	1st		





Divisio	n: 03		
Bib#	Name	Final Score	Place
0	Faidley, Abigail Burlington Schools	0 min, 11.37 sec	1st

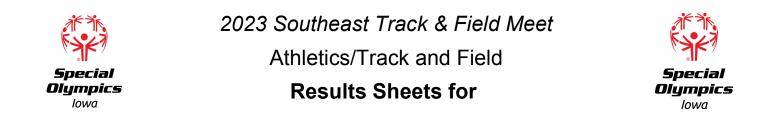


Divisio	Division: 04					
Bib#	Name	Final Score	Place			
0	Hillyer, Mary Burlington Schools	0 min, 13.06 sec	1st			
0	Lowe, Peyton Burlington Schools	0 min, 15.75 sec	2nd			





Divisio	Division: 05				
Bib#	Name	Final Score	Place		
0	Orgovanyi, Dorotea Fairfield Flaming Marshmallows	0 min, 21.41 sec	1st		

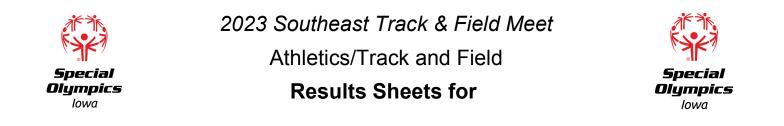


Divisio	Division: 06						
Bib#	Name	Final Score	Place				
0	Wymore, Morgan Burlington Schools	0 min, 11.53 sec	1st				
0	Belzer, Tabitha Wapello Starbursts	0 min, 12.32 sec	2nd				





Divisio	n: 07		
Bib#	Name	Final Score	Place
0	Dunham, Emeline (Emma) Wapello Starbursts	0 min, 17.37 sec	1st



Divisio	Division: 08					
Bib#	Name	Final Score	Place			
0	Hayes, Ashlynn Fort Madison Schools	0 min, 11.06 sec	1st			
0	Boecker, Bailey Burlington Midwest Magic Adult	0 min, 11.19 sec	2nd			





Divisio	n: 09		
Bib#	Name	Final Score	Place
0	Rittler, Jena Burlington Midwest Magic Adult	0 min, 16.16 sec	1st





Divisio	n: 10		
Bib#	Name	Final Score	Place
0	Rayburn, Nicole Burlington Midwest Magic Adult	0 min, 15.87 sec	1st





Divisio	n: 11		
Bib#	Name	Final Score	Place
0	Mather, Nancy Ottumwa Bulldogs	0 min, 11.19 sec	1st



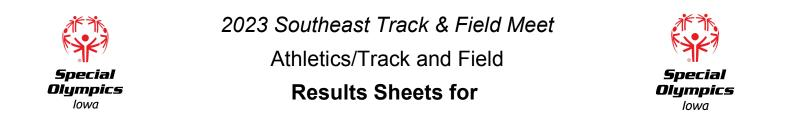


Divisio	n: 12		
Bib#	Name	Final Score	Place
0	Lowry, Betty Oskaloosa Special Olympics	0 min, 13.97 sec	1st





Divisio	n: 13		
Bib#	Name	Final Score	Place
0	Faidley, Rhet Burlington Schools	0 min, 9.47 sec	1st



Division: 14					
Bib#	Name	Final Score	Place		
0	Vantiger, Nolan Wapello Starbursts	0 min, 12.40 sec	1st		
0	Van Wyk, Coy Wapello Starbursts	0 min, 15.41 sec	2nd		



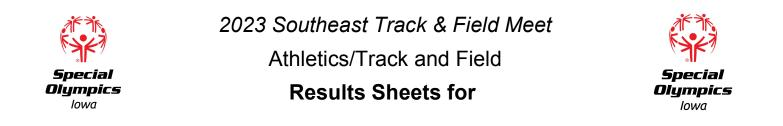


Divisio	n: 15		
Bib#	Name	Final Score	Place
0	Donlan, Terran Burlington Schools	0 min, 22.15 sec	1st

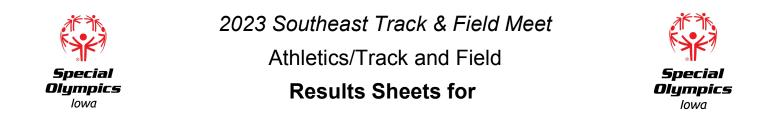




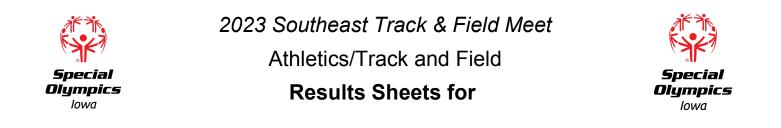
Divisio	n: 16		
Bib#	Name	Final Score	Place
0	Burk, Eli Fort Madison Schools	0 min, 14.40 sec	1st



Division: 17					
Bib#	Name	Final Score	Place		
0	Berges, Memphis Burlington Schools	0 min, 7.94 sec	1st		
0	Stanford, Gage Wapello Starbursts	0 min, 8.50 sec	2nd		



Divisio	Division: 18					
Bib#	Name	Final Score	Place			
0	Chamness, Trent Jay Fort Madison Schools	0 min, 7.06 sec	1st			
0	Bernhardt, Wyatt Fort Madison Schools	0 min, 8.55 sec	2nd			

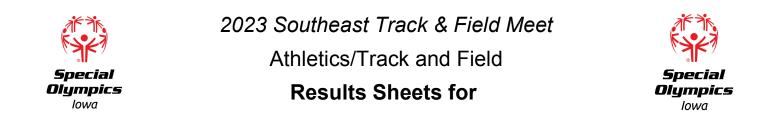


Divisio	n: 19		
Bib#	Name	Final Score	Place
0	Kemp, Quenton Burlington Schools	0 min, 10.47 sec	1st
0	Erickson, Chance Burlington Schools	0 min, 11.38 sec	2nd
0	Donlan, Jack Edward Nickolas Burlington Schools	0 min, 12.40 sec	3rd





Divisio	n: 20		
Bib#	Name	Final Score	Place
0	Rollins, Keaton Burlington Schools	0 min, 8.38 sec	1st



Divisio	n: 21		
Bib#	Name	Final Score	Place
0	Walljasper, Lucas Fort Madison Schools	0 min, 9.00 sec	1st
0	Jaime Garcia, Ismael Ottumwa Bulldogs	0 min, 12.66 sec	2nd
0	Wasson, Joshua (Jj) John Burlington Schools	0 min, 12.93 sec	3rd



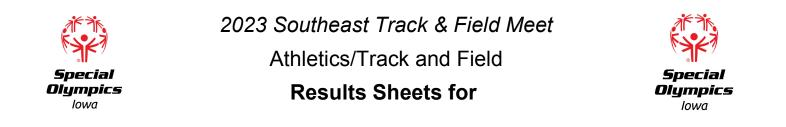


Divisio	n: 22		
Bib#	Name	Final Score	Place
0	Knickerbocker, Andrew Burlington Midwest Magic Adult	0 min, 8.06 sec	1st





Divisio	n: 25		
Bib#	Name	Final Score	Place
0	Raines, Jeremiah (JD) Ottumwa Bulldogs	0 min, 15.60 sec	1st



Division: 26				
Bib#	Name	Final Score	Place	
0	Chilcote, Matt Oskaloosa Special Olympics	0 min, 7.60 sec	1st	
0	Creech, Travis Ottumwa Bulldogs	0 min, 13.53 sec	2nd	
0	Boyd, David Oskaloosa Special Olympics	0 min, 14.65 sec	3rd	





Divisio	n: 27		
Bib#	Name	Final Score	Place
0	Boggs, Charlie Ottumwa Bulldogs	0 min, 23.34 sec	1st





Divisio	n: 28		
Bib#	Name	Final Score	Place
0	VanderHorst, Randy Ottumwa Bulldogs	0 min, 11.25 sec	1st





Divisio	n: 29		
Bib#	Name	Final Score	Place
0	Kester, Brian Burlington Midwest Magic Adult	0 min, 13.84 sec	1st



2023 Southeast Track & Field Meet

Athletics/Track and Field Results Sheets for





Divisio	n: 01		
Bib#	Name	Final Score	Place
0	Conrad, Violet Sigourney Schools	0 min, 31.19 sec	1st



2023 Southeast Track & Field Meet

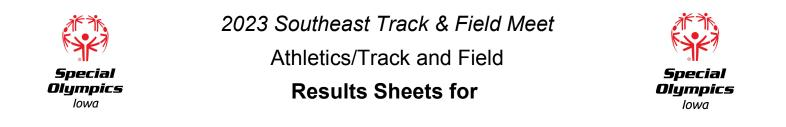
Athletics/Track and Field



Results Sheets for

AT 100M Dash

Divisio	Division: 02					
Bib#	Name	Final Score	Place			
0	Shepherd, Jessica June Ottumwa Bulldogs	0 min, 18.57 sec	1st			
0	Farmer, Makenna Oskaloosa Special Olympics	0 min, 19.75 sec	2nd			



Divisic	Division: 03					
Bib#	Name	Final Score	Place			
0	Belzer, Tabitha Wapello Starbursts	0 min, 26.75 sec	1st			
0	Hallgren, Jaime Ottumwa Bulldogs	0 min, 28.47 sec	2nd			





Divisio	n: 04		
Bib#	Name	Final Score	Place
0	Dunham, Emeline (Emma) Wapello Starbursts	0 min, 33.56 sec	1st



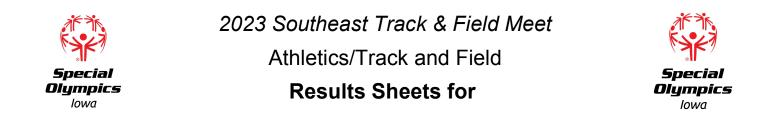


Divisio	n: 05		
Bib#	Name	Final Score	Place
0	Groenenboom, Anna Oskaloosa Special Olympics	0 min, 24.34 sec	1st





Divisio	n: 06		
Bib#	Name	Final Score	Place
0	VanDonselaar, Brianna Oskaloosa Special Olympics	0 min, 24.00 sec	1st



Divisio	Division: 07					
Bib#	Name	Final Score	Place			
0	Mather, Nancy Ottumwa Bulldogs	0 min, 21.37 sec	1st			
0	Fuhrer, Sarah Burlington Midwest Magic Adult	0 min, 23.69 sec	2nd			



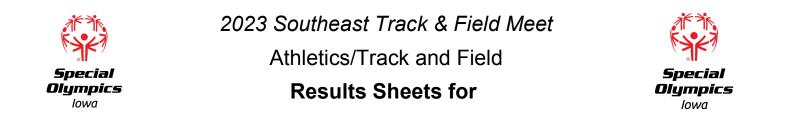


Divisio	n: 08		
Bib#	Name	Final Score	Place
0	Strait, Tania Burlington Midwest Magic Adult	0 min, 42.12 sec	1st






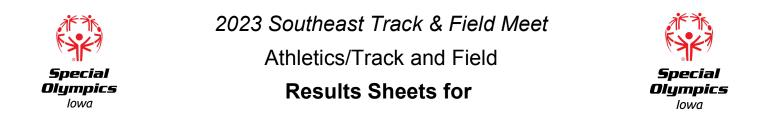
Divisio	n: 09		
Bib#	Name	Final Score	Place
0	Lucus, Jacob Sigourney Schools	0 min, 20.15 sec	1st



Division: 10					
Bib#	Name	Final Score	Place		
0	Starks, Anthony Fort Madison Schools	0 min, 24.34 sec	1st		
0	Vantiger, Nolan Wapello Starbursts	0 min, 27.62 sec	2nd		



Divisio	Division: 11				
Bib#	Name	Final Score	Place		
0	Stanford, Gage Wapello Starbursts	0 min, 17.06 sec	1st		
0	Jones, Ian Fairfield Flaming Marshmallows	0 min, 29.91 sec	2nd		

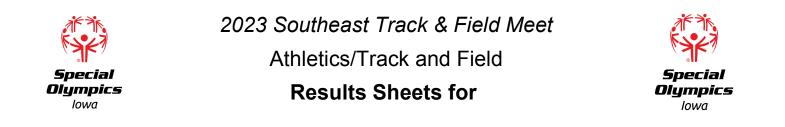


Divisio	n: 12		
Bib#	Name	Final Score	Place
0	Cable, Adrian Burlington Schools	0 min, 16.75 sec	1st
0	Brissee, Jacob Sigourney Schools	0 min, 17.37 sec	2nd
0	Howell, Riley Fort Madison Schools	0 min, 17.91 sec	3rd
0	Stout, Shawn Sigourney Schools	0 min, 22.22 sec	4th






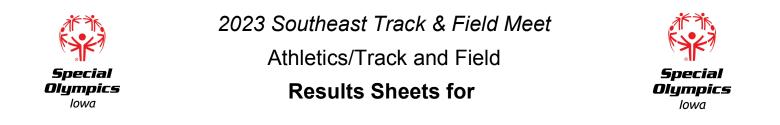
Divisio	n: 13		
Bib#	Name	Final Score	Place
0	Boorman, Atticus Sigourney Schools	0 min, 29.94 sec	1st



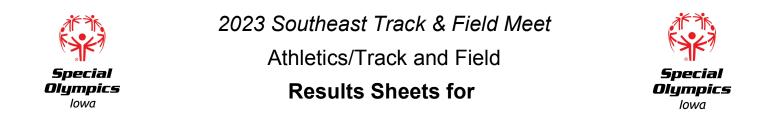
Divisic	n: 14		
Bib#	Name	Final Score	Place
0	Perez, Mateo Burlington Midwest Magic Adult	0 min, 16.66 sec	1st
0	Hillyer, Jamie Sylvester Burlington Schools	0 min, 17.56 sec	2nd
0	Groenendyk, Trey Oskaloosa Special Olympics	0 min, 19.84 sec	3rd



Divisio	n: 15		
Bib#	Name	Final Score	Place
0	Allman, Brody Oskaloosa Special Olympics	0 min, 18.56 sec	1st
0	Houghton, Phillip Lamar Burlington Midwest Magic Adult	0 min, 23.72 sec	2nd
0	Doane, Toby Sigourney Schools	0 min, 24.24 sec	3rd



Divisio	n: 16		
Bib#	Name	Final Score	Place
0	Freitag, Raymond Fort Madison Schools	0 min, 16.47 sec	1st
0	Albright, Austin Oskaloosa Special Olympics	0 min, 18.18 sec	2nd
0	Haney, Cole Oskaloosa Special Olympics	0 min, 21.81 sec	3rd

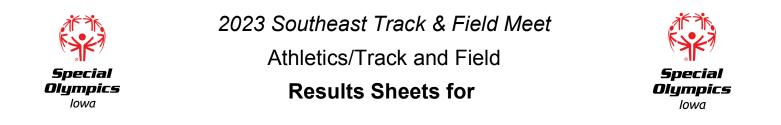


Divisio	n: 17		
Bib#	Name	Final Score	Place
0	Keck, Stephen (Steve) Burlington Midwest Magic Adult	0 min, 17.35 sec	1st
0	Metzger, Harry Ottumwa Bulldogs	0 min, 21.19 sec	2nd
0	Thurman, Jordan Oskaloosa Special Olympics	0 min, 25.82 sec	3rd





Divisio		Final Casua	-
Bib#	Name	Final Score	Place
0	Sveback, William (Billy) Fort Madison Schools	0 min, 16.16 sec	1st
0	Kamp, Matthew Burlington Midwest Magic Adult	0 min, 19.22 sec	2nd
0	Eaglefeather, Terrence Oskaloosa Special Olympics	0 min, 20.28 sec	3rd
0	Smith, Christian Ottumwa Bulldogs	0 min, 20.72 sec	4th
0	Smith, Dakin Ottumwa Bulldogs	0 min, 22.30 sec	5th
0	Crossett, Michael Ottumwa Bulldogs	0 min, 22.50 sec	6th
0	Groenenboom, Jason Oskaloosa Special Olympics	0 min, 23.75 sec	7th



Divisio	n: 20		
Bib#	Name	Final Score	Place
0	Doty, Kevin Burlington Midwest Magic Adult	0 min, 22.31 sec	1st
0	Jacob, James Burlington Midwest Magic Adult	0 min, 26.34 sec	2nd
0	Luetger, Eric Burlington Midwest Magic Adult	0 min, 27.28 sec	3rd





Divisio	n: 21		
Bib#	Name	Final Score	Place
0	Coakley, Terrence (Terry) Burlington Midwest Magic Adult	0 min, 22.91 sec	1st





Divisio	n: 22		
Bib#	Name	Final Score	Place
0	Riley, Marvin Burlington Midwest Magic Adult	0 min, 30.78 sec	1st



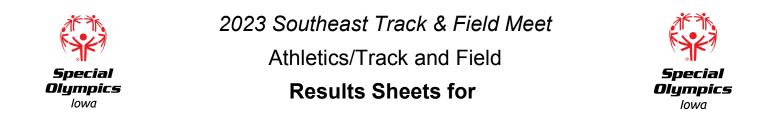
Athletics/Track and Field



Results Sheets for

AT 100M Walk

Divisio	Division: 1					
Bib#	Name	Final Score	Place			
0	Engelhoven, Katie Oskaloosa Special Olympics	0 min, 45.69 sec	1st			
0	Schierbrock, Sarah Rose Fort Madison Schools	0 min, 46.06 sec	2nd			



Division: 2				
Bib#	Name	Final Score	Place	
0	Cram, Samantha Fort Madison Schools	0 min, 44.16 sec	1st	
0	Burk, Krisha Fort Madison Schools	0 min, 44.81 sec	2nd	
0	Van Der Veer, Sheila Oskaloosa Special Olympics	0 min, 57.91 sec	3rd	





Divisio	n: 4		
Bib#	Name	Final Score	Place
0	Cook, Brenton Fort Madison Schools	0 min, 45.19 sec	1st





Divisio	n: 5		
Bib#	Name	Final Score	Place
0	Benge, Skyler Fort Madison Schools	0 min, 47.41 sec	1st





Divisio	Division: 6				
Bib#	Name	Final Score	Place		
0	Ballard, Marty Oskaloosa Special Olympics	0 min, 30.10 sec	DQ		



Athletics/Track and Field Results Sheets for

AT 200M Dash



Divisio	n: M1		
Bib#	Name	Final Score	Place
0	Newton, Jacob Fort Madison Schools	0 min, 40.62 sec	1st



Athletics/Track and Field Results Sheets for





Divisio	n: M2		
Bib#	Name	Final Score	Place
0	Benge, Nathan Fort Madison Schools	0 min, 30.21 sec	1st



Athletics/Track and Field



Results Sheets for

AT 400M Dash

Divisio	Division: F1				
Bib#	Name	Final Score	Place		
0	White, Lana Fairfield Flaming Marshmallows	2 min, 50.78 sec	1st		



Athletics/Track and Field



Results Sheets for

AT 400M Dash

Division	n: F2		
Bib#	Name	Final Score	Place
0	Hanson, Jinni Lynn SE IA Hot Shots	3 min, 15.59 sec	1st





Divisio	n: M1		
Bib#	Name	Final Score	Place
0	Klett, Reese Fairfield Flaming Marshmallows	1 min, 49.51 sec	1st





Divisio	Division: M2				
Bib#	Name	Final Score	Place		
0	Putnam, Cannon Fairfield Flaming Marshmallows	2 min, 6.18 sec	1st		





Divisio	n: M3		
Bib#	Name	Final Score	Place
0	Robinson, Ross SE IA Hot Shots	3 min, 51.59 sec	1st



Athletics/Track and Field



Results Sheets for

AT 800M Run

Division: F1					
Bib#	Name	Final Score	Place		
0	Galindo, Keera Ottumwa Bulldogs	4 min, 8.06 sec	1st		
0	Meislahn, Alexis Oskaloosa Special Olympics	0 min, 20.22 sec	1st		



Athletics/Track and Field Results Sheets for

AT 25M Walk



Divisio	n: M1		
Bib#	Name	Final Score	Place
0	Headley, Michael Ottumwa Bulldogs	2 min, 25.03 sec	1st





Divisio	n: M2		
Bib#	Name	Final Score	Place
0	Kline, Jason Oskaloosa Special Olympics	0 min, 16.38 sec	1st





Divisio	n: M3		
Bib#	Name	Final Score	Place
0	Northway, Jim Oskaloosa Special Olympics	0 min, 10.41 sec	1st





Divisio	n: M4		
Bib#	Name	Final Score	Place
0	VerSchuure, David Oskaloosa Special Olympics	0 min, 10.27 sec	1st



Results Sheets for

AT 50M Walk



Divisio	n: 01		
Bib#	Name	Final Score	Place
0	Stark, Bayley Fort Madison Schools	0 min, 32.13 sec	1st



Results Sheets for

AT 50M Walk



Divisio	n: 02		
Bib#	Name	Final Score	Place
0	Bessine, Chloe Burlington Schools	0 min, 33.44 sec	1st





Divisio	n: 03		
Bib#	Name	Final Score	Place
0	Flynn, Paige Ottumwa Bulldogs		DQ





Divisio	n: 04		
Bib#	Name	Final Score	Place
0	Eskew, Janelle Ottumwa Bulldogs	0 min, 24.25 sec	1st



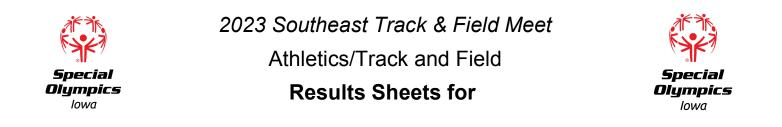


Divisio	n: 05		
Bib#	Name	Final Score	Place
0	Parker, Elizabeth (Lizzie) Oskaloosa Special Olympics	0 min, 22.97 sec	1st

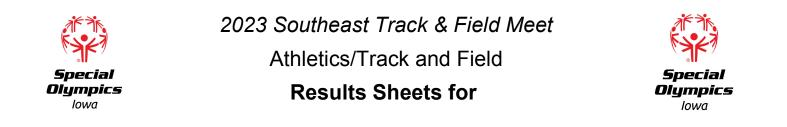





Divisio	on: 06		
Bib#	Name	Final Score	Place
0	Spence, Margaret (Maggie) Burlington Midwest Magic Adult	0 min, 27.84 sec	1st



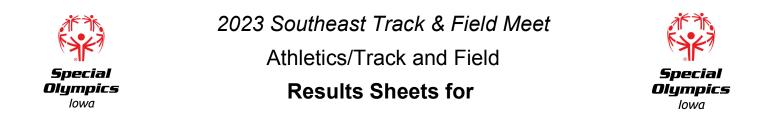
Divisic	n: 07		
Bib#	Name	Final Score	Place
0	Weiss, Mary Ottumwa Bulldogs	0 min, 18.00 sec	1st
0	Dawson, Nancy Fort Madison Schools	0 min, 22.31 sec	2nd
0	Stinson, Kari Burlington Midwest Magic Adult	0 min, 24.56 sec	3rd



Divisio	n: 08		
Bib#	Name	Final Score	Place
0	Nelson, Rhyan Burlington Midwest Magic Adult	0 min, 20.90 sec	1st
0	Coy, Alaundra (Ali) Oskaloosa Special Olympics	0 min, 21.62 sec	2nd
0	Holtkamp, Kasse Burlington Midwest Magic Adult	0 min, 21.69 sec	3rd



Divisic	on: 09		
Bib#	Name	Final Score	Place
0	Mead, Darci Burlington Midwest Magic Adult	0 min, 26.94 sec	1st
0	Warner, Christina Fort Madison Schools	0 min, 30.59 sec	2nd
0	Buckles, Jolene Burlington Midwest Magic Adult	0 min, 47.62 sec	3rd



Divisio	on: 10		
Bib#	Name	Final Score	Place
0	Magnuson, Regina Burlington Midwest Magic Adult	0 min, 25.81 sec	1st
0	Wheeler, Mary Burlington Midwest Magic Adult	0 min, 30.69 sec	2nd
0	Davis, Amy Burlington Midwest Magic Adult	0 min, 35.31 sec	3rd



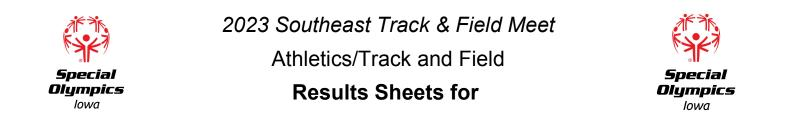


Divisio	n: 11		
Bib#	Name	Final Score	Place
0	Jones, Jennifer "Jill" Oskaloosa Special Olympics	0 min, 33.25 sec	1st





Divisio	n: 13		
Bib#	Name	Final Score	Place
0	Stephens, Joseph E Fort Madison Schools	0 min, 25.69 sec	1st




Divisic	n: 14		
Bib#	Name	Final Score	Place
0	Coffman, Jacob Fort Madison Schools	0 min, 24.87 sec	1st
0	Miller, Jimmy Dean Oskaloosa Special Olympics	0 min, 26.56 sec	2nd







Divisio	n: 15		
Bib#	Name	Final Score	Place
0	Keep, Ryan Oskaloosa Special Olympics	0 min, 17.53 sec	1st
0	Allison, Daniel Oskaloosa Special Olympics	0 min, 18.62 sec	2nd
0	Balzer, Jacob Fort Madison Schools	0 min, 19.75 sec	3rd
0	Clingman, Collins Ottumwa Bulldogs	0 min, 22.22 sec	4th



Divisio	n: 16		
Bib#	Name	Final Score	Place
0	Jennings Jr, Richard Fort Madison Schools	0 min, 22.13 sec	DQ
0	McFarland, Austin Burlington Midwest Magic Adult	0 min, 19.19 sec	DQ



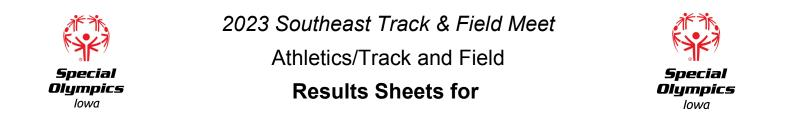


Divisio	n: 17		
Bib#	Name	Final Score	Place
0	Fuhrer, Michael Burlington Midwest Magic Adult	0 min, 31.97 sec	1st





Divisio	n: 18		
Bib#	Name	Final Score	Place
0	Dawson, Larry Fort Madison Schools	0 min, 18.94 sec	1st



Divisic	n: 19		
Bib#	Name	Final Score	Place
0	Sells, Robert Burlington Midwest Magic Adult	0 min, 18.47 sec	1st
0	Nylin, Robert Burlington Midwest Magic Adult	0 min, 26.68 sec	2nd







Divisio	n: 20		
Bib#	Name	Final Score	Place
0	Edwards, Michael (Mike) Burlington Midwest Magic Adult	0 min, 21.28 sec	1st
0	Ealey, Kris Burlington Midwest Magic Adult	0 min, 29.19 sec	2nd
0	Lee, Kelly Burlington Midwest Magic Adult	0 min, 52.15 sec	3rd
0	Stevens, Rex Burlington Midwest Magic Adult	0 min, 25.00 sec	DQ





Divisio	n: 21		
Bib#	Name	Final Score	Place
0	York, Harold Burlington Midwest Magic Adult	0 min, 22.66 sec	1st



Athletics/Track and Field

Results Sheets for



AT Mini Javelin 300gr Female / Male 8-15

Divisic			
Bib#	Name	Final Score	Place
0	Hallgren, Jaime Ottumwa Bulldogs	5m, 67.00cm	1st



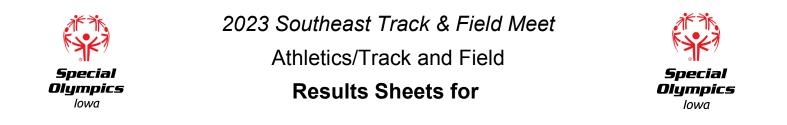
Athletics/Track and Field



Results Sheets for

AT Mini Javelin 300gr Female / Male 8-15

Divisio	n: F2		
Bib#	Name	Final Score	Place
0	Shepherd, Jessica June Ottumwa Bulldogs	8m, 31.00cm	1st
0	Flynn, Paige Ottumwa Bulldogs	6m, 94.00cm	2nd



Divisio	Division: F3					
Bib#	Name	Final Score	Place			
0	VanDonselaar, Brianna Oskaloosa Special Olympics	5m, 73.00cm	1st			
0	Hanson, Jinni Lynn SE IA Hot Shots	5m, 67.00cm	2nd			





Divisio	n: F4		
Bib#	Name	Final Score	Place
0	Boecker, Bailey Burlington Midwest Magic Adult	9m, 6.00cm	1st





Divisio	n: F5		
Bib#	Name	Final Score	Place
0	Nelson, Rhyan Burlington Midwest Magic Adult	4m, 80.00cm	1st





Divisio	n: F6		
Bib#	Name	Final Score	Place
0	Strait, Tania Burlington Midwest Magic Adult	2m, 8.00cm	1st





Divisio	n: F7		
Bib#	Name	Final Score	Place
0	Lowry, Betty Oskaloosa Special Olympics	10m, 30.00cm	1st





Divisio	n: M1		
Bib#	Name	Final Score	Place
0	Howell, Riley Fort Madison Schools	6m, 44.00cm	1st



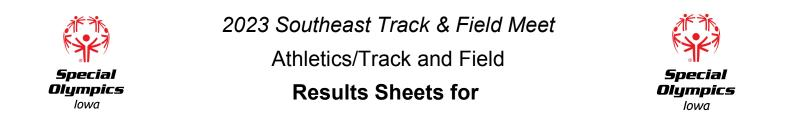
Athletics/Track and Field



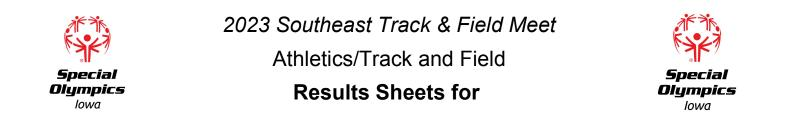
Results Sheets for

AT Mini Javelin 400gr Men

Divisio	on: M01		
Bib#	Name	Final Score	Place
0	Freitag, Raymond Fort Madison Schools	13m, 12.00cm	1st
0	Benge, Skyler Fort Madison Schools	10m, 8.00cm	2nd
0	Keck, Stephen (Steve) Burlington Midwest Magic Adult	8m, 88.00cm	3rd
0	Robinson, Ross SE IA Hot Shots	7m, 37.00cm	4th



Divisio	on: M02		
Bib#	Name	Final Score	Place
0	Coffman, Jacob Fort Madison Schools	17m, 92.00cm	1st
0	Miller, Jimmy Dean Oskaloosa Special Olympics	9m, 30.00cm	2nd



Divisic	Division: M03					
Bib#	Name	Final Score	Place			
0	Thurman, Jordan Oskaloosa Special Olympics	12m, 12.00cm	1st			
0	Haney, Cole Oskaloosa Special Olympics	11m, 67.00cm	2nd			



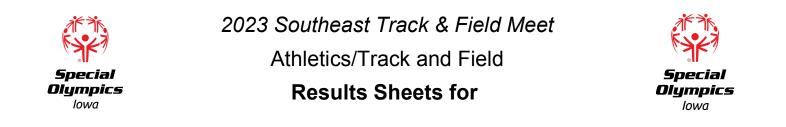


Divisio	n: M04		
Bib#	Name	Final Score	Place
0	Jacob, James Burlington Midwest Magic Adult	5m, 63.00cm	1st





Divisio	n: M05		
Bib#	Name	Final Score	Place
0	Balzer, Jacob Fort Madison Schools	12m, 8.00cm	1st



Divisic	n: M06		
Bib#	Name	Final Score	Place
0	Boyd, David Oskaloosa Special Olympics	7m, 11.00cm	1st
0	Luetger, Eric Burlington Midwest Magic Adult	6m, 34.00cm	2nd



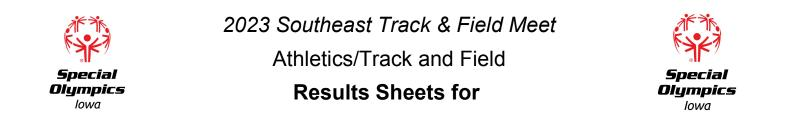


Divisio	n: M07		
Bib#	Name	Final Score	Place
0	Groenenboom, Jason Oskaloosa Special Olympics	7m, 68.00cm	1st

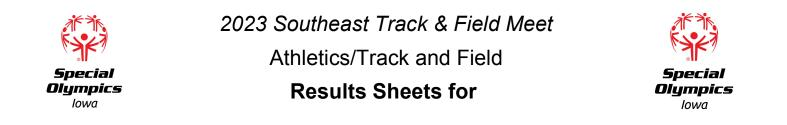




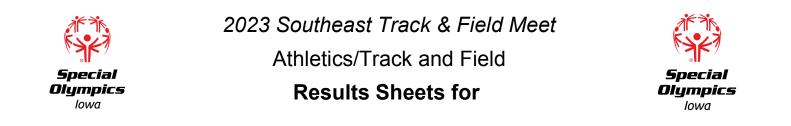
Divisio	n: M08		
Bib#	Name	Final Score	Place
0	Allison, Daniel Oskaloosa Special Olympics	12m, 65.00cm	1st



Divisio	on: M09		
Bib#	Name	Final Score	Place
0	Eaglefeather, Terrence Oskaloosa Special Olympics	18m, 27.00cm	1st
0	Clingman, Collins Ottumwa Bulldogs	7m, 86.00cm	2nd



Division: M10					
Bib#	Name	Final Score	Place		
0	Smith, Christian Ottumwa Bulldogs	7m, 51.00cm	1st		
0	Creech, Travis Ottumwa Bulldogs	7m, 37.00cm	2nd		

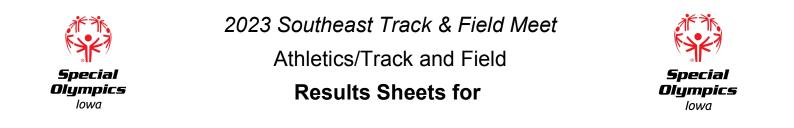


Divisio	n: M11		
Bib#	Name	Final Score	Place
0	Ealey, Kris Burlington Midwest Magic Adult	10m, 35.00cm	1st
0	Kester, Brian Burlington Midwest Magic Adult	5m, 64.00cm	2nd





Divisio	n: M12		
Bib#	Name	Final Score	Place
0	Nylin, Robert Burlington Midwest Magic Adult	10m, 64.00cm	1st



Divisio	on: M13		
Bib#	Name	Final Score	Place
0	VerSchuure, David Oskaloosa Special Olympics	10m, 76.00cm	1st
0	VanderHorst, Randy Ottumwa Bulldogs	8m, 17.00cm	2nd



Athletics/Track and Field

Results Sheets for

AT Shotput-Men



Divisio	n: M01		
Bib#	Name	Final Score	Place
0	Perez, Mateo Burlington Midwest Magic Adult	4m, 80.00cm	1st



Athletics/Track and Field

Results Sheets for

AT Shotput-Men



Divisio	n: M02		
Bib#	Name	Final Score	Place
0	Houghton, Phillip Lamar Burlington Midwest Magic Adult	6m, 65.00cm	1st





Divisio	n: M03		
Bib#	Name	Final Score	Place
0	Jaime Garcia, Ismael Ottumwa Bulldogs	3m, 67.00cm	1st





Divisio	n: M04		
Bib#	Name	Final Score	Place
0	Metzger, Harry Ottumwa Bulldogs	6m, 14.00cm	1st





Divisio	n: M05		
Bib#	Name	Final Score	Place
0	Fuhrer, Michael Burlington Midwest Magic Adult	3m, 83.00cm	1st





Divisio	n: M06		
Bib#	Name	Final Score	Place
0	Fullenkamp, Jacob Burlington Midwest Magic Adult	9m, 94.00cm	1st





Divisio	n: M07		
Bib#	Name	Final Score	Place
0	Smith, Dakin Ottumwa Bulldogs	4m, 94.00cm	1st





Divisio	n: M08		
Bib#	Name	Final Score	Place
0	Raines, Jeremiah (JD) Ottumwa Bulldogs	5m, 34.00cm	1st





Divisio	n: M09		
Bib#	Name	Final Score	Place
0	Coakley, Terrence (Terry) Burlington Midwest Magic Adult	5m, 58.00cm	1st





Divisio	n: M10		
Bib#	Name	Final Score	Place
0	Riley, Marvin Burlington Midwest Magic Adult	3m, 69.00cm	1st



2023 Southeast Track & Field Meet

Athletics/Track and Field

Results Sheets for

AT Shotput-Women



Divisio	n: F1		
Bib#	Name	Final Score	Place
0	Spence, Margaret (Maggie) Burlington Midwest Magic Adult	3m, 32.00cm	1st



2023 Southeast Track & Field Meet

Athletics/Track and Field

Results Sheets for

AT Shotput-Women



Divisio	n: F2		
Bib#	Name	Final Score	Place
0	Galindo, Keera Ottumwa Bulldogs	5m, 0.00cm	1st





Divisio	n: F3		
Bib#	Name	Final Score	Place
0	Fuhrer, Sarah Burlington Midwest Magic Adult	4m, 4.00cm	1st





Divisio	n: F4		
Bib#	Name	Final Score	Place
0	Weiss, Mary Ottumwa Bulldogs	6m, 84.00cm	1st



2023 Southeast Track & Field Meet

Athletics/Track and Field



Results Sheets for

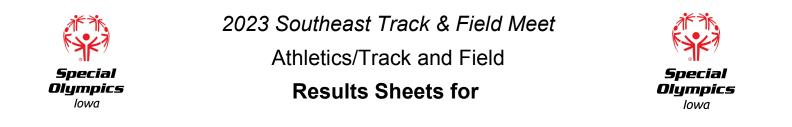
AT Softball Throw

Divisio	Division: F01					
Bib#	Name	Final Score	Place			
0	Miller, Juliette Fort Madison Schools	5m, 40.00cm	1st			
0	Stark, Bayley Fort Madison Schools	4m, 87.00cm	2nd			





Divisio	n: F02		
Bib#	Name	Final Score	Place
0	Erickson, Annie Burlington Schools	16m, 59.00cm	1st




Division: F03					
Bib#	Name	Final Score	Place		
0	Orgovanyi, Dorotea Fairfield Flaming Marshmallows	5m, 53.00cm	1st		
0	Lowe, Peyton Burlington Schools	3m, 39.00cm	2nd		





Divisio	n: F04		
Bib#	Name	Final Score	Place
0	Bessine, Chloe Burlington Schools	12m, 95.00cm	1st



Divisic	on: F05		
Bib#	Name	Final Score	Place
0	Hillyer, Mary Burlington Schools	12m, 56.00cm	1st
0	White, Lana Fairfield Flaming Marshmallows	8m, 82.00cm	2nd
0	Faidley, Abigail Burlington Schools	8m, 65.00cm	3rd





Divisio	n: F06		
Bib#	Name	Final Score	Place
0	Conrad, Violet Sigourney Schools	11m, 98.00cm	1st





Divisio	n: F07		
Bib#	Name	Final Score	Place
0	Chamness, Fayth Hope Fort Madison Schools	18m, 90.00cm	1st



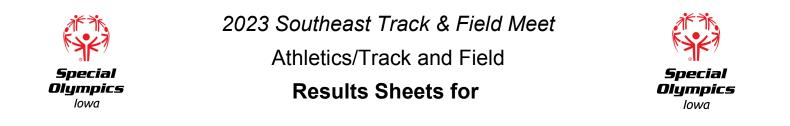


Divisio	Division: F08				
Bib#	Name	Final Score	Place		
0	Wymore, Morgan Burlington Schools	10m, 74.00cm	1st		





Divisio	n: F09		
Bib#	Name	Final Score	Place
0	Eskew, Janelle Ottumwa Bulldogs	5m, 66.00cm	1st



Divisio	on: F10		
Bib#	Name	Final Score	Place
0	Rittler, Jena Burlington Midwest Magic Adult	9m, 59.00cm	1st
0	Engelhoven, Katie Oskaloosa Special Olympics	8m, 7.00cm	2nd





Divisio	n: F11		
Bib#	Name	Final Score	Place
0	Meislahn, Alexis Oskaloosa Special Olympics	10m, 16.00cm	1st





Divisio	n: F12		
Bib#	Name	Final Score	Place
0	Hayes, Ashlynn Fort Madison Schools	16m, 49.00cm	1st



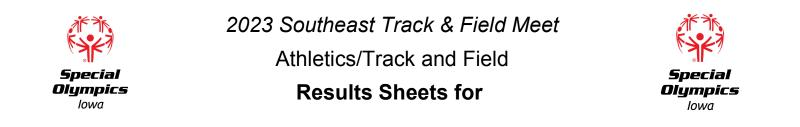


Divisio	n: F13		
Bib#	Name	Final Score	Place
0	Groenenboom, Anna Oskaloosa Special Olympics	18m, 66.00cm	1st





Divisio	n: F14		
Bib#	Name	Final Score	Place
0	Stinson, Kari Burlington Midwest Magic Adult	5m, 44.00cm	1st

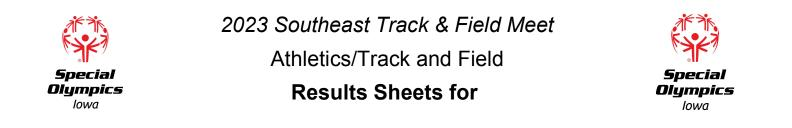


Divisio	n: F15		
Bib#	Name	Final Score	Place
0	Mead, Darci Burlington Midwest Magic Adult	11m, 3.00cm	1st
0	Van Der Veer, Sheila Oskaloosa Special Olympics	7m, 9.00cm	2nd





Divisio	on: F16		
Bib#	Name	Final Score	Place
0	Dawson, Nancy Fort Madison Schools	13m, 47.00cm	1st
0	Warner, Christina Fort Madison Schools	8m, 99.00cm	2nd
0	Dawson, Stephanie Fort Madison Schools	8m, 47.00cm	3rd
0	Burk, Krisha Fort Madison Schools	7m, 63.00cm	4th
0	Buckles, Jolene Burlington Midwest Magic Adult	6m, 7.00cm	5th



Divisic	n: F17		
Bib#	Name	Final Score	Place
0	Holtkamp, Kasse Burlington Midwest Magic Adult	14m, 83.00cm	1st
0	Coy, Alaundra (Ali) Oskaloosa Special Olympics	14m, 68.00cm	2nd
0	Rayburn, Nicole Burlington Midwest Magic Adult	13m, 51.00cm	3rd





Divisio	n: F18		
Bib#	Name	Final Score	Place
0	Cram, Samantha Fort Madison Schools	18m, 78.00cm	1st






Divisio	n: F19		
Bib#	Name	Final Score	Place
0	Wheeler, Mary Burlington Midwest Magic Adult	4m, 11.00cm	1st





Divisio	n: F20		
Bib#	Name	Final Score	Place
0	Davis, Amy Burlington Midwest Magic Adult	7m, 99.00cm	1st



Divisic	n: F21		
Bib#	Name	Final Score	Place
0	Jones, Jennifer "Jill" Oskaloosa Special Olympics	9m, 0.00cm	1st
0	Magnuson, Regina Burlington Midwest Magic Adult	8m, 19.00cm	2nd



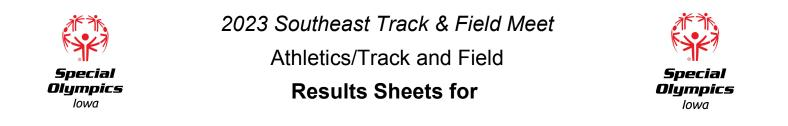


Divisio	n: M01		
Bib#	Name	Final Score	Place
0	Donlan, Terran Burlington Schools	4m, 50.00cm	1st

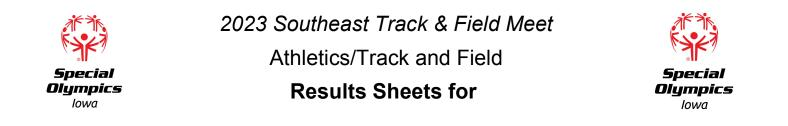




Divisio	n: M02		
Bib#	Name	Final Score	Place
0	Faidley, Rhet Burlington Schools	7m, 65.00cm	1st



Divisio	n: M03		
Bib#	Name	Final Score	Place
0	Starks, Anthony Fort Madison Schools	8m, 13.00cm	1st
0	Van Wyk, Coy Wapello Starbursts	7m, 80.00cm	2nd

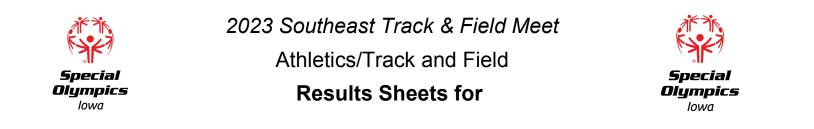


Divisic	Division: M04					
Bib#	Name	Final Score	Place			
0	Newton, Jacob Fort Madison Schools	20m, 71.00cm	1st			
0	Klett, Reese Fairfield Flaming Marshmallows	12m, 28.00cm	2nd			

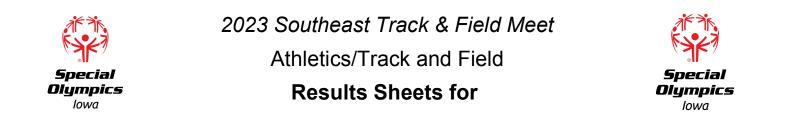




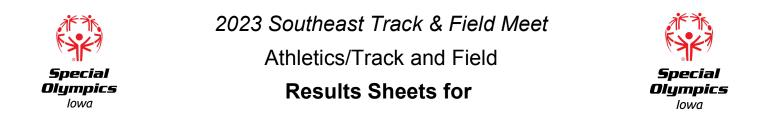
Divisio	n: M05		
Bib#	Name	Final Score	Place
0	Lucus, Jacob Sigourney Schools	15m, 96.00cm	1st



Divisic	on: M06		
Bib#	Name	Final Score	Place
0	Jones, Ian Fairfield Flaming Marshmallows	14m, 80.00cm	1st
0	Erickson, Chance Burlington Schools	14m, 46.00cm	2nd
0	Donlan, Jack Edward Nickolas Burlington Schools	10m, 40.00cm	3rd



Divisio	n: M07		
Bib#	Name	Final Score	Place
0	Brissee, Jacob Sigourney Schools	19m, 16.00cm	1st
0	Kemp, Quenton Burlington Schools	13m, 6.00cm	2nd
0	Stout, Shawn	12m, 92.00cm	3rd



Divisio	n: M08		
Bib#	Name	Final Score	Place
0	Bernhardt, Wyatt Fort Madison Schools	28m, 30.00cm	1st
0	Cable, Adrian Burlington Schools	26m, 8.00cm	2nd
0	Berges, Memphis Burlington Schools	23m, 4.00cm	3rd
0	Boorman, Atticus Sigourney Schools	15m, 20.00cm	4th



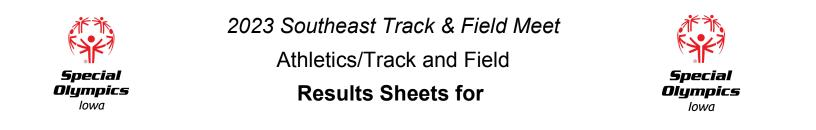


Divisio	n: M09		
Bib#	Name	Final Score	Place
0	Putnam, Cannon Fairfield Flaming Marshmallows	10m, 66.00cm	1st






Divisio	n: M10		
Bib#	Name	Final Score	Place
0	Cook, Brenton Fort Madison Schools	19m, 3.00cm	1st



Divisio	n: M11		
Bib#	Name	Final Score	Place
0	Groenendyk, Trey Oskaloosa Special Olympics	15m, 62.00cm	1st
0	Doane, Toby Sigourney Schools	14m, 50.00cm	2nd
0	Wasson, Joshua (Jj) John Burlington Schools	13m, 7.00cm	3rd



Divisio	Division: M12					
Bib#	Name	Final Score	Place			
0	Rollins, Keaton Burlington Schools	27m, 2.00cm	1st			
0	Hillyer, Jamie Sylvester Burlington Schools	18m, 56.00cm	2nd			





Divisio	n: M14		
Bib#	Name	Final Score	Place
0	Knickerbocker, Andrew Burlington Midwest Magic Adult	24m, 10.00cm	1st





Divisio	n: M15		
Bib#	Name	Final Score	Place
0	Stephens, Joseph E Fort Madison Schools	14m, 10.00cm	1st



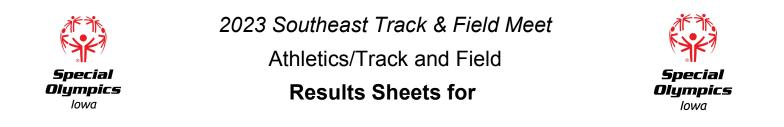


Divisio	n: M16		
Bib#	Name	Final Score	Place
0	Albright, Austin Oskaloosa Special Olympics	34m, 64.00cm	1st

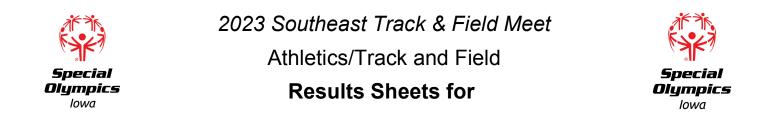




Divisio	n: M17		
Bib#	Name	Final Score	Place
0	Jennings Jr, Richard Fort Madison Schools	9m, 75.00cm	1st



Divisic	on: M18		
Bib#	Name	Final Score	Place
0	Kamp, Matthew Burlington Midwest Magic Adult	17m, 60.00cm	1st
0	McFarland, Austin Burlington Midwest Magic Adult	7m, 22.00cm	2nd
0	Pumphrey, Joshua (Josh) Ottumwa Bulldogs	3m, 77.00cm	3rd



Divisic	n: M19		
Bib#	Name	Final Score	Place
0	Doty, Kevin Burlington Midwest Magic Adult	21m, 4.00cm	1st
0	Kline, Jason Oskaloosa Special Olympics	9m, 55.00cm	2nd
0	Chilcote, Matt Oskaloosa Special Olympics	9m, 20.00cm	3rd





Divisio	n: M20		
Bib#	Name	Final Score	Place
0	Boggs, Charlie Ottumwa Bulldogs	5m, 52.00cm	1st





Divisio	n: M21		
Bib#	Name	Final Score	Place
0	Crossett, Michael Ottumwa Bulldogs	8m, 34.00cm	1st



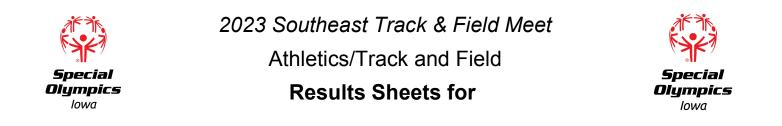


Divisio	n: M22		
Bib#	Name	Final Score	Place
0	Stevens, Rex Burlington Midwest Magic Adult	4m, 70.00cm	1st





Divisio	n: M23		
Bib#	Name	Final Score	Place
0	Edwards, Michael (Mike) Burlington Midwest Magic Adult	5m, 55.00cm	1st



Divisio	on: M24		
Bib#	Name	Final Score	Place
0	York, Harold Burlington Midwest Magic Adult	8m, 44.00cm	1st
0	Sells, Robert Burlington Midwest Magic Adult	7m, 94.00cm	2nd
0	Lee, Kelly Burlington Midwest Magic Adult	6m, 88.00cm	3rd





Divisio	n: M25		
Bib#	Name	Final Score	Place
0	Dawson, Larry Fort Madison Schools	11m, 18.00cm	1st





Divisio	n: M26		
Bib#	Name	Final Score	Place
0	Northway, Jim Oskaloosa Special Olympics	16m, 20.00cm	1st



Athletics/Track and Field

Results Sheets for

AT Standing Long Jump



Divisio	n: F1		
Bib#	Name	Final Score	Place
0	Miller, Juliette Fort Madison Schools	0m, 85.00cm	1st



Athletics/Track and Field

Special Olympics Iowa

Results Sheets for

AT Standing Long Jump

Divisio	n: F2		
Bib#	Name	Final Score	Place
0	Farmer, Makenna Oskaloosa Special Olympics	1m, 62.00cm	1st





Divisio	n: F3		
Bib#	Name	Final Score	Place
0	Schierbrock, Sarah Rose Fort Madison Schools	0m, 73.00cm	1st





Divisio	n: F4		
Bib#	Name	Final Score	Place
0	Parker, Elizabeth (Lizzie) Oskaloosa Special Olympics	1m, 62.00cm	1st





Divisio	n: F5		
Bib#	Name	Final Score	Place
0	Dawson, Stephanie Fort Madison Schools	0m, 70.00cm	1st



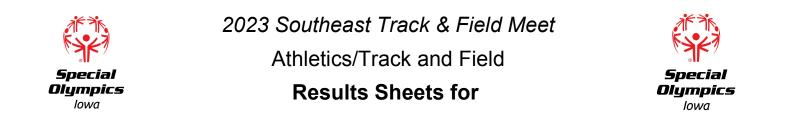


Divisio	n: M1		
Bib#	Name	Final Score	Place
0	Burk, Eli Fort Madison Schools	1m, 24.00cm	1st





Divisio	n: M2		
Bib#	Name	Final Score	Place
0	Chamness, Trent Jay Fort Madison Schools	1m, 95.00cm	1st

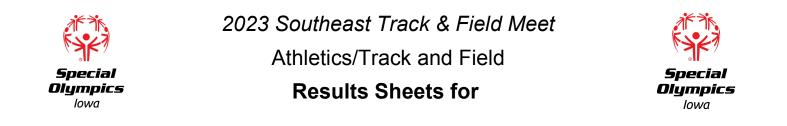


Divisio	n: M3		
Bib#	Name	Final Score	Place
0	Walljasper, Lucas Fort Madison Schools	1m, 75.00cm	1st
0	Allman, Brody Oskaloosa Special Olympics	1m, 71.00cm	2nd





Divisio	n: M4		
Bib#	Name	Final Score	Place
0	Benge, Nathan Fort Madison Schools	1m, 89.00cm	1st



Divisio	n: M5		
Bib#	Name	Final Score	Place
0	Ballard, Marty Oskaloosa Special Olympics	0m, 68.00cm	1st
0	Keep, Ryan Oskaloosa Special Olympics	0m, 59.00cm	2nd





Divisio	n: M6		
Bib#	Name	Final Score	Place
0	Sveback, William (Billy) Fort Madison Schools	1m, 78.00cm	1st



Athletics/Track and Field

Results Sheets for

AT Tennis Ball Throw



Divisio	n: M1		
Bib#	Name	Final Score	Place
0	Headley, Michael Ottumwa Bulldogs	2m, 34.00cm	1st



Athletics/Track and Field

Results Sheets for

AT Tennis Ball Throw



Divisio	n: M3		
Bib#	Name	Final Score	Place
0	Harris, Cody Ottumwa Bulldogs	2m, 34.00cm	1st



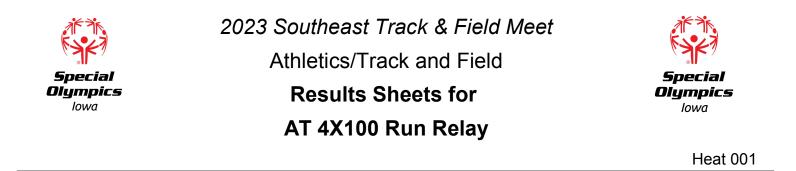
Athletics/Track and Field




Results Sheets for

ATWC 30M Motorized Slalom

Divisior	n: M1		
Bib#	Name	Final Score	Place
0	Harris, Cody Ottumwa Bulldogs	0 min, 20.75 sec	1st



Division: C2		
Name	Final Score	Place
Ft Madison Sr Coed Relay	1 min, 11.09 sec	1st



Division: M1		
Name	Final Score	Place
Ft Madison Jr Male Relay	1 min, 41.00 sec	1st



Results Sheets for



Heat 001

Division:M2NameFinal ScorePlaceFt Madison Sr Male Relay1 min, 7.78 sec1st



Athletics/Track and Field

Results Sheets for

AT 4X100 Race Walk Relay



Heat 001

Division: C1		
Name	Final Score	Place
Ft Madison Sr Coed Walking Relay	3 min, 11.81 sec	1st



Athletics/Track and Field

Results Sheets for

AT 4X100 Race Walk Relay



Heat 001

Division: F1		
Name	Final Score	Place
Ft Madison Sr Female Walking Relay	3 min, 49.28 sec	1st



Results Sheets for



Heat 001

Division: M1		
Name	Final Score	Place
Ft Madison Sr Male Walking Relay	3 min, 23.10 sec	1st