

Athletics/Track and Field

Results Sheets for

AT 50M Dash



Divisio	n: F_8-11_1		
Bib#	Name	Final Score	Place
0	Stegmann, Haley Morman Trail Saints	0 min, 13.25 sec	1st



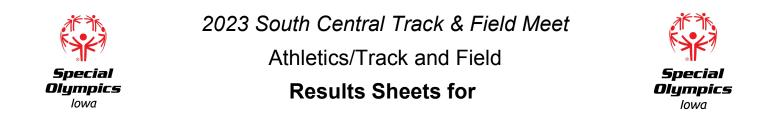
Athletics/Track and Field

Results Sheets for


AT 50M Dash



Divisio	Division: F_8-11_2					
Bib#	Name	Final Score	Place			
0	Baughman, Jayden Winterset Schools	0 min, 12.40 sec	1st			
0	Dilliner, Stacey Corydon Wayne Comm School	0 min, 23.78 sec	2nd			



Divisio	Division: F_12-15_1					
Bib#	Name	Final Score	Place			
0	Gross, Avery Winterset Schools	0 min, 11.80 sec	1st			
0	Stegmann, Riley Morman Trail Saints	0 min, 14.78 sec	2nd			



Divisio	Division: F_16-21_1				
Bib#	Name	Final Score	Place		
0	Kniep, Tessa Mount Ayr Schools	0 min, 10.20 sec	1st		
0	Kunzie, Tatym Leon Sirf Twisters	0 min, 10.63 sec	2nd		





Divisio	n: F_16-21_2		
Bib#	Name	Final Score	Place
0	Willcox, Alexis Winterset Schools	0 min, 10.41 sec	1st





Divisio	n: F_22-29_1		
Bib#	Name	Final Score	Place
0	Christensen, Marissa Anita Golden Eagles	0 min, 9.62 sec	1st





Divisio	n: F_22-29_2		
Bib#	Name	Final Score	Place
0	Jones, Angela Winterset Schools	0 min, 14.40 sec	1st





Divisio	n: F_22-29_3		
Bib#	Name	Final Score	Place
0	Drake, Myranda Leon Sirf Twisters	0 min, 13.50 sec	1st





Divisio	n: F_30-50_1		
Bib#	Name	Final Score	Place
0	Prunty, Mary-Kate Anita Golden Eagles	0 min, 12.70 sec	1st





Divisio	n: F_30-50_2		
Bib#	Name	Final Score	Place
0	Silver, Melissa Leon Sirf Twisters	0 min, 15.97 sec	1st





Divisio	n: F_51_1		
Bib#	Name	Final Score	Place
0	Binning, Carma Leon Sirf Twisters	0 min, 10.00 sec	1st





Divisio	n: M_12-15_1		
Bib#	Name	Final Score	Place
0	Coffey, Matthew Morman Trail Saints	0 min, 11.66 sec	1st



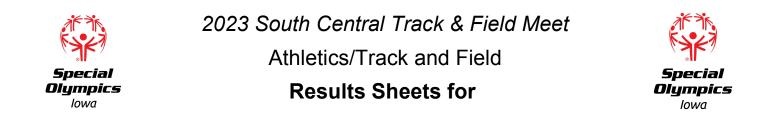


Divisio	n: M_12-15_2		
Bib#	Name	Final Score	Place
0	Larson, Jonathan Clarke CSD Special Olympics	0 min, 17.00 sec	1st





Divisio	n: M_16-21_1		
Bib#	Name	Final Score	Place
0	Larson, Jarred Leon Sirf Twisters	0 min, 8.85 sec	1st



Divisio	Division: M_16-21_2				
Bib#	Name	Final Score	Place		
0	Williams, Charles Winterset Schools	0 min, 13.68 sec	1st		
0	Woods, Kobe Clarke CSD Special Olympics	0 min, 18.07 sec	2nd		





Divisio	n: M_16-21_3		
Bib#	Name	Final Score	Place
0	Toney, Trey Corydon Wayne Comm School	0 min, 16.75 sec	1st





Divisio	n: M_22-29_1		
Bib#	Name	Final Score	Place
0	Belew, Amayi Corning Choice Inc	0 min, 10.06 sec	1st





Divisio	n: M_30-50_1		
Bib#	Name	Final Score	Place
0	Grace, Richard (Ricky) Leon Sirf Twisters	0 min, 9.19 sec	1st



Athletics/Track and Field

Results Sheets for

AT 100M Dash



Divisio	n: F_12-15_1		
Bib#	Name	Final Score	Place
0	Halls, Keylee Clarke CSD Special Olympics	0 min, 20.44 sec	1st




Athletics/Track and Field

Results Sheets for

AT 100M Dash



Divisio	n: F_16-21_1		
Bib#	Name	Final Score	Place
0	Kennedy, Alexandria Winterset Schools	0 min, 26.50 sec	1st

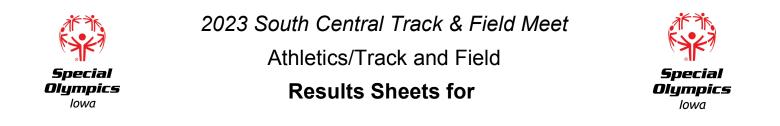


Divisio	Division: F_22-29_2				
Bib#	Name	Final Score	Place		
0	Reber, Theresa Corydon Sirf Twisters	0 min, 27.44 sec	1st		
0	Remsing, Savannah Corydon Sirf Twisters	0 min, 28.50 sec	2nd		





Divisio	n: M_12-15_1		
Bib#	Name	Final Score	Place
0	Jackson, Dustin Corydon Wayne Comm School	0 min, 26.94 sec	1st



Divisio	Division: M_16-21_1				
Bib#	Name	Final Score	Place		
0	Clapham, James Leon Sirf Twisters	0 min, 16.28 sec	1st		
0	Ebbers, Cody Corydon Wayne Comm School	0 min, 19.80 sec	2nd		






Divisio	n: M_16-21_2		
Bib#	Name	Final Score	Place
0	Bazley, Seth Winterset Schools	0 min, 17.50 sec	1st



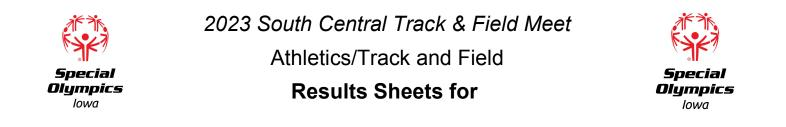




Divisio	n: M_22-29_1		
Bib#	Name	Final Score	Place
0	Echeverria, Juan Luis Clarke CSD Special Olympics	0 min, 17.10 sec	1st



Division: M_22-29_2				
Bib#	Name	Final Score	Place	
0	Gilbride, Shawn Winterset Schools	0 min, 17.12 sec	1st	
0	Argo Jr, Bobby Shenandoah Nishna Prod	0 min, 27.94 sec	2nd	



Division: M_30-50_1				
Bib#	Name	Final Score	Place	
0	Cargill, Elijah Anita Golden Eagles	0 min, 16.28 sec	1st	
0	Grace, Rodney Leon Sirf Twisters	0 min, 17.47 sec	2nd	





Divisio	n: M_30-50_2		
Bib#	Name	Final Score	Place
0	Reineke, Cody Anita Golden Eagles	0 min, 22.97 sec	1st





Divisio	n: M_30-50_3		
Bib#	Name	Final Score	Place
0	Fath, Andrew Winterset Schools	0 min, 21.75 sec	1st



Athletics/Track and Field

Results Sheets for

AT 100M Walk



Divisio	n: F_16-21_1		
Bib#	Name	Final Score	Place
0	Beavers, Kiana Corydon Wayne Comm School	0 min, 52.88 sec	1st



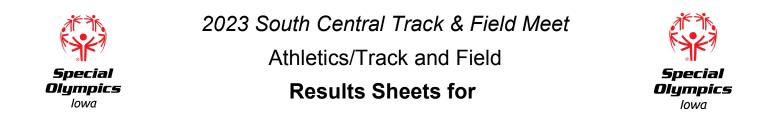
Athletics/Track and Field

Results Sheets for

AT 100M Walk



Divisio	n: F_22-29_1		
Bib#	Name	Final Score	Place
0	Lee, Paige Corydon Sirf Twisters	0 min, 57.72 sec	1st



Divisic	Division: F_30-50_1				
Bib#	Name	Final Score	Place		
0	Ford, Kristyn Elaine Leon Sirf Twisters	0 min, 48.44 sec	1st		
0	Wease, Angel Corydon Sirf Twisters	0 min, 48.50 sec	2nd		





Divisio	n: M_30-50_1		
Bib#	Name	Final Score	Place
0	Jenkins, Gary Corning Choice Inc	0 min, 45.03 sec	1st





Divisio	n: M_30-50_2		
Bib#	Name	Final Score	Place
0	Livingston, Owen Fontanelle Cyclones	0 min, 44.96 sec	Part



Athletics/Track and Field

Results Sheets for

AT 200M Dash



Divisio	n: M_30-50_1		
Bib#	Name	Final Score	Place
0	Tridle, Jordan Orient Macksburg Alumni	0 min, 42.28 sec	1st



Athletics/Track and Field

Results Sheets for

AT 400M Dash



Divisio	n: F_12-15_1		
Bib#	Name	Final Score	Place
0	Halls, Keylee Clarke CSD Special Olympics	2 min, 40.72 sec	1st



Athletics/Track and Field

Results Sheets for

AT 400M Dash



Divisio	n: M_30-50_1		
Bib#	Name	Final Score	Place
0	Tridle, Jordan Orient Macksburg Alumni	1 min, 42.06 sec	1st



Athletics/Track and Field

Results Sheets for

AT 400M Race Walk



Divisio	n: M_12-15_1		
Bib#	Name	Final Score	Place
0	Larson, Jonathan Clarke CSD Special Olympics	4 min, 46.00 sec	1st



Athletics/Track and Field

Results Sheets for

AT 400M Race Walk



Division: M_16-21_1				
Bib#	Name	Final Score	Place	
0	Tyler, Johnathan Clarke CSD Special Olympics	4 min, 43.00 sec	1st	



Athletics/Track and Field

Results Sheets for

AT 1500M Run



Divisio	n: M_22-29_1		
Bib#	Name	Final Score	Place
0	Blaine, Nathaniel (Nate) Greenfield Blaine	8 min, 26.00 sec	1st



Athletics/Track and Field

Special Olympics Iowa

Results Sheets for

AT 25 M Wheelchair Race

Division:					
Bib#	Name	Final Score	Place		
0	Ebercht, Ryan Bedford Schools	0 min, 19.30 sec	1st		
0	Ebercht, Ryan Bedford Schools		1st		



Athletics/Track and Field

Results Sheets for

AT 25M Walk With Me



Division: F_8-11_1			
Bib#	Name	Final Score	Place
0	Sheffield, Alayna Bedford Schools	0 min, 22.00 sec	1st



Results Sheets for

AT 50M Walk



Divisio	n: F_22-29_1		
Bib#	Name	Final Score	Place
0	Currin, Kiaya Corning Choice Inc	0 min, 29.00 sec	1st



Athletics/Track and Field

Results Sheets for

AT 50M Walk



Division: F_30-50_1				
Bib#	Name	Final Score	Place	
0	Elswick, Elisabeth (Beth) Leon Sirf Twisters	0 min, 25.00 sec	1st	
0	Lettington, Summer Leon Sirf Twisters	0 min, 26.00 sec	2nd	
0	Parmer, Racheal Leon Sirf Twisters	0 min, 28.00 sec	3rd	





Divisio	n: F_30-50_2		
Bib#	Name	Final Score	Place
0	Mulondo, May Corning Choice Inc	0 min, 39.62 sec	1st



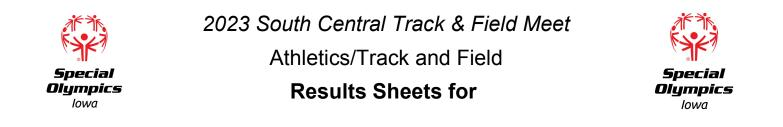


Divisio	n: F_30-50_3		
Bib#	Name	Final Score	Place
0	Zadina, Jackie Corning Choice Inc	0 min, 42.54 sec	1st





Divisio	n: F_51_1		
Bib#	Name	Final Score	Place
0	Briley, Alice Corning Choice Inc	0 min, 31.85 sec	1st

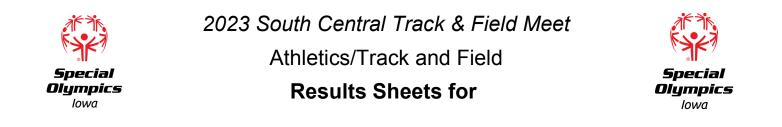


Divisio	Division: F_51_2					
Bib#	Name	Final Score	Place			
0	Brown, Tracey Gene Fontanelle Cyclones	0 min, 40.97 sec	1st			
0	Nulph, Cindy Leon Sirf Twisters	0 min, 43.56 sec	2nd			





Divisio	n: M_30-50_1		
Bib#	Name	Final Score	Place
0	Polsdofer, Ryan Corydon Sirf Twisters	0 min, 27.47 sec	1st



Divisio	Division: M_30-50_2				
Bib#	Name	Final Score	Place		
0	Trent, Cody Anita Golden Eagles	0 min, 28.56 sec	1st		
0	Brinkley, Travis Wayne Corydon Sirf Twisters	0 min, 43.31 sec	2nd		





Division: M_51_1				
Bib#	Name	Final Score	Place	
0	Shaffer, Bret Leon Sirf Twisters	0 min, 26.03 sec	1st	



Athletics/Track and Field



Results Sheets for

AT Mini Javelin 300gr Female / Male 8-15

Division: F_16-21_1					
Bib#	Name	Final Score	Place		
0	Kunzie, Tatym Leon Sirf Twisters	5m, 90.00cm	1st		



Athletics/Track and Field



Results Sheets for

AT Mini Javelin 300gr Female / Male 8-15

Division: F_22-29_2					
Bib#	Name	Final Score	Place		
0	Reber, Theresa Corydon Sirf Twisters	6m, 80.00cm	1st		





Divisio	n: F_22-29_3		
Bib#	Name	Final Score	Place
0	Beeler, Amber Anita Golden Eagles	11m, 30.00cm	1st





Divisio	n: F_30-50_1		
Bib#	Name	Final Score	Place
0	Ford, Kristyn Elaine Leon Sirf Twisters	5m, 0.00cm	1st





Divisio	n: F_30-50_2		
Bib#	Name	Final Score	Place
0	Silver, Melissa Leon Sirf Twisters	6m, 22.00cm	1st





Divisio	n: F_30-50_3		
Bib#	Name	Final Score	Place
0	Boswell, Holly Leon Sirf Twisters	11m, 72.00cm	1st





Division: F_30-50_4				
Bib#	Name	Final Score	Place	
0	Prunty, Mary-Kate Anita Golden Eagles	7m, 14.00cm	1st	





Divisio	n: F_51_1		
Bib#	Name	Final Score	Place
0	Brown, Tracey Gene Fontanelle Cyclones	3m, 30.00cm	1st





Divisio	n: F_51_2		
Bib#	Name	Final Score	Place
0	Nulph, Cindy Leon Sirf Twisters	3m, 90.00cm	1st




Athletics/Track and Field

Results Sheets for

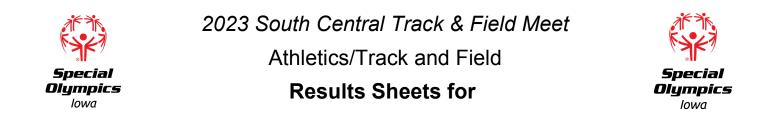
AT Mini Javelin 400gr Men



Divisio	n: M_16-21_1		
Bib#	Name	Final Score	Place
0	Clapham, James Leon Sirf Twisters	10m, 40.00cm	1st
0	Ebbers, Cody Corydon Wayne Comm School	9m, 10.00cm	1st



Divisio	Division: M_30-50_1				
Bib#	Name	Final Score	Place		
0	Brinkley, Travis Wayne Corydon Sirf Twisters	3m, 70.00cm	1st		
0	Polsdofer, Ryan Corydon Sirf Twisters	3m, 80.00cm	1st		



Divisic	n: M_30-50_2		
Bib#	Name	Final Score	Place
0	Gulbranson, Patrick Renn Anita Golden Eagles	8m, 80.00cm	1st
0	Grace, Rodney Leon Sirf Twisters	6m, 90.00cm	2nd
0	Grace, Richard (Ricky) Leon Sirf Twisters	6m, 30.00cm	3rd





Divisio	n: M_51_1		
Bib#	Name	Final Score	Place
0	Shaffer, Bret Leon Sirf Twisters	7m, 40.00cm	1st



Athletics/Track and Field

Results Sheets for

AT Running Long Jump



Divisio	n: F_22-29_1		
Bib#	Name	Final Score	Place
0	Beeler, Amber Anita Golden Eagles	1m, 74.00cm	1st



Athletics/Track and Field

Results Sheets for

AT Running Long Jump



Divisio	n: M_12-15_1		
Bib#	Name	Final Score	Place
0	Jackson, Dustin Corydon Wayne Comm School	1m, 85.00cm	1st





Divisio	n: M_30-50_1		
Bib#	Name	Final Score	Place
0	Reineke, Cody Anita Golden Eagles	1m, 20.00cm	1st





Divisio	n: M_30-50_2		
Bib#	Name	Final Score	Place
0	Gulbranson, Patrick Renn Anita Golden Eagles	1m, 91.00cm	1st





Divisio	n: M_30-50_3		
Bib#	Name	Final Score	Place
0	Cargill, Elijah Anita Golden Eagles	3m, 0.00cm	1st



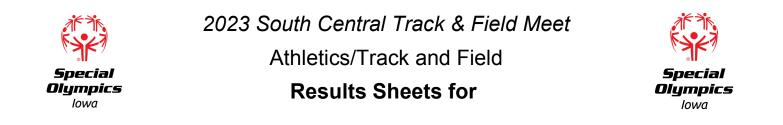
Athletics/Track and Field

Results Sheets for

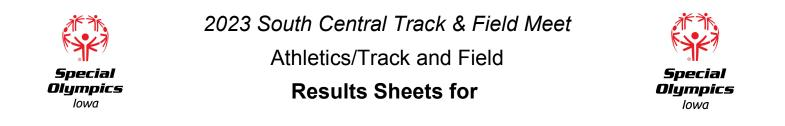
AT Shotput-Men



Division: M_16-21_1				
Bib#	Name	Final Score	Place	
0	Larson, Jarred Leon Sirf Twisters	7m, 20.00cm	1st	
0	Williams, Charles Winterset Schools	6m, 10.00cm	2nd	



Divisio	n: M_22-29_1		
Bib#	Name	Final Score	Place
0	Gilbride, Shawn Winterset Schools	7m, 30.00cm	1st
0	Belew, Amayi Corning Choice Inc	4m, 50.00cm	2nd



Divisio	on: M_30-50_1		
Bib#	Name	Final Score	Place
0	Trent, Cody Anita Golden Eagles	4m, 80.00cm	1st
0	Fath, Andrew Winterset Schools	4m, 80.00cm	1st





Divisio	n: M_30-50_2		
Bib#	Name	Final Score	Place
0	Jenkins, Gary Corning Choice Inc	7m, 50.00cm	1st



Athletics/Track and Field

Results Sheets for

AT Shotput-Women



Divisio	n: F_30_1		
Bib#	Name	Final Score	Place
0	Wease, Angel Corydon Sirf Twisters	4m, 30.00cm	1st



Athletics/Track and Field

Results Sheets for

AT Softball Throw



Division: F_8-11_1					
Bib#	Name	Final Score	Place		
0	Stegmann, Haley Morman Trail Saints	5m, 9.00cm	1st		
0	Baughman, Jayden Winterset Schools	4m, 3.00cm	2nd		





Divisio	n: F_8-11_2		
Bib#	Name	Final Score	Place
0	Dilliner, Stacey Corydon Wayne Comm School	5m, 8.00cm	1st



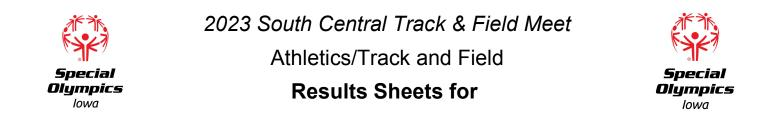


Divisio	n: F_12-15_1		
Bib#	Name	Final Score	Place
0	Stegmann, Riley Morman Trail Saints	6m, 80.00cm	1st





Divisio	n: F_12-15_2		
Bib#	Name	Final Score	Place
0	Gross, Avery Winterset Schools	7m, 30.00cm	1st



Divisio	Division: F_16-21_1				
Bib#	Name	Final Score	Place		
0	Willcox, Alexis Winterset Schools	11m, 10.00cm	1st		
0	Kennedy, Alexandria Winterset Schools	9m, 0.00cm	2nd		



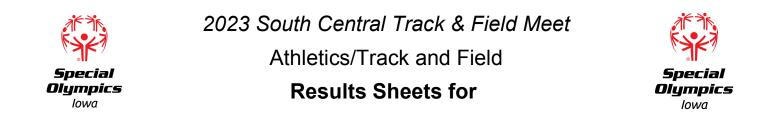


Divisio	n: F_16-21_2		
Bib#	Name	Final Score	Place
0	Beavers, Kiana Corydon Wayne Comm School	11m, 40.00cm	1st





Divisio	n: F_22-29_1		
Bib#	Name	Final Score	Place
0	Currin, Kiaya Corning Choice Inc	7m, 50.00cm	1st



Divisic	n: F_22-29_2		
Bib#	Name	Final Score	Place
0	Drake, Myranda Leon Sirf Twisters	11m, 40.00cm	1st
0	Jones, Angela Winterset Schools	9m, 90.00cm	2nd
0	Lee, Paige Corydon Sirf Twisters	8m, 70.00cm	3rd





Divisio	n: F_22-29_3		
Bib#	Name	Final Score	Place
0	Remsing, Savannah Corydon Sirf Twisters	9m, 80.00cm	1st



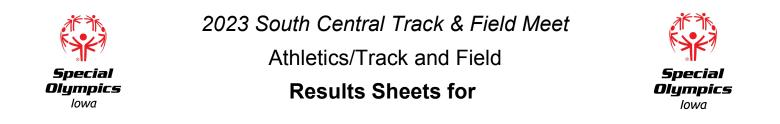


Divisio	n: F_30-50_1		
Bib#	Name	Final Score	Place
0	Zadina, Jackie Corning Choice Inc	5m, 70.00cm	1st





Divisio	n: F_30-50_2		
Bib#	Name	Final Score	Place
0	Lettington, Summer Leon Sirf Twisters	7m, 0.00cm	1st



Divisio	Division: F_30-50_3				
Bib#	Name	Final Score	Place		
0	Parmer, Racheal Leon Sirf Twisters	7m, 90.00cm	1st		
0	Elswick, Elisabeth (Beth) Leon Sirf Twisters	5m, 80.00cm	2nd		



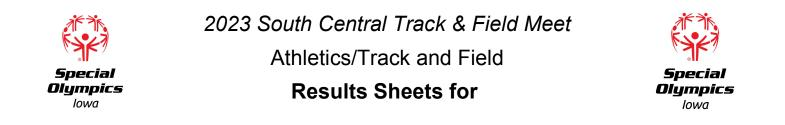


Divisio	n: F_30-50_4		
Bib#	Name	Final Score	Place
0	Mulondo, May Corning Choice Inc	8m, 30.00cm	1st





Divisio	n: F_51_1		
Bib#	Name	Final Score	Place
0	Sheriff, Jody Corydon Wayne Comm School	10m, 1.00cm	1st



Division: F_51_2				
Bib#	Name	Final Score	Place	
0	Briley, Alice Corning Choice Inc	6m, 7.00cm	1st	
0	Binning, Carma Leon Sirf Twisters	6m, 2.00cm	2nd	





Divisio	n: M_12-15_1		
Bib#	Name	Final Score	Place
0	Coffey, Matthew Morman Trail Saints	11m, 30.00cm	1st





Divisio	n: M_16-21_1		
Bib#	Name	Final Score	Place
0	Toney, Trey Corydon Wayne Comm School	5m, 30.00cm	1st





Divisio	n: M_16-21_2		
Bib#	Name	Final Score	Place
0	Bazley, Seth Winterset Schools	11m, 80.00cm	1st





Divisio	n: M_16-21_3		
Bib#	Name	Final Score	Place
0	Woods, Kobe Clarke CSD Special Olympics	12m, 20.00cm	1st





Divisio	n: M_22-29_1		
Bib#	Name	Final Score	Place
0	Argo Jr, Bobby Shenandoah Nishna Prod	18m, 80.00cm	1st



Athletics/Track and Field

Results Sheets for

AT Standing Long Jump



Divisio	n: F_16-21_1		
Bib#	Name	Final Score	Place
0	Kniep, Tessa Mount Ayr Schools	1m, 37.00cm	1st



Athletics/Track and Field

Results Sheets for

AT Standing Long Jump



Divisio	n: F_22-29_1		
Bib#	Name	Final Score	Place
0	Christensen, Marissa Anita Golden Eagles	1m, 57.00cm	1st





Divisio	n: F_51_1		
Bib#	Name	Final Score	Place
0	Sheriff, Jody Corydon Wayne Comm School	0m, 71.00cm	1st





Divisio	n: M_16-21_1		
Bib#	Name	Final Score	Place
0	Tyler, Johnathan Clarke CSD Special Olympics	0m, 93.00cm	1st



2023 South Central Track & Field Meet Athletics/Track and Field Results Sheets for



Divisio	n: M_22-29_1		
Bib#	Name	Final Score	Place
0	Blaine, Nathaniel (Nate) Greenfield Blaine	1m, 77.00cm	1st





Divisio	n: M_22-29_2		
Bib#	Name	Final Score	Place
0	Echeverria, Juan Luis Clarke CSD Special Olympics	1m, 60.00cm	1st





Divisio	n: M_30-50_1		
Bib#	Name	Final Score	Place
0	Livingston, Owen Fontanelle Cyclones	0m, 81.00cm	1st



Athletics/Track and Field

Results Sheets for

AT Tennis Ball Throw



Divisio	on: F_8-11_1		
Bib#	Name	Final Score	Place
0	Sheffield, Alayna Bedford Schools	1m, 60.00cm	1st



Athletics/Track and Field

Results Sheets for

AT Tennis Ball Throw



Division: M_8-11_1			
Bib#	Name	Final Score	Place
0	Ebercht, Ryan Bedford Schools	4m, 11.00cm	1st