

2022 Northwest Track & Field Meet

Athletics/Track and Field

Results Sheets for

AT 50M Dash



Divisio	n: F_8-11_1		
Bib#	Name	Final Score	Place
0	Scheibler, Emma Sheldon Orabs	0 min, 18.00 sec	1st



2022 Northwest Track & Field Meet

Athletics/Track and Field

Results Sheets for

AT 50M Dash



Divisio	n: F_8-11_2		
Bib#	Name	Final Score	Place
0	Zeutenhorst, Claire Sheldon Orabs	0 min, 34.59 sec	1st





Divisio	n: F_12-15_1		
Bib#	Name	Final Score	Place
0	Vermeer, Rose Sioux Center Comm School	0 min, 38.09 sec	1st





Division: F_16-21_1				
Bib#	Name	Final Score	Place	
0	Schott, Brooklyn Tidal Waves of O'Brien, Lyon & Osceola Co	0 min, 10.93 sec	1st	



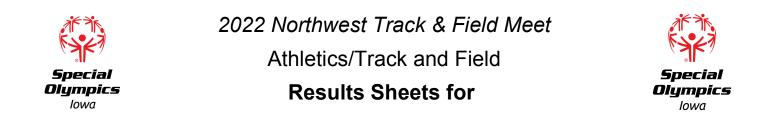


Divisio	n: F_16-21_3		
Bib#	Name	Final Score	Place
0	Van Kekerix, Shealyn Sheldon Orabs	0 min, 22.81 sec	1st





Divisio	n: F_22-29_1		
Bib#	Name	Final Score	Place
0	Ernst, Allison Sheldon VNU Panthers	0 min, 10.07 sec	1st



Divisio	Division: F_22-29_2					
Bib#	Name	Final Score	Place			
0	Pencil, Heather Sioux City Knights	0 min, 10.75 sec	1st			
0	Ahlers, Justina Sheldon VNU Panthers	0 min, 17.88 sec	2nd			





Division: F_30-50_1					
Bib#	Name	Final Score	Place		
0	Seivert, Susan Tidal Waves of O'Brien, Lyon & Osceola Co	0 min, 13.82 sec	1st		
0	Lindberg, Jennifer Tidal Waves of O'Brien, Lyon & Osceola Co	0 min, 14.00 sec	2nd		







Divisio	n: F_30-50_2		
Bib#	Name	Final Score	Place
0	Webb, Jessica Sheldon VNU Panthers	0 min, 10.28 sec	1st





Divisio	n: F_30-50_3		
Bib#	Name	Final Score	Place
0	Celus, Cody Sheldon VNU Panthers	0 min, 10.82 sec	1st





Division: F_30-50_4				
Bib#	Name	Final Score	Place	
0	Arens, Nicole Sheldon VNU Panthers	0 min, 10.82 sec	1st	





Divisio	n: F_30-50_5		
Bib#	Name	Final Score	Place
0	Gembler, Ashley Sheldon VNU Panthers	0 min, 20.70 sec	1st



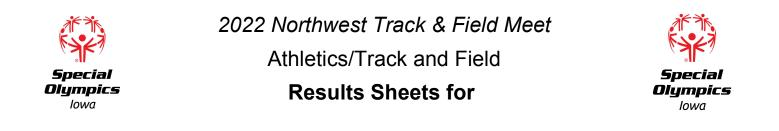


Divisio	n: M_8-11_1		
Bib#	Name	Final Score	Place
0	Bloom, David Sioux City Knights	0 min, 13.82 sec	1st





Divisio	n: M_12-15_1		
Bib#	Name	Final Score	Place
0	Summers, Aaron Sioux Center Comm School	0 min, 12.06 sec	1st

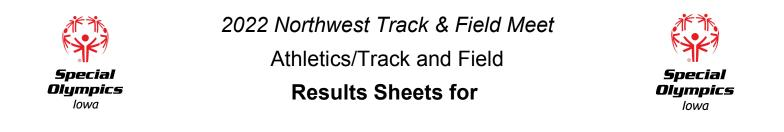


	Division: M_16-21_1					
Bib#	Name	Final Score	Place			
0	Benson, Blake Sheldon VNU Panthers	0 min, 10.47 sec	1st			
0	Boyer, Jase Sioux Center Comm School	0 min, 8.54 sec	2nd			
0	Kinney, Jaydon Denison Wesco Ind	0 min, 8.06 sec	3rd			





Divisio	n: M_16-21_2		
Bib#	Name	Final Score	Place
0	Kokenge, Skyler Sheldon VNU Panthers	0 min, 15.76 sec	1st



Divisio	n: M_22-29_1		
Bib#	Name	Final Score	Place
0	McCulley, John Sioux City MSS ICF	0 min, 10.22 sec	1st
0	Magaril, Jordan Sheldon VNU Panthers	0 min, 11.69 sec	2nd
0	Praster, Garrett Sioux City MSS ICF	0 min, 12.34 sec	3rd





Division: M_22-29_2					
Bib#	Name	Final Score	Place		
0	Leckband, Jonathan Tidal Waves of O'Brien, Lyon & Osceola Co	0 min, 10.38 sec	1st		
0	VanVoorst, Taylor Tidal Waves of O'Brien, Lyon & Osceola Co	0 min, 14.88 sec	2nd		



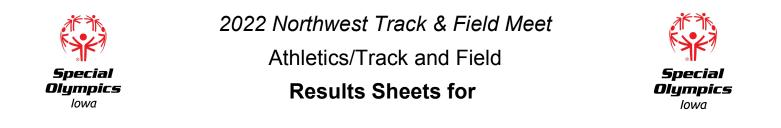
Special Olympics Iowa

Divisio	n: M_22-29_3		
Bib#	Name	Final Score	Place
0	Byrd, Aries Sioux Co Athletes	0 min, 11.51 sec	1st





Divisio	on: M_30-50_1		
Bib#	Name	Final Score	Place
0	McCall, Karl Denison Wesco Ind	0 min, 7.69 sec	1st
0	Klein, Travis Sheldon VNU Panthers	0 min, 8.59 sec	2nd
0	Wheeler, Scott Sheldon VNU Panthers	0 min, 8.90 sec	3rd
0	Kramer, Matthew (Matt) Sheldon VNU Panthers	0 min, 10.75 sec	4th



Division: M_30-50_2					
Bib#	Name	Final Score	Place		
0	Groen, Justin Sheldon VNU Panthers	0 min, 11.06 sec	1st		
0	Wassenaar, Chad Sheldon VNU Panthers	0 min, 35.59 sec	2nd		





Divisio	n: M_30-50_4		
Bib#	Name	Final Score	Place
0	Buurman, Austin Sheldon VNU Panthers	0 min, 14.31 sec	1st





Divisio	n: M_51_1		
Bib#	Name	Final Score	Place
0	Krumm, Raymond (Keith) Sheldon VNU Panthers	0 min, 12.03 sec	1st





Division: M_51_2				
Bib#	Name	Final Score	Place	
0	Friedland, Bradford (Brad) Sheldon VNU Panthers	0 min, 14.31 sec	1st	



Results Sheets for



AT 100M Dash

Division: F_8-11_1				
Bib#	Name	Final Score	Place	
0	VerMulm, Bailey Hawarden West Sioux	0 min, 22.01 sec	1st	



2022 Northwest Track & Field Meet

Athletics/Track and Field



Results Sheets for

AT 100M Dash

Divisio	on: F_8-11_2		
Bib#	Name	Final Score	Place
0	Van Maaren, Ellen Sheldon Orabs	0 min, 38.28 sec	1st



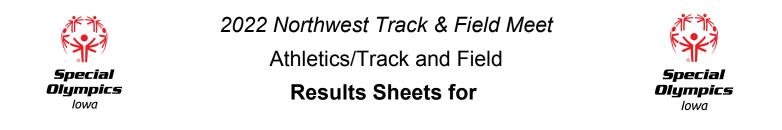


Divisio	n: F_8-11_3		
Bib#	Name	Final Score	Place
0	Bouza, Ruby Hawarden West Sioux	1 min, 16.00 sec	1st





Divisio	Division: F_12-15_1					
Bib#	Name	Final Score	Place			
0	Dacken, Lydia Tidal Waves of O'Brien, Lyon & Osceola Co	0 min, 26.28 sec	1st			



Division: F_12-15_2				
Bib#	Name	Final Score	Place	
0	Kline, Lily Cherokee Schools	0 min, 20.22 sec	1st	
0	Younie, Catie Cherokee Schools	0 min, 20.53 sec	2nd	
0	Weiler, Tessa Marcus MMCRU Royals	0 min, 50.78 sec	3rd	





Division: F_12-15_3				
Bib#	Name	Final Score	Place	
0	Esser, Amanda Orange City MOC-FV	0 min, 21.69 sec	1st	





Divisio	n: F_12-15_4		
Bib#	Name	Final Score	Place
0	Mckenney, Ashley Hawarden West Sioux	0 min, 29.01 sec	1st





Divisio	n: F_16-21_1		
Bib#	Name	Final Score	Place
0	Kozora, Mary Cherokee Schools	0 min, 19.79 sec	1st





Divisio	n: F_16-21_2		
Bib#	Name	Final Score	Place
0	Cvrk, Abigail Sioux City Knights	0 min, 24.88 sec	1st



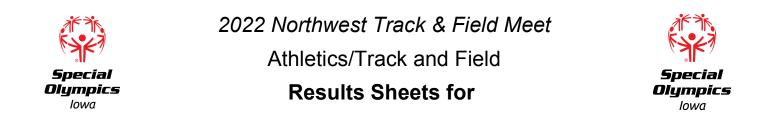


Divisio	Division: F_22-29_1					
Bib#	Name	Final Score	Place			
0	Runge, Victoria (Tori) Tidal Waves of O'Brien, Lyon & Osceola Co	0 min, 21.72 sec	1st			

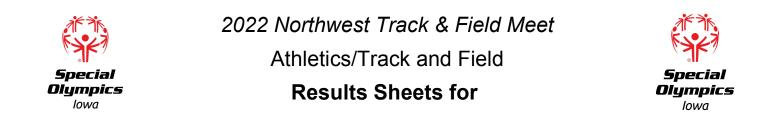




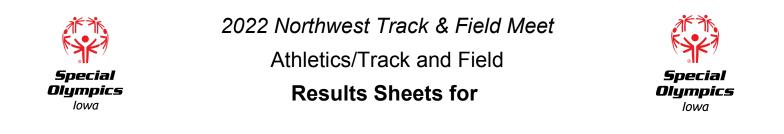
Divisio	Division: F_22-29_2					
Bib#	Name	Final Score	Place			
0	Janssen, Stevie-Marie Sioux Co Athletes	0 min, 19.56 sec	1st			



Divisio	Division: F_30-50_1					
Bib#	Name	Final Score	Place			
0	Johnson, Naomi Sioux Co Athletes	0 min, 33.37 sec	1st			
0	VanderVeen, Emily Tidal Waves of O'Brien, Lyon & Osceola Co	0 min, 57.40 sec	2nd			



Division: M_8-11_1				
Bib#	Name	Final Score	Place	
0	Gulker, Charlie Sioux Center Comm School	0 min, 23.39 sec	1st	
0	Bailey, Emmet Sioux Co Athletes	0 min, 24.50 sec	2nd	




Divisio	Division: M_8-11_2					
Bib#	Name	Final Score	Place			
0	Beldt, Damien Sheldon Orabs	0 min, 25.22 sec	1st			
0	Vollink, Brayden Sheldon Orabs	0 min, 29.83 sec	2nd			
0	Bloom, David	0 min, 29.93 sec	3rd			





Divisio	n: M_12-15_1		
Bib#	Name	Final Score	Place
0	Wilson, Zachery Cherokee Schools	0 min, 25.82 sec	1st



Division: M_12-15_2					
Bib#	Name	Final Score	Place		
0	Diaz, Blagemir Orange City MOC-FV	0 min, 24.84 sec	1st		
0	Russell, Anthony (AJ) Marcus MMCRU Royals	0 min, 34.65 sec	2nd		



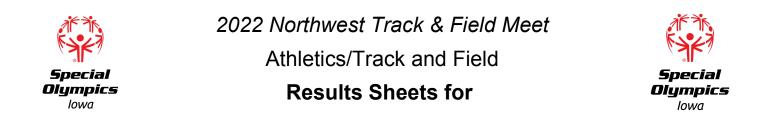


Divisio	n: M_12-15_3		
Bib#	Name	Final Score	Place
0	Gaspar, Jose Orange City MOC-FV	0 min, 23.44 sec	1st

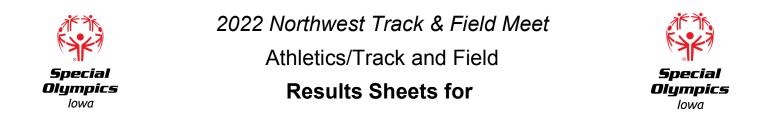




Divisio	n: M_16-21_1		
Bib#	Name	Final Score	Place
0	Creery, Joshua Sioux Co Athletes	0 min, 18.06 sec	1st



Divisio	on: M_16-21_2		
Bib#	Name	Final Score	Place
0	Heck, Colin Orange City MOC-FV	0 min, 17.22 sec	1st
0	Wilson, Matthew Cherokee Schools	0 min, 20.15 sec	2nd
0	Dine, Jimmy Sioux Co Athletes	0 min, 20.35 sec	3rd
0	Bendixen, Christian Sioux Co Athletes	0 min, 25.43 sec	4th



Divisio	on: M_16-21_3		
Bib#	Name	Final Score	Place
0	Woodall, Jaxon Marcus MMCRU Royals	0 min, 16.94 sec	1st
0	Randell, Christian Sioux Co Athletes	0 min, 17.53 sec	2nd
0	Boyer, Jase Sioux Center Comm School	0 min, 19.07 sec	3rd
0	Johnson, Ethan Marcus MMCRU Royals	0 min, 32.72 sec	4th





Division: M_16-21_4				
Bib#	Name	Final Score	Place	
0	Louwagie, Noah Orange City MOC-FV	0 min, 22.34 sec	1st	



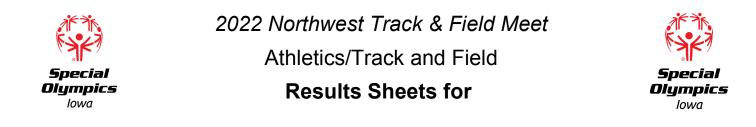


Divisio	n: M_16-21_5		
Bib#	Name	Final Score	Place
0	Shea, Ethan Orange City MOC-FV	0 min, 18.06 sec	1st





Divisio	on: M_22-29_1		
Bib#	Name	Final Score	Place
0	Janssen, Jesse Lee Jackson Sioux Co Athletes	0 min, 15.47 sec	1st
0	Peterson, Ethan D. Sheldon VNU Panthers	0 min, 16.00 sec	2nd
0	Brosnan, James Sioux Co Athletes	0 min, 17.19 sec	3rd
0	Lyman, James (JT) Timothy Sioux Co Athletes	0 min, 19.50 sec	4th

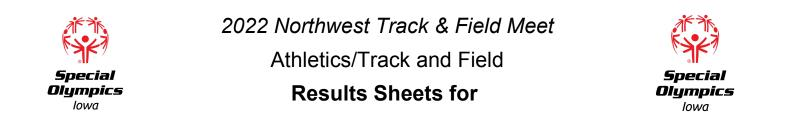


Divisio	on: M_22-29_2		
Bib#	Name	Final Score	Place
0	DeBoer, Dan Sheldon VNU Panthers	0 min, 16.31 sec	1st
0	Privett, Cody Sioux City Knights	0 min, 17.22 sec	2nd
0	Alvarado, Kevin Denison Wesco Ind	0 min, 18.00 sec	3rd
0	Carpenter, Spencer Sioux Co Athletes	0 min, 22.56 sec	4th





Divisio	n: M_30-50_1		
Bib#	Name	Final Score	Place
0	McCall, Karl Denison Wesco Ind	0 min, 16.06 sec	1st



Divisio	on: M_30-50_2		
Bib#	Name	Final Score	Place
0	Carrell, Jed Denison Wesco Ind	0 min, 23.12 sec	1st
0	Kramer, Matthew (Matt) Sheldon VNU Panthers	0 min, 23.90 sec	2nd
0	VanderBurgh, Philip Tidal Waves of O'Brien, Lyon & Osceola Co	0 min, 35.59 sec	3rd





Divisio	n: M_30-50_3		
Bib#	Name	Final Score	Place
0	Tigges, Ryan Sioux City Knights	0 min, 19.84 sec	1st





Divisio	n: M_30-50_4		
Bib#	Name	Final Score	Place
0	Brown, Ryan E Sioux Co Athletes	0 min, 31.72 sec	1st





Divisio	n: M_51_1		
Bib#	Name	Final Score	Place
0	List, John Sheldon VNU Panthers	0 min, 23.65 sec	1st



2022 Northwest Track & Field Meet

Athletics/Track and Field



Results Sheets for

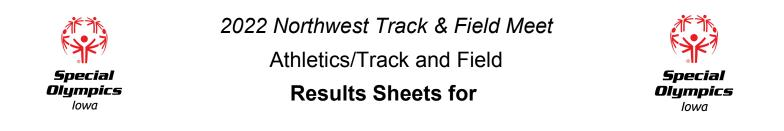
AT 100M Walk

Divisio	Division: F_30-50_1					
Bib#	Name	Final Score	Place			
0	Buysman, April Sioux Co Athletes	0 min, 38.72 sec	1st			
0	Boote, Linda Sioux Co Athletes	0 min, 41.00 sec	2nd			





Divisio	on: F 30-50 2		
Bib#	Name	Final Score	Place
0	Maples, Nicole Sioux Co Athletes	0 min, 47.62 sec	1st
0	Swoyer, Mary Sheldon VNU Panthers	0 min, 47.78 sec	2nd
0	Wiersma, Monica Sioux Co Athletes	0 min, 56.38 sec	3rd
0	Herbst, Marisa Sioux Co Athletes	1 min, 2.38 sec	4th
0	Brunsting, Shelly Sioux Co Athletes	1 min, 2.78 sec	5th



Divisio	on: F_30-50_3		
Bib#	Name	Final Score	Place
0	Roseland, Stephanie Sioux Co Athletes	1 min, 11.12 sec	1st
0	Schwebach, Paula Sioux Co Athletes	1 min, 14.38 sec	2nd
0	Goedken, Katie Sioux Co Athletes	1 min, 31.38 sec	3rd



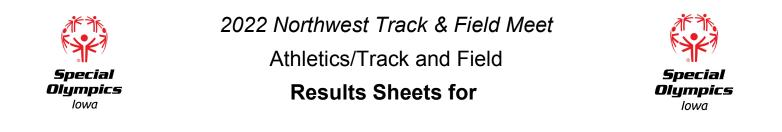


Divisio	n: F_30-50_4		
Bib#	Name	Final Score	Place
0	Gabhart, Katie Sioux Co Athletes	1 min, 30.63 sec	1st





Division: F_51_1				
Bib#	Name	Final Score	Place	
0	Wanninger, Lana Denison Wesco Ind	0 min, 52.03 sec	1st	
0	Menard, Christine Tidal Waves of O'Brien, Lyon & Osceola Co	1 min, 34.75 sec	2nd	
0	Miller, Laurie Sioux Co Athletes	0 min, 45.06 sec	Part	
0	Van Sloten, Susan Sioux Co Athletes	0 min, 46.66 sec	Part	



Divisio	Division: F_51_2				
Bib#	Name	Final Score	Place		
0	Wishman, Teresa Denison Wesco Ind	0 min, 56.22 sec	1st		
0	Wishman, Toni Denison Wesco Ind	0 min, 56.56 sec	2nd		
0	Vankalsbeek, Laura Sioux Co Athletes	1 min, 15.25 sec	3rd		



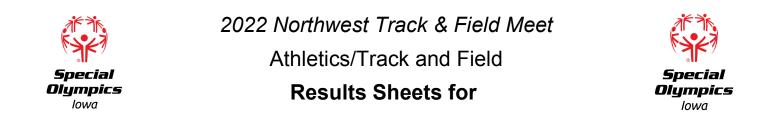


Divisio	n: M_16-21_1		
Bib#	Name	Final Score	Place
0	Arends, Talon Tidal Waves of O'Brien, Lyon & Osceola Co	1 min, 2.69 sec	1st





Divisio	n: M_22-29_1		
Bib#	Name	Final Score	Place
0	Jovel, Joshua Denison Wesco Ind	0 min, 51.69 sec	1st



Divisio	on: M_30-50_1		
Bib#	Name	Final Score	Place
0	Swearingen, Daniel Denison Wesco Ind	0 min, 44.38 sec	1st
0	Byker, Lucas Sioux Co Athletes	0 min, 46.85 sec	2nd
0	Boeck, Ryan Denison Wesco Ind	0 min, 56.22 sec	3rd



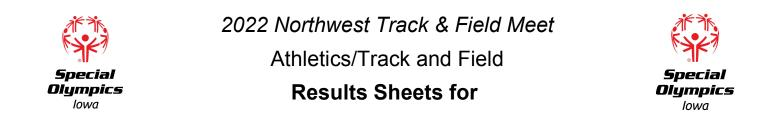


Divisio	n: M_30-50_2		
Bib#	Name	Final Score	Place
0	Johnson, Nick Denison Wesco Ind	0 min, 46.72 sec	1st





Divisio	n: M_30-50_3		
Bib#	Name	Final Score	Place
0	Paulson, Edward Sioux Co Athletes	1 min, 30.84 sec	1st



Divisio	Division: M_51_1					
Bib#	Name	Final Score	Place			
0	Wallin, David Sheldon VNU Panthers	1 min, 3.84 sec	1st			
0	Buckingham, Stuart Sioux Co Athletes	1 min, 9.00 sec	2nd			



2022 Northwest Track & Field Meet

Athletics/Track and Field

Results Sheets for

AT 200M Dash



Divisio	Division: 8-11_1				
Bib#	Name	Final Score	Place		
0	Nibelink, Aiden Tidal Waves of O'Brien, Lyon & Osceola Co	0 min, 46.54 sec	1st		



2022 Northwest Track & Field Meet

Athletics/Track and Field



Results Sheets for

AT 200M Dash

Divisio	n: F_16-21_1		
Bib#	Name	Final Score	Place
0	Kozora, Karrie Cherokee Schools	0 min, 35.91 sec	1st





Divisio	n: F_16-21_2		
Bib#	Name	Final Score	Place
0	Cvrk, Abigail Sioux City Knights	0 min, 54.20 sec	1st



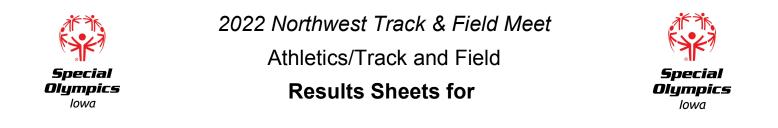


Divisio	n: F_22-29_1		
Bib#	Name	Final Score	Place
0	Copple, Jessica Sioux City Knights	0 min, 57.41 sec	1st





Divisio	n: F_30-50_1		
Bib#	Name	Final Score	Place
0	Bride, Amanda Sioux City Knights	0 min, 39.89 sec	1st

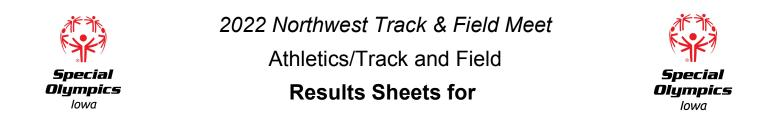


Divisio	Division: M_12-15_1				
Bib#	Name	Final Score	Place		
0	Koerselman, Carter Tidal Waves of O'Brien, Lyon & Osceola Co	0 min, 35.26 sec	1st		
0	Towne, Kolby Cherokee Schools	0 min, 41.41 sec	2nd		





Divisio	n: M_12-15_2		
Bib#	Name	Final Score	Place
0	Millikan, Jacob (Jake) Sioux City Knights	0 min, 41.63 sec	1st



Divisio	Division: M_16-21_1				
Bib#	Name	Final Score	Place		
0	Peterson, Jeremiah Sioux City Knights	0 min, 37.06 sec	1st		
0	Anfinson, Cole Sioux City Knights	0 min, 44.20 sec	2nd		





Divisio	n: M_22-29_1		
Bib#	Name	Final Score	Place
0	Privett, Cody Sioux City Knights	0 min, 34.94 sec	1st





Divisio	n: M_22-29_2		
Bib#	Name	Final Score	Place
0	Loghry, Braeden Sioux City Knights	0 min, 37.56 sec	1st





Divisio	n: M_30-50_1		
Bib#	Name	Final Score	Place
0	Pease, Jesse Sioux City Knights	0 min, 43.78 sec	1st







Divisio	n: F_30-50_1		
Bib#	Name	Final Score	Place
0	Bride, Amanda Sioux City Knights	1 min, 37.65 sec	1st



Athletics/Track and Field Results Sheets for

AT 400M Dash



Divisio	n: F_30-50_2		
Bib#	Name	Final Score	Place
0	Davis, Carolyne (Cari) Sioux City Knights	3 min, 23.00 sec	1st





Divisio	n: M_12-15_1		
Bib#	Name	Final Score	Place
0	Ankenman, Kaysen Marcus MMCRU Royals	2 min, 23.00 sec	1st





Divisio	n: M_16-21_1		
Bib#	Name	Final Score	Place
0	Van Regenmorter, Derek Sheldon Orabs	1 min, 40.00 sec	1st





Divisio	n: M_22-29_1		
Bib#	Name	Final Score	Place
0	Loghry, Braeden Sioux City Knights	1 min, 40.00 sec	1st







Divisio	n: M_30-50_1		
Bib#	Name	Final Score	Place
0	Pease, Jesse Sioux City Knights	1 min, 21.02 sec	1st



Athletics/Track and Field



Results Sheets for

AT 1500M Run

Divisio	n: M_16-21_1		
Bib#	Name	Final Score	Place
0	Wilson, Matthew Cherokee Schools	7 min, 30.41 sec	1st



Athletics/Track and Field



AT 25M Walk With Me



Divisio	n: M_22-29_1		
Bib#	Name	Final Score	Place
0	Moman, John (Dewey) Sioux City Knights	0 min, 35.69 sec	1st



Results Sheets for

AT 25M Walk With Me



Divisio	n: M_22-29_2		
Bib#	Name	Final Score	Place
0	Haglund, Skyler Sioux Center Haglund	0 min, 23.13 sec	1st



Athletics/Track and Field



Results Sheets for

AT 25M Walk

Divisio	n: F_51_1		
Bib#	Name	Final Score	Place
0	Barnes, Teresa Lynn Denison Wesco Ind	0 min, 21.37 sec	1st



Athletics/Track and Field Results Sheets for





Divisio	n: M_16-21_1		
Bib#	Name	Final Score	Place
0	Haas, John (Jt)	0 min, 14.44 sec	1st
	Sioux Center Comm School		200



Athletics/Track and Field



Results Sheets for

AT 4X100 Run Relay Unf

Divisio	on: UNF_JR_1		
Bib#	Name	Final Score	Place
0	Dacken, Lydia Tidal Waves of O'Brien, Lyon & Osceola Co	1 min, 14.94 sec	1st
0	Prins, Abby Jo Tidal Waves of O'Brien, Lyon & Osceola Co	1 min, 14.94 sec	1st
0	Koerselman, Carter Tidal Waves of O'Brien, Lyon & Osceola Co	1 min, 14.94 sec	1st
0	Prins, Toby Scott Tidal Waves of O'Brien, Lyon & Osceola Co	1 min, 14.94 sec	1st



2022 Northwest Track & Field Meet Athletics/Track and Field Results Sheets for



Divisio	on: UNF_SR_1		
Bib#	Name	Final Score	Place
0	Pease, Jesse Sioux City Knights	1 min, 10.81 sec	1st
0	Privett, Cody Sioux City Knights	1 min, 10.81 sec	1st
0	Gamble, Emmalie Marie Sioux City Knights	1 min, 10.81 sec	1st
0	Rasmussen, Natalie Elizabeth Sioux City Knights	1 min, 10.81 sec	1st





Divisio	on: UNF_SR_2		
Bib#	Name	Final Score	Place
0	Runge, Victoria (Tori) Tidal Waves of O'Brien, Lyon & Osceola Co	1 min, 27.28 sec	1st
0	Prins, Ryan Dale Tidal Waves of O'Brien, Lyon & Osceola Co	1 min, 27.28 sec	1st
0	VanderBurgh, Philip Tidal Waves of O'Brien, Lyon & Osceola Co	1 min, 27.28 sec	1st
0	Swenson, Amber Lynne Tidal Waves of O'Brien, Lyon & Osceola Co	1 min, 27.28 sec	1st
0	Leckband, Jonathan Tidal Waves of O'Brien, Lyon & Osceola Co	1 min, 38.77 sec	2nd
0	VanVoorst, Taylor Tidal Waves of O'Brien, Lyon & Osceola Co	1 min, 38.77 sec	2nd
0	Prins, Jeff Allen Tidal Waves of O'Brien, Lyon & Osceola Co	1 min, 38.77 sec	2nd
0	Prins, Hannah Olivia Tidal Waves of O'Brien, Lyon & Osceola Co	1 min, 38.77 sec	2nd



Athletics/Track and Field Results Sheets for





Divisio	on: F_SR_1		
Bib#	Name	Final Score	Place
0	Davis, Carolyne (Cari) Sioux City Knights	1 min, 39.63 sec	1st
0	Bride, Amanda Sioux City Knights	1 min, 39.63 sec	1st
0	Copple, Jessica Sioux City Knights	1 min, 39.63 sec	1st
0	Cvrk, Abigail Sioux City Knights	1 min, 39.63 sec	1st





Divisio	on: M_SR_1		
Bib#	Name	Final Score	Place
0	Millikan, Jacob (Jake) Sioux City Knights	1 min, 17.62 sec	1st
0	Betsworth, Mitchell Sioux City Knights	1 min, 17.62 sec	1st
0	Tigges, Ryan Sioux City Knights	1 min, 17.62 sec	1st
0	Anfinson, Cole Sioux City Knights	1 min, 17.62 sec	1st
0	Wheeler, Scott Sheldon VNU Panthers	1 min, 12.04 sec	2nd
0	List, John Sheldon VNU Panthers	1 min, 12.04 sec	2nd
0	DeBoer, Dan Sheldon VNU Panthers	1 min, 12.04 sec	2nd
0	Klein, Travis Sheldon VNU Panthers	1 min, 12.04 sec	2nd



Results Sheets for

AT 50M Walk



Divisio	n: F_12-15_1		
Bib#	Name	Final Score	Place
0	Altena, Joanna Orange City MOC-FV	0 min, 57.44 sec	1st



Results Sheets for

AT 50M Walk



Divisio	n: F_16-21_1		
Bib#	Name	Final Score	Place
0	Belden, Britany Sioux City Knights	0 min, 21.78 sec	1st





Divisio	n: F_30-50_1		
Bib#	Name	Final Score	Place
0	Woods, Tiffany Sheldon VNU Panthers	0 min, 30.62 sec	1st



2022 Northwest Track & Field Meet Athletics/Track and Field Results Sheets for



Divisio	n: F_30-50_2		
Bib#	Name	Final Score	Place
0	Wiegand, Michelle (Shelly) Sioux City Knights	0 min, 22.88 sec	1st



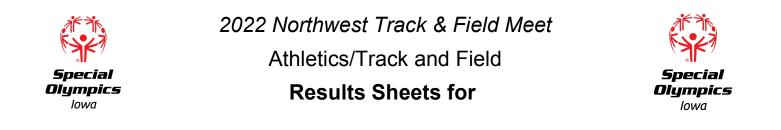


Divisio	n: F_51_1		
Bib#	Name	Final Score	Place
0	Wasmund, Barb Tidal Waves of O'Brien, Lyon & Osceola Co	0 min, 22.88 sec	1st





Divisio	n: M_22-29_1		
Bib#	Name	Final Score	Place
0	Parry, Benjamin Tidal Waves of O'Brien, Lyon & Osceola Co	1 min, 3.00 sec	1st



Division: M_30-50_1				
Bib#	Name	Final Score	Place	
0	Willson, Philip Denison Wesco Ind	0 min, 26.75 sec	1st	
0	Stoll, Matt Sheldon VNU Panthers	0 min, 34.96 sec	2nd	



2022 Northwest Track & Field Meet Athletics/Track and Field Results Sheets for




Division: M_30-50_2				
Bib#	Name	Final Score	Place	
0	Karlson, Jeffrey (Jeff) Sheldon VNU Panthers	0 min, 27.59 sec	1st	



2022 Northwest Track & Field Meet Athletics/Track and Field Results Sheets for



Divisio	n: M_51_1		
Bib#	Name	Final Score	Place
0	Scherff, Mike Denison Wesco Ind	0 min, 21.32 sec	1st



Divisio	on: M_51_2		
Bib#	Name	Final Score	Place
0	Weber, Lance Sheldon VNU Panthers	0 min, 37.07 sec	1st
0	Steffen, William Denison Wesco Ind	0 min, 37.80 sec	2nd
0	Delier, Jerry Sheldon VNU Panthers	0 min, 45.13 sec	3rd



Athletics/Track and Field

Results Sheets for



AT Mini Javelin 300gr Female / Male 8-15

Divisio	n: F_12-15_1		
Bib#	Name	Final Score	Place
0	Norby, Marissa Sioux City Knights	7m, 74.00cm	1st



Athletics/Track and Field

Special Olympics Iowa

Results Sheets for

AT Mini Javelin 300gr Female / Male 8-15

Divisic	on: F_22-29_1		
Bib#	Name	Final Score	Place
0	Pencil, Heather Sioux City Knights	7m, 80.00cm	1st






Divisio	n: F_22-29_2		
Bib#	Name	Final Score	Place
0	Ernst, Allison Sheldon VNU Panthers	9m, 66.00cm	1st

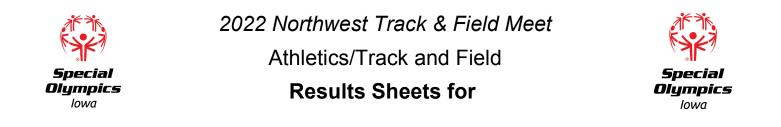




Divisio	n: F_30-50_1		
Bib#	Name	Final Score	Place
0	Wiersma, Monica Sioux Co Athletes	4m, 69.00cm	1st



Divisio	n: F_30-50_2		
Bib#	Name	Final Score	Place
0	Boote, Linda Sioux Co Athletes	10m, 14.00cm	1st
0	Maples, Nicole Sioux Co Athletes	6m, 20.00cm	2nd
0	Johnson, Naomi Sioux Co Athletes	5m, 76.00cm	3rd



Division: F_30-50_3					
Bib#	Name	Final Score	Place		
0	Buysman, April Sioux Co Athletes	7m, 91.00cm	1st		
0	Swoyer, Mary Sheldon VNU Panthers	7m, 79.00cm	2nd		





Divisio	n: M_8-11_1		
Bib#	Name	Final Score	Place
0	Bailey, Emmet Sioux Co Athletes	6m, 68.00cm	1st





Divisio	n: M_12-15_1		
Bib#	Name	Final Score	Place
0	Gaspar, Jose Orange City MOC-FV	4m, 51.00cm	1st



Athletics/Track and Field

Results Sheets for

AT Mini Javelin 400gr Men



Divisior	n: M_16-21_1		
Bib#	Name	Final Score	Place
0	Dunham, Jordan Sioux Co Athletes	14m, 70.00cm	1st



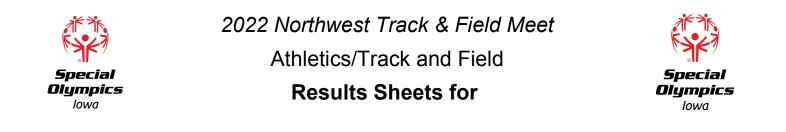
Athletics/Track and Field

Results Sheets for


AT Mini Javelin 400gr Men



Divisio	Division: M_16-21_2				
Bib#	Name	Final Score	Place		
0	VanTol, Jonathan (Jon) Sioux Co Athletes	8m, 97.00cm	1st		



Divisio	Division: M_16-21_3					
Bib#	Name	Final Score	Place			
0	Dine, Jimmy Sioux Co Athletes	16m, 32.00cm	1st			
0	Kinney, Jaydon Denison Wesco Ind	13m, 20.00cm	2nd			

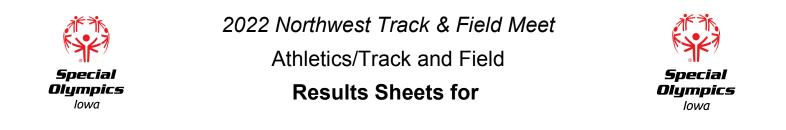


Divisio	Division: M_22-29_1					
Bib#	Name	Final Score	Place			
0	Peterson, Ethan D. Sheldon VNU Panthers	12m, 36.00cm	1st			
0	Alvarado, Kevin Denison Wesco Ind	12m, 10.00cm	2nd			





Divisio	n: M_22-29_2		
Bib#	Name	Final Score	Place
0	Lyman, James (JT) Timothy Sioux Co Athletes	14m, 60.00cm	1st



Divisio	n: M_30-50_1		
Bib#	Name	Final Score	Place
0	Carrell, Jed Denison Wesco Ind	10m, 92.00cm	1st
0	Boeck, Ryan Denison Wesco Ind	8m, 70.00cm	2nd
0	Lingle, Mike Denison Wesco Ind	8m, 66.00cm	3rd



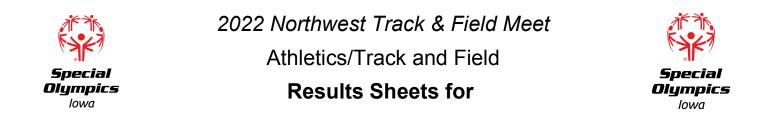


Divisio	on: M_30-50_2		
Bib#	Name	Final Score	Place
0	Swearingen, Daniel Denison Wesco Ind	7m, 64.00cm	1st





Divisio	n: M_30-50_3		
Bib#	Name	Final Score	Place
0	Byker, Lucas Sioux Co Athletes	13m, 95.00cm	1st



	Division: M_51_1					
Bib#	Name	Final Score	Place			
0	Krumm, Raymond (Keith) Sheldon VNU Panthers	9m, 18.00cm	1st			
0	Olerich, Brian Denison Wesco Ind	8m, 22.00cm	2nd			
0	Wallin, David Sheldon VNU Panthers	7m, 71.00cm	3rd			



2022 Northwest Track & Field Meet Athletics/Track and Field Results Sheets for



Division: M_51_2					
Bib#	Name	Final Score	Place		
0	Friedland, Bradford (Brad) Sheldon VNU Panthers	6m, 19.00cm	1st		



Athletics/Track and Field



Results Sheets for

AT Running Long Jump

Divisio	Division: F_16-21_1				
Bib#	Name	Final Score	Place		
0	Kozora, Mary Cherokee Schools	2m, 90.00cm	1st		



Athletics/Track and Field



Results Sheets for

AT Running Long Jump

Divisio	on: F_22-29_1		
Bib#	Name	Final Score	Place
0	Lampe, Tiffany Sioux Co Athletes	1m, 25.00cm	1st





Divisio	n: M_12-15_1		
Bib#	Name	Final Score	Place
0	Ankenman, Kaysen Marcus MMCRU Royals	1m, 37.00cm	1st





Divisio	n: M_30-50_1		
Bib#	Name	Final Score	Place
0	Todd, Shawn Sheldon VNU Panthers	1m, 15.00cm	1st





Divisio	n: M_30-50_2		
Bib#	Name	Final Score	Place
0	Wheeler, Scott Sheldon VNU Panthers	2m, 55.00cm	1st



Athletics/Track and Field

Results Sheets for

AT Shotput-Men



Divisio	n: M-22-29_5		
Bib#	Name	Final Score	Place
0	Janssen, Jesse Lee Jackson Sioux Co Athletes	7m, 11.00cm	1st



Athletics/Track and Field

Results Sheets for

AT Shotput-Men



Divisio	n: M_12-15_1		
Bib#	Name	Final Score	Place
0	Diaz, Blagemir Orange City MOC-FV	4m, 96.00cm	1st





Divisio	n: M_12-15_2		
Bib#	Name	Final Score	Place
0	Koerselman, Carter Tidal Waves of O'Brien, Lyon & Osceola Co	5m, 48.00cm	1st



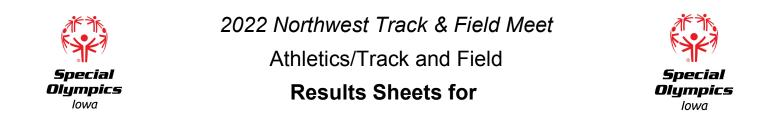


Divisio	n: M_16-21_1		
Bib#	Name	Final Score	Place
0	Alford, Tanner Tidal Waves of O'Brien, Lyon & Osceola Co	6m, 79.00cm	1st





Divisio	n: M_16-21_2		
Bib#	Name	Final Score	Place
0	Benson, Blake Sheldon VNU Panthers	5m, 95.00cm	1st




Divisio	Division: M_16-21_3					
Bib#	Name	Final Score	Place			
0	Bendixen, Christian Sioux Co Athletes	7m, 78.00cm	1st			
0	Shea, Ethan Orange City MOC-FV	6m, 11.00cm	2nd			





Divisio	n: M_16-21_4		
Bib#	Name	Final Score	Place
0	Randell, Christian Sioux Co Athletes	7m, 78.00cm	1st



Divisio	Division: M_22-29_1					
Bib#	Name	Final Score	Place			
0	Hunter, Austin Michael Sioux City Knights	5m, 50.00cm	1st			
0	VanVoorst, Taylor Tidal Waves of O'Brien, Lyon & Osceola Co	5m, 19.00cm	2nd			



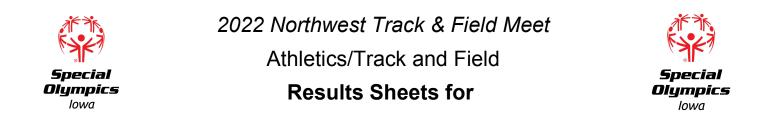


Divisio	n: M_22-29_2		
Bib#	Name	Final Score	Place
0	Leckband, Jonathan Tidal Waves of O'Brien, Lyon & Osceola Co	4m, 30.00cm	1st






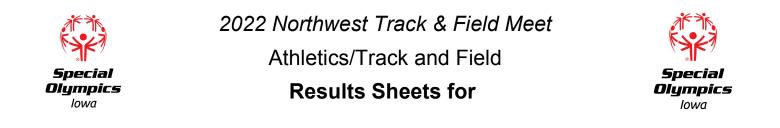
Divisio	n: M_22-29_3		
Bib#	Name	Final Score	Place
0	Magaril, Jordan Sheldon VNU Panthers	4m, 58.00cm	1st



Division: M_22-29_4				
Bib#	Name	Final Score	Place	
0	Wilbur, Alex Tidal Waves of O'Brien, Lyon & Osceola Co	8m, 67.00cm	1st	
0	Brosnan, James Sioux Co Athletes	8m, 13.00cm	2nd	
0	Carpenter, Spencer Sioux Co Athletes	7m, 67.00cm	3rd	



Divisio	on: M_30-50_1		
Bib#	Name	Final Score	Place
0	Karlson, Jeffrey (Jeff) Sheldon VNU Panthers	5m, 68.00cm	1st
0	Wassenaar, Chad Sheldon VNU Panthers	5m, 50.00cm	2nd
0	Todd, Shawn Sheldon VNU Panthers	3m, 0.00cm	3rd



Divisio	Division: M_30-50_2					
Bib#	Name	Final Score	Place			
0	Burroughs, Scott Denison Wesco Ind	8m, 98.00cm	1st			
0	Kramer, Michael (Mike) Sheldon VNU Panthers	7m, 60.00cm	2nd			



2022 Northwest Track & Field Meet Athletics/Track and Field Results Sheets for



Divisio	n: M_51_1		
Bib#	Name	Final Score	Place
0	Scherff, Mike Denison Wesco Ind	8m, 41.00cm	1st



Athletics/Track and Field

Results Sheets for

AT Shotput-Women



Divisio	Division: F_12-15_1					
Bib#	Name	Final Score	Place			
0	Esser, Amanda Orange City MOC-FV	5m, 34.00cm	1st			
0	Dacken, Lydia Tidal Waves of O'Brien, Lyon & Osceola Co	4m, 14.00cm	2nd			



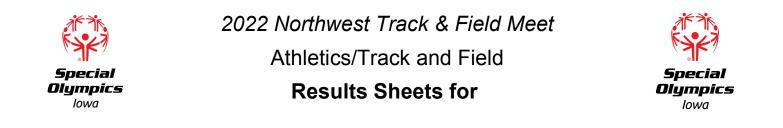


Divisio	n: F_16-21_1		
Bib#	Name	Final Score	Place
0	Kozora, Karrie Cherokee Schools	6m, 60.00cm	1st





Divisio	n: F_16-21_2		
Bib#	Name	Final Score	Place
0	Schott, Brooklyn Tidal Waves of O'Brien, Lyon & Osceola Co	6m, 42.00cm	1st



Divisio	n: F_22-29_1		
Bib#	Name	Final Score	Place
0	Lampe, Tiffany Sioux Co Athletes	4m, 50.00cm	1st
0	Copple, Jessica Sioux City Knights	4m, 25.00cm	2nd





Divisio	n: F_22-29_2		
Bib#	Name	Final Score	Place
0	Janssen, Stevie-Marie Sioux Co Athletes	5m, 32.00cm	1st



2022 Northwest Track & Field Meet Athletics/Track and Field Results Sheets for



Divisio	n: F_30_1		
Bib#	Name	Final Score	Place
0	Davis, Carolyne (Cari) Sioux City Knights	2m, 64.00cm	1st





Divisio	n: F_30_2		
Bib#	Name	Final Score	Place
0	Gembler, Ashley Sheldon VNU Panthers	3m, 55.00cm	1st





Divisio	n: F_30_3		
Bib#	Name	Final Score	Place
0	Celus, Cody Sheldon VNU Panthers	4m, 98.00cm	1st



2022 Northwest Track & Field Meet

Athletics/Track and Field



Results Sheets for

AT Softball Throw

Divisio	Division: F_8-11_1				
Bib#	Name	Final Score	Place		
0	Bouza, Ruby Hawarden West Sioux	9m, 19.00cm	1st		
0	Van Maaren, Ellen Sheldon Orabs	6m, 80.00cm	2nd		
0	Scheibler, Emma Sheldon Orabs	5m, 45.00cm	3rd		





Divisio	n: F_8-11_2		
Bib#	Name	Final Score	Place
0	VerMulm, Bailey Hawarden West Sioux	10m, 65.00cm	1st





Divisio	n: F_12-15_1		
Bib#	Name	Final Score	Place
0	Altena, Joanna Orange City MOC-FV	4m, 22.00cm	1st





Divisio	n: F_12-15_2		
Bib#	Name	Final Score	Place
0	Vermeer, Rose Sioux Center Comm School	3m, 42.00cm	1st





Divisio	n: F_12-15_3		
Bib#	Name	Final Score	Place
0	Mckenney, Ashley Hawarden West Sioux	6m, 0.00cm	1st





Divisio	n: F_12-15_4		
Bib#	Name	Final Score	Place
0	Weiler, Tessa Marcus MMCRU Royals	7m, 14.00cm	1st





Divisio	n: F_16-21_1		
Bib#	Name	Final Score	Place
0	Belden, Britany Sioux City Knights	10m, 11.00cm	1st





Divisio	n: F_16-21_3		
Bib#	Name	Final Score	Place
0	Plagge, Hannah Orange City MOC-FV	24m, 20.00cm	1st





Divisio	n: F_22-29_1		
Bib#	Name	Final Score	Place
0	Ahlers, Justina Sheldon VNU Panthers	3m, 75.00cm	1st





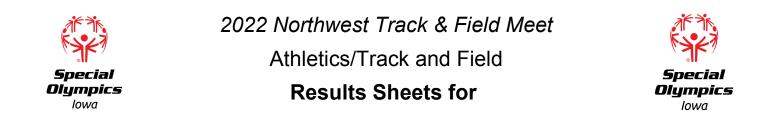
Divisio	n: F_22-29_2		
Bib#	Name	Final Score	Place
0	Fraga, Linda Sioux Co Athletes	12m, 98.00cm	1st



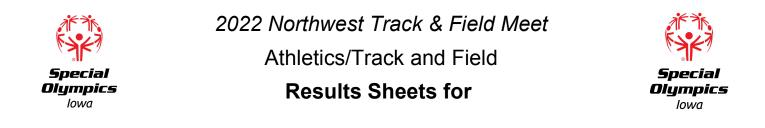





Divisio	Division: F_30-50_1				
Bib#	Name	Final Score	Place		
0	Gabhart, Katie Sioux Co Athletes	4m, 74.00cm	1st		



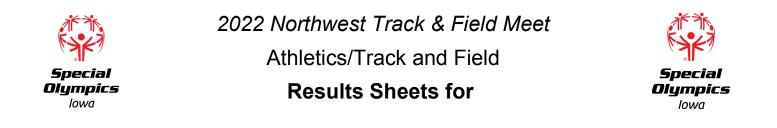
Divisic	Division: F_30-50_2					
Bib#	Name	Final Score	Place			
0	Goedken, Katie Sioux Co Athletes	4m, 93.00cm	1st			
0	Wiegand, Michelle (Shelly) Sioux City Knights	4m, 65.00cm	2nd			



Divisic	on: F_30-50_3		
Bib#	Name	Final Score	Place
0	Schwebach, Paula Sioux Co Athletes	8m, 54.00cm	1st
0	Roseland, Stephanie Sioux Co Athletes	7m, 41.00cm	2nd
0	VanderVeen, Emily Tidal Waves of O'Brien, Lyon & Osceola Co	7m, 27.00cm	3rd
0	Brunsting, Shelly Sioux Co Athletes	5m, 35.00cm	4th



Divisio	Division: F_30-50_4					
Bib#	Name	Final Score	Place			
0	Arens, Nicole Sheldon VNU Panthers	9m, 46.00cm	1st			
0	Herbst, Marisa Sioux Co Athletes	7m, 56.00cm	2nd			
0	Woods, Tiffany Sheldon VNU Panthers	5m, 12.00cm	3rd			



Divisio	Division: F_30-50_5					
Bib#	Name	Final Score	Place			
0	Seivert, Susan Tidal Waves of O'Brien, Lyon & Osceola Co	10m, 53.00cm	1st			
0	Lindberg, Jennifer Tidal Waves of O'Brien, Lyon & Osceola Co	10m, 11.00cm	2nd			





Division: F_51_1				
Bib#	Name	Final Score	Place	
0	Menard, Christine Tidal Waves of O'Brien, Lyon & Osceola Co	5m, 28.00cm	1st	





Divisic	on: F_51_2		
Bib#	Name	Final Score	Place
0	Vankalsbeek, Laura Sioux Co Athletes	7m, 12.00cm	1st
0	Wishman, Toni Denison Wesco Ind	6m, 46.00cm	2nd
0	Wishman, Teresa Denison Wesco Ind	5m, 96.00cm	3rd
0	Barnes, Teresa Lynn Denison Wesco Ind	5m, 89.00cm	4th
0	Fineran, Diane Denison Wesco Ind	2m, 97.00cm	5th



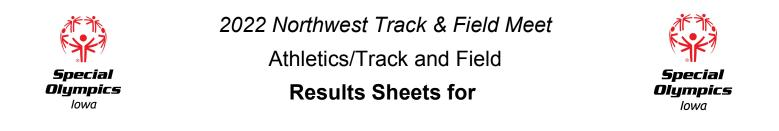


Divisio	n: F_51_3		
Bib#	Name	Final Score	Place
0	Wanninger, Lana Denison Wesco Ind	8m, 73.00cm	1st

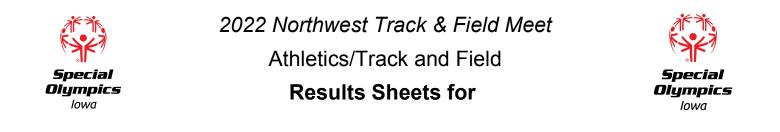




Divisio	Division: F_51_4				
Bib#	Name	Final Score	Place		
0	Miller, Laurie Sioux Co Athletes	5m, 10.00cm	1st		



Divisic	Division: F_51_5					
Bib#	Name	Final Score	Place			
0	Van Sloten, Susan Sioux Co Athletes	12m, 43.00cm	1st			
0	Wasmund, Barb Tidal Waves of O'Brien, Lyon & Osceola Co	8m, 74.00cm	2nd			



Divisio	Division: M_8-11_1					
Bib#	Name	Final Score	Place			
0	Gulker, Charlie Sioux Center Comm School	14m, 51.00cm	1st			
0	Nibelink, Aiden Tidal Waves of O'Brien, Lyon & Osceola Co	11m, 50.00cm	2nd			





Divisio	n: M_12-15_2		
Bib#	Name	Final Score	Place
0	Russell, Anthony (AJ) Marcus MMCRU Royals	11m, 57.00cm	1st



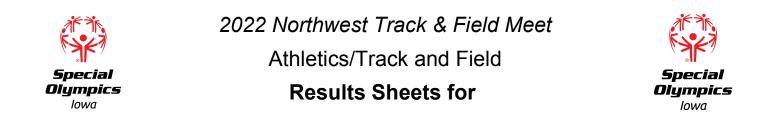


Divisio	n: M_16-21_1		
Bib#	Name	Final Score	Place
0	Haas, John (Jt) Sioux Center Comm School	7m, 46.00cm	1st






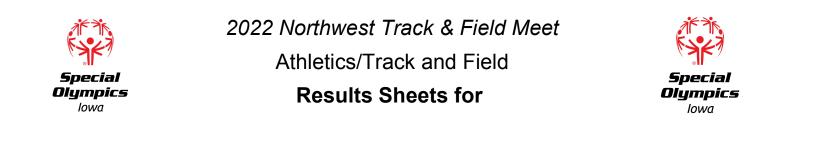
Divisio	n: M_16-21_2		
Bib#	Name	Final Score	Place
0	Kokenge, Skyler Sheldon VNU Panthers	7m, 44.00cm	1st



Divisio	Division: M_16-21_3					
Bib#	Name	Final Score	Place			
0	Louwagie, Noah Orange City MOC-FV	11m, 92.00cm	1st			
0	Arends, Talon Tidal Waves of O'Brien, Lyon & Osceola Co	7m, 77.00cm	2nd			



Divisio	Division: M_16-21_4					
Bib#	Name	Final Score	Place			
0	Woodall, Jaxon Marcus MMCRU Royals	23m, 65.00cm	1st			
0	Johnson, Ethan Marcus MMCRU Royals	2m, 35.00cm	2nd			



Divisio	on: M_16-21_5		
Bib#	Name	Final Score	Place
0	Heck, Colin Orange City MOC-FV	25m, 58.00cm	1st
0	Creery, Joshua Sioux Co Athletes	20m, 73.00cm	2nd
0	Van Regenmorter, Derek Sheldon Orabs	19m, 69.00cm	3rd





Divisio	n: M_22-29_1		
Bib#	Name	Final Score	Place
0	Moman, John (Dewey) Sioux City Knights	1m, 93.00cm	1st





Divisio	n: M_22-29_2		
Bib#	Name	Final Score	Place
0	Parry, Benjamin Tidal Waves of O'Brien, Lyon & Osceola Co	1m, 35.00cm	1st





Results	Sheets	for
---------	--------	-----

Divisio	n: M_22-29_3		
Bib#	Name	Final Score	Place
0	Haglund, Skyler Sioux Center Haglund	5m, 65.00cm	1st





Division:	M_22-29_4		
Bib# N	lame	Final Score	Place
	ovel, Joshua enison Wesco Ind	14m, 34.00cm	1st






Division: M_22-29_5				
Bib#	Name	Final Score	Place	
0	Byrd, Aries Sioux Co Athletes	4m, 93.00cm	1st	

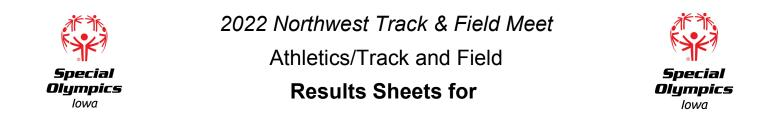




Division: M_30-50_1					
Bib#	Name	Final Score	Place		
0	Willson, Philip Denison Wesco Ind	4m, 93.00cm	1st		



Divisio	Division: M_30-50_2				
Bib#	Name	Final Score	Place		
0	Paulson, Edward Sioux Co Athletes	4m, 72.00cm	1st		
0	VanderBurgh, Philip Tidal Waves of O'Brien, Lyon & Osceola Co	4m, 20.00cm	2nd		



Division: M_30-50_3				
Bib#	Name	Final Score	Place	
0	Stoll, Matt Sheldon VNU Panthers	7m, 18.00cm	1st	
0	Johnson, Nick Denison Wesco Ind	6m, 93.00cm	2nd	





Divisio	n: M_30-50_4		
Bib#	Name	Final Score	Place
0	Buurman, Austin Sheldon VNU Panthers	7m, 34.00cm	1st





Divisio	n: M_30-50_5		
Bib#	Name	Final Score	Place
0	Brown, Ryan E Sioux Co Athletes	14m, 87.00cm	1st





Divisio	n: M_51_1		
Bib#	Name	Final Score	Place
0	Steffen, William Denison Wesco Ind	5m, 50.00cm	1st



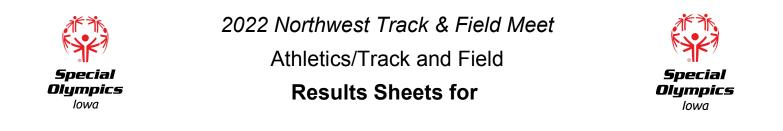
Special Olympics Iowa

Divisio	n: M_51_2		
Bib#	Name	Final Score	Place
0	Kruid, Daryl Sioux Co Athletes	7m, 60.00cm	1st





Divisio	n: M_51_3		
Bib#	Name	Final Score	Place
0	Buckingham, Stuart Sioux Co Athletes	7m, 60.00cm	1st



Divisic	n: M_51_4		
Bib#	Name	Final Score	Place
0	Clutter, Dan Denison Wesco Ind	10m, 43.00cm	1st
0	Delier, Jerry Sheldon VNU Panthers	7m, 73.00cm	2nd
0	Weber, Lance Sheldon VNU Panthers	5m, 85.00cm	3rd



Athletics/Track and Field



Results Sheets for

AT Standing Long Jump

Divisic	on: F_12-15_1		
Bib#	Name	Final Score	Place
0	Kline, Lily Cherokee Schools	1m, 48.00cm	1st



Athletics/Track and Field

Results Sheets for

AT Standing Long Jump



Divisio	n: F_12-15_2		
Bib#	Name	Final Score	Place
0	Younie, Catie Cherokee Schools	1m, 29.00cm	1st






Divisio	n: F_22-29_1		
Bib#	Name	Final Score	Place
0	Runge, Victoria (Tori) Tidal Waves of O'Brien, Lyon & Osceola Co	1m, 38.00cm	1st







Divisio	n: F_30-50_1		
Bib#	Name	Final Score	Place
0	Webb, Jessica Sheldon VNU Panthers	1m, 34.00cm	1st

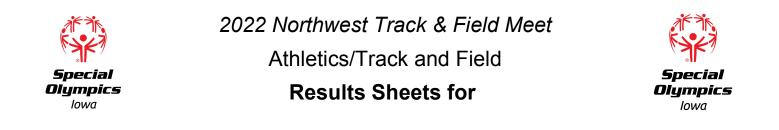


Division: M_12-15_1				
Bib#	Name	Final Score	Place	
0	Towne, Kolby Cherokee Schools	1m, 30.00cm	1st	
0	Wilson, Zachery Cherokee Schools	1m, 13.00cm	2nd	





Division: M_12-15_2					
Bib#	Name	Final Score	Place		
0	Summers, Aaron Sioux Center Comm School	1m, 28.00cm	1st		



Division: M_16-21_1				
Bib#	Name	Final Score	Place	
0	Peterson, Jeremiah Sioux City Knights	1m, 95.00cm	1st	
0	Alford, Tanner Tidal Waves of O'Brien, Lyon & Osceola Co	1m, 72.00cm	2nd	



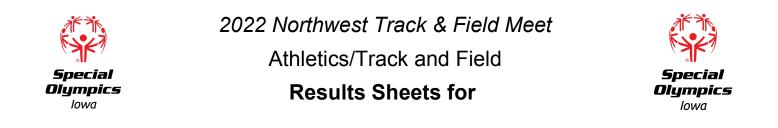


Divisio	n: M_22-29_1		
Bib#	Name	Final Score	Place
0	DeBoer, Dan Sheldon VNU Panthers	1m, 91.00cm	1st





Divisio	n: M_30-50_1		
Bib#	Name	Final Score	Place
0	Groen, Justin Sheldon VNU Panthers	1m, 22.00cm	1st



Divisic	Division: M_30-50_2				
Bib#	Name	Final Score	Place		
0	Kramer, Michael (Mike) Sheldon VNU Panthers	1m, 67.00cm	1st		
0	Klein, Travis Sheldon VNU Panthers	1m, 46.00cm	2nd		



2022 Northwest Track & Field Meet Athletics/Track and Field Results Sheets for



Divisio	n: M_51_1		
Bib#	Name	Final Score	Place
0	List, John Sheldon VNU Panthers	1m, 54.00cm	1st



Athletics/Track and Field

Results Sheets for

AT Tennis Ball Throw



Divisio	n: F_8-11_1		
Bib#	Name	Final Score	Place
0	Zeutenhorst, Claire Sheldon Orabs	1m, 89.00cm	1st



Athletics/Track and Field

Results Sheets for

AT Tennis Ball Throw



Divisio	n: F_16-21_1		
Bib#	Name	Final Score	Place
0	Van Kekerix, Shealyn Sheldon Orabs	4m, 32.00cm	1st



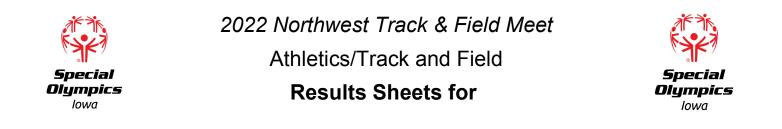


Division: M_8-11_2				
Bib#	Name	Final Score	Place	
0	Beldt, Damien Sheldon Orabs	7m, 61.00cm	1st	





Division: M_8-11_3					
Bib#	Name	Final Score	Place		
0	Vollink, Brayden Sheldon Orabs	10m, 73.00cm	1st		



Division: M_30-50_1				
Bib#	Name	Final Score	Place	
0	Rieks, Justin Sheldon VNU Panthers	2m, 43.00cm	1st	
0	Rieks, Justin Sheldon VNU Panthers	0 min, 41.28 sec	Part	



2022 Northwest Track & Field Meet Athletics/Track and Field Results Sheets for AT 800M Run



Division: M_16-21_1				
Bib#	Name	Final Score	Place	



Athletics/Track and Field



Results Sheets for

AT Mini Javelin 400gr Men

Division	: M_16_21_4		
Bib#	Name	Final Score	Place