



Results Sheets for AT 50M Dash

Divisio	n: 01		
Bib#	Name	Final Score	Place
0	Pugh, Kemree	0 min, 12.22 sec	1st
	Waverly Bremer Co Dreamrollers		150





Results Sheets for AT 50M Dash

Divisio	n: 02		
Bib#	Name	Final Score	Place
0	Chiasson, Olivia Jean St Ansgar Schools	0 min, 13.50 sec	1st





Divisio	Division: 03B					
Bib#	Name	Final Score	Place			
0	McCormick, Kayla Cedar Falls Schools	0 min, 13.56 sec	1st			





Divisio	Division: 03					
Bib#	Name	Final Score	Place			
0	Posekany, Hannah Cedar Falls Schools	0 min, 12.40 sec	1st			
0	Moreno, Mia Manchester West Delaware	0 min, 14.09 sec	3rd			





Divisio	Division: 04				
Bib#	Name	Final Score	Place		
0	Hagarty, Sylvia Josephine Waverly Bremer Co Dreamrollers	0 min, 21.59 sec	1st		
0	Blake, Shelby Cedar Falls Schools	0 min, 22.00 sec	2nd		





Divisio	n: 05		
Bib#	Name	Final Score	Place
0	Bierbrodt, Braelyn Osage MS/HS	0 min, 9.12 sec	1st
0	Ryan, Breezy Cedar Falls Schools	0 min, 9.56 sec	2nd
0	Enzenauer, Emma St Ansgar Schools	0 min, 9.97 sec	3rd





Divisio	on: 06		
Bib#	Name	Final Score	Place
0	Merry, Harley Rudd Rockford Marble Rock Sch	0 min, 12.00 sec	1st
0	DeSotel, Shelby Manchester Unlimited Services Inc	0 min, 12.25 sec	2nd
0	Lynch, Harley Cedar Falls River Hills	0 min, 12.44 sec	3rd





Divisio	n: 07B		
Bib#	Name	Final Score	Place
0	Curtis, Raelyn Starmont CSD	0 min, 15.81 sec	1st





Divisio	n: 07		
Bib#	Name	Final Score	Place
0	Andress, Heather Cedar Falls Schools	0 min, 16.21 sec	1st
0	Faaberg, Zoe Cedar Falls River Hills	0 min, 18.69 sec	2nd
0	Kuehl, Makenna Starmont CSD	0 min, 19.66 sec	3rd
0	Robinson, Mindy Starmont CSD	0 min, 20.18 sec	4th





Divisio	on: 08		
Bib#	Name	Final Score	Place
0	Denner, Haley Waverly Bremer Co Dreamrollers	0 min, 9.47 sec	1st
0	Ingels, Kameryn Oelwein Huskies	0 min, 9.75 sec	2nd
0	Behrends, Charlene Oelwein Huskies	0 min, 10.66 sec	3rd





Divisio	n: 09		
Bib#	Name	Final Score	Place
0	Ackerman, McKenzie Waterloo Goodwill	0 min, 12.50 sec	1st
0	Hart, McKenna Waverly Bremer Co Dreamrollers	0 min, 12.57 sec	2nd
0	Ackerman, Taryn Cedar Falls Schools	0 min, 14.81 sec	3rd





Divisio	n: 10		
Bib#	Name	Final Score	Place
0	Slaughter, Elizabeth Waterloo Goodwill	0 min, 18.53 sec	1st
0	Droppert, Katlyn Cedar Falls Comprehensive Systems	0 min, 20.10 sec	2nd





Divisio	n: 11		
Bib#	Name	Final Score	Place
0	Rans, Teresa Manchester Unlimited Services Inc	0 min, 17.34 sec	1st





Divisio	n: 12		
Bib#	Name	Final Score	Place
0	Maedge, Amber Cedar Falls Comprehensive Systems	0 min, 17.87 sec	1st





Divisio	Division: 13				
Bib#	Name	Final Score	Place		
0	Wyatt, Beth Charles City Osage Comp Sys	0 min, 16.25 sec	1st		
0	Hall, Margaret Guttenberg Imagine the Possibilities	0 min, 19.09 sec	2nd		





Divisio	n: 14		
Bib#	Name	Final Score	Place
0	Delarm, Janella Charles City Osage Comp Sys	0 min, 16.62 sec	1st





Divisio	Division: 15					
Bib#	Name	Final Score	Place			
0	Ingels, Cullen Oelwein Huskies	0 min, 11.97 sec	1st			
0	James, Jase St Ansgar Schools	0 min, 16.32 sec	2nd			





Divisio	Division: 16				
Bib#	Name	Final Score	Place		
0	Sprandol, Christopher Lee St Ansgar Schools	0 min, 8.81 sec	1st		





Divisio	on: 17		
Bib#	Name	Final Score	Place
0	Richards-Trask, Jacob Cedar Falls Schools	0 min, 9.50 sec	1st
0	Kruse, Jaret St Ansgar Schools	0 min, 10.25 sec	2nd
0	Jones, Jason Manchester West Delaware	0 min, 10.31 sec	3rd
0	Chiassen, David St Ansgar Schools	0 min, 13.59 sec	4th





Divisio	on: 18		
Bib#	Name	Final Score	Place
0	Bemer, Logan Manchester West Delaware	0 min, 10.34 sec	1st
0	Reams, Daniel Cedar Falls River Hills	0 min, 12.84 sec	2nd
0	Crawford, Trapper Cedar Falls River Hills	0 min, 13.90 sec	3rd
0	Growden, Jaxon Cedar Falls River Hills	0 min, 15.72 sec	4th





Divisio	n: 19		
Bib#	Name	Final Score	Place
0	Slaymaker, Noah Manchester West Delaware	0 min, 11.75 sec	1st
0	Benda, Izayah Cedar Falls River Hills	0 min, 13.22 sec	2nd
0	Griffin, Jaymason Cedar Falls River Hills	0 min, 13.37 sec	3rd
0	Vrba, Larry Jackson Junction Turkey Valley	0 min, 15.59 sec	4th





Divisio	n: 20		
Bib#	Name	Final Score	Place
0	Kruse, Jesse James St Ansgar Schools	0 min, 7.78 sec	1st





Divisio	on: 21		
Bib#	Name	Final Score	Place
0	Cunningham, Alex Cedar Falls Schools	0 min, 7.35 sec	1st
0	Klingman, Benjamin (Ben) Oelwein Huskies	0 min, 7.62 sec	2nd
0	Carreon, Immanuel Oelwein Huskies	0 min, 8.19 sec	3rd
0	Carver, Michael Oelwein Huskies	0 min, 8.40 sec	4th





Divisio	n: 22		
Bib#	Name	Final Score	Place
0	Bartholmey, Nathan Osage MS/HS	0 min, 8.13 sec	1st





Divisio	n: 23		
Bib#	Name	Final Score	Place
0	Carver, Victor (Vic) Oelwein Huskies	0 min, 7.37 sec	1st
0	Stitts, Jerome Nora Springs Central Springs CSD	0 min, 9.34 sec	2nd
0	Reed, Austin Starmont CSD	0 min, 9.50 sec	3rd
0	Slaymaker, Hunter Manchester West Delaware	0 min, 9.60 sec	4th
0	Millard, Jacob Cedar Falls River Hills	0 min, 10.96 sec	5th
0	Brustkern, Jake Cedar Falls Schools	0 min, 11.59 sec	6th





Divisio	n: 24		
Bib#	Name	Final Score	Place
0	Nobbs, Ean Rudd Rockford Marble Rock Sch	0 min, 10.00 sec	1st
0	O'Keefe, Conor Nora Springs Central Springs CSD	0 min, 11.41 sec	2nd





Divisio	on: 25		
Bib#	Name	Final Score	Place
0	Gassman, Isaac Cedar Falls River Hills	0 min, 11.62 sec	1st
0	Nelson, Asa Cedar Falls River Hills	0 min, 12.18 sec	2nd
0	Doering, Daniel Cedar Falls River Hills	0 min, 24.00 sec	3rd





Divisio	n: 27		
Bib#	Name	Final Score	Place
0	Heise, Allen Cedar Falls Schools	0 min, 9.18 sec	1st
0	Ruiz, Dillon Hudson Ruiz	0 min, 9.44 sec	2nd
0	Canfield, Seth Oelwein Huskies	0 min, 11.66 sec	3rd
0	Aikey, Mark Waverly Bremer Co Dreamrollers	0 min, 11.72 sec	4th





Divisio	n: 28		
Bib#	Name	Final Score	Place
0	Biermann, Mike Waverly Bremer Co Dreamrollers	0 min, 11.22 sec	1st





Divisio	on: 30		
Bib#	Name	Final Score	Place
0	Wills, Conner Cedar Falls Comprehensive Systems	0 min, 16.03 sec	1st
0	Wills, Cristian Cedar Falls Comprehensive Systems	0 min, 17.29 sec	2nd





Divisio	n: 31		
Bib#	Name	Final Score	Place
0	Tew, Lance Charles City Osage Comp Sys	0 min, 10.19 sec	1st





Divisio	n: 32		
Bib#	Name	Final Score	Place
0	Heinze, Zachary (Zach) Independence Team Em	0 min, 9.44 sec	1st
0	Good, Kevin Cedar Falls Comprehensive Systems	0 min, 11.28 sec	2nd
0	Brunko, Curtis Oelwein Huskies	0 min, 11.44 sec	3rd





Divisio	on: 33		
Bib#	Name	Final Score	Place
0	Terrill, Adam Charles City Osage Comp Sys	0 min, 9.79 sec	1st
0	Naill, Daniel Charles City Osage Comp Sys	0 min, 10.46 sec	2nd
0	Miles, Tracey Manchester Unlimited Services Inc	0 min, 10.63 sec	3rd
0	Hanson, Terry Cedar Falls Comprehensive Systems	0 min, 12.34 sec	4th
0	Olson, Chad Waverly Bremer Co Dreamrollers	0 min, 12.50 sec	5th
0	Brown, Jon Guttenberg Imagine the Possibilities	0 min, 13.00 sec	6th





Divisio	Division: 34				
Bib#	Name	Final Score	Place		
0	Sylvester, Daniel (Danny) Guttenberg Imagine the Possibilities	0 min, 17.19 sec	1st		
0	Morarend, Jesse Guttenberg Imagine the Possibilities	0 min, 19.44 sec	2nd		





Divisio	n: 35		
Bib#	Name	Final Score	Place
0	Johnson, Nick Charles City Osage Comp Sys	0 min, 23.38 sec	1st





Divisio	n: 36		
Bib#	Name	Final Score	Place
0	Shonka, Dean Waverly Bremer Co Dreamrollers	0 min, 10.91 sec	1st





Results Sheets for AT 100M Dash

Divisio	n: 01		
Bib#	Name	Final Score	Place
0	Jensen, Maya Helen Cedar Falls Schools	0 min, 22.65 sec	1st





Results Sheets for AT 100M Dash

Divisio	n: 02		
Bib#	Name	Final Score	Place
0	Brown, Becca Fayette Co Team Shooting Stars	0 min, 17.56 sec	1st
0	Steverson, Chloe Cedar Falls Schools	0 min, 18.07 sec	2nd
0	Weber, Ivy Waterloo Goodwill	0 min, 21.18 sec	3rd





Division: 03				
Bib#	Name	Final Score	Place	
0	Denner, Haley Waverly Bremer Co Dreamrollers	0 min, 20.75 sec	1st	
0	Dusold, Korin Waterloo Goodwill	0 min, 21.90 sec	2nd	





Divisio	n: 04		
Bib#	Name	Final Score	Place
0	Erickson, Hannah Independence Team Em	0 min, 23.31 sec	1st





Divisio	n: 05		
Bib#	Name	Final Score	Place
0	Henriksen, Morgan	0 min, 27.53 sec	1st





Divisio	n: 06		
Bib#	Name	Final Score	Place
0	Neher, Julea Waterloo Goodwill	0 min, 39.78 sec	1st





Divisio	n: 07		
Bib#	Name	Final Score	Place
0	Kiel, Candace (Candy) Fayette Co Team Shooting Stars	0 min, 19.06 sec	1st
0	Hessefort, Alicia Waterloo Goodwill	0 min, 22.31 sec	2nd
0	Powell, Amy Waterloo Goodwill	0 min, 25.75 sec	3rd
0	Hunt, Jodi Manchester Unlimited Services Inc	0 min, 28.84 sec	4th





Divisio	n: 08		
Bib#	Name	Final Score	Place
0	Paton, Kylie Waterloo Goodwill	0 min, 30.62 sec	1st





Divisio	n: 09		
Bib#	Name	Final Score	Place
0	Yarrington, Teresa Waterloo Goodwill	0 min, 41.10 sec	1st





Divisio	n: 10		
Bib#	Name	Final Score	Place
0	Bingaman, Judy Waterloo Goodwill	0 min, 46.75 sec	1st





Divisio	n: 11		
Bib#	Name	Final Score	Place
0	Woock, Jayden Cedar Falls Schools	0 min, 17.43 sec	1st





Divisio	Division: 12				
Bib#	Name	Final Score	Place		
0	Leacox, Davyd Cedar Falls Schools	0 min, 18.57 sec	1st		
0	Schlawin, Carter West Union North Fayette Valley	0 min, 18.75 sec	2nd		





Divisio	Division: 13				
Bib#	Name	Final Score	Place		
0	McGee, Caleb West Union North Fayette Valley	0 min, 22.31 sec	1st		
0	Boldt, Derek Cedar Falls River Hills	0 min, 23.93 sec	2nd		





Divisio	n: 14		
Bib#	Name	Final Score	Place
0	Stuva, Chanar Cedar Falls River Hills	0 min, 27.53 sec	1st





Divisio	n: 15		
Bib#	Name	Final Score	Place
0	Jones, Daemon Waterloo Goodwill	0 min, 15.78 sec	1st





Divisio	n: 16		
Bib#	Name	Final Score	Place
0	Purdy, Isaac Cedar Falls Schools	0 min, 14.47 sec	1st
0	Wright, Jason Waterloo Goodwill	0 min, 15.84 sec	2nd
0	Feist, Maxwell (Max) Cedar Falls Schools	0 min, 16.68 sec	3rd





Divisio	n: 17		
Bib#	Name	Final Score	Place
0	Peters-Sharp, Cameron Cedar Falls Schools	0 min, 21.50 sec	1st





Divisio	n: 18		
Bib#	Name	Final Score	Place
0	Fields, Dakota Cedar Falls River Hills	0 min, 20.84 sec	1st
0	Hass, Lewis Cedar Falls River Hills	0 min, 20.94 sec	2nd
0	Mostek, Cael Cedar Falls River Hills	0 min, 21.19 sec	3rd





Division: 19				
Bib#	Name	Final Score	Place	
0	Lyman, Chase Cedar Falls River Hills	0 min, 23.81 sec	1st	
0	Elser, Joseph (Joey) Cedar Falls Schools	0 min, 28.47 sec	2nd	





Divisio	on: 20		
Bib#	Name	Final Score	Place
0	Carreon, Christopher Oelwein Huskies	0 min, 15.28 sec	1st
0	Wiebbecke, Jeremy Waterloo Goodwill	0 min, 15.72 sec	2nd
0	Trevino, Mark Oelwein Huskies	0 min, 16.12 sec	3rd
0	Zika, Travis Waterloo Goodwill	0 min, 17.69 sec	4th





Division: 21				
Bib#	Name	Final Score	Place	
0	Bertrand, Brandon Guttenberg Imagine the Possibilities	0 min, 17.15 sec	1st	
0	Hansel, Logan Guttenberg Imagine the Possibilities	0 min, 17.38 sec	2nd	
0	Zumbach, Spencer Waterloo Goodwill	0 min, 17.47 sec	3rd	





Divisio	n: 22		
Bib#	Name	Final Score	Place
0	Lawton, Matthew Waterloo Goodwill	0 min, 23.69 sec	1st





Divisio	n: 23		
Bib#	Name	Final Score	Place
0	McKinley, Austin Waterloo Goodwill	0 min, 29.03 sec	1st





Divisio	n: 24		
Bib#	Name	Final Score	Place
0	Bess, Brian Waterloo Goodwill	0 min, 15.60 sec	1st
0	Heinze, John Independence Team Em	0 min, 16.46 sec	2nd
0	Wyant, Travis Waterloo Goodwill	0 min, 19.41 sec	3rd





Division: 25				
Bib#	Name	Final Score	Place	
0	Butler, Adam Waterloo Goodwill	0 min, 19.72 sec	1st	
0	Sankey, James Waterloo Goodwill	0 min, 21.82 sec	2nd	





Divisio	n: 26		
Bib#	Name	Final Score	Place
0	O'Day, Jason Waterloo Goodwill	0 min, 18.09 sec	1st
0	Rachut, Kevin Osage Rachut	0 min, 18.41 sec	2nd
0	Louch, Lester Waterloo Goodwill	0 min, 19.25 sec	3rd
0	Van Dorn, Michael Guttenberg Imagine the Possibilities	0 min, 21.03 sec	4th
0	Salisbury, Jeffrey (Jeff) Waterloo Goodwill	0 min, 21.94 sec	5th
0	Klassen, Scott Waterloo Goodwill	0 min, 22.41 sec	6th





Division: 27					
Bib#	Name	Final Score	Place		
0	Soy, Joseph (Joe) Waterloo Goodwill	0 min, 26.44 sec	1st		
0	Huedepohl, Jeff Waterloo Goodwill	0 min, 26.94 sec	2nd		





Division: 28				
Bib#	Name	Final Score	Place	
0	McFee, Marvin Waterloo Goodwill	0 min, 22.50 sec	1st	
0	McFee, Gary Waterloo Goodwill	0 min, 25.07 sec	2nd	





Divisio	Division: 29				
Bib#	Name	Final Score	Place		
0	McFee, Richard Waterloo Goodwill	0 min, 31.71 sec	1st		





Results Sheets for AT 100M Walk

Divisio	n: F1		
Bib#	Name	Final Score	Place
0	Kalenske, Kim Fayette Co Team Shooting Stars	0 min, 57.09 sec	1st





Results Sheets for AT 100M Walk

Divisio	n: F2		
Bib#	Name	Final Score	Place
0	Craun, Kayla Waterloo Goodwill	0 min, 13.24 sec	1st





Divisio	n: F3		
Bib#	Name	Final Score	Place
0	Lesh, Havenn Independence Team Em	0 min, 52.91 sec	1st





Division: F4					
Bib#	Name	Final Score	Place		
0	Kreb, Jody Waterloo Goodwill	0 min, 52.97 sec	1st		
0	Ernzen, Shelly Manchester Unlimited Services Inc	1 min, 7.97 sec	2nd		





Division: F6					
Bib#	Name	Final Score	Place		
0	Hill, Cindy Independence Team Em	0 min, 54.82 sec	1st		





Divisio	Division: F7				
Bib#	Name	Final Score	Place		
0	Berry, Denise Waterloo Goodwill	0 min, 53.93 sec	1st		





Divisio	n: F8		
Bib#	Name	Final Score	Place
0	Berryman, Valerie	1 min, 57.12 sec	1st





Division: M1				
Bib#	Name	Final Score	Place	
0	Leisinger, Andrew Fayette Co Team Shooting Stars	1 min, 3.53 sec	1st	
0	Zuck, Michael (Mike) Waterloo Goodwill	1 min, 9.53 sec	2nd	





Divisio	n: M2		
Bib#	Name	Final Score	Place
0	Danehy, Jesse Independence Team Em	1 min, 27.84 sec	1st





Divisio	Division: M3				
Bib#	Name	Final Score	Place		
0	Wevik, Ernie Oelwein Huskies		Part		





Divisio	n: M4		
Bib#	Name	Final Score	Place
0	Krebs, Collin Independence Team Em	0 min, 47.94 sec	1st





Divisio	Division: M6				
Bib#	Name	Final Score	Place		
0	Gonzalez, Jose (Joey) Fayette Co Team Shooting Stars	0 min, 47.06 sec	1st		
0	Moore, Stewart Fayette Co Team Shooting Stars		Part		





Divisio	n: M7		
Bib#	Name	Final Score	Place
0	Pierce, Roger Waterloo Goodwill	0 min, 55.91 sec	1st





Division: M8				
Bib#	Name	Final Score	Place	
0	Schares, Eugene	1 min, 2.16 sec	1st	



2020 Northeast Spring Games





Results Sheets for AT 200M Dash

Divisio	n: F1		
Bib#	Name	Final Score	Place
0	Green, Raven West Union North Fayette Valley	1 min, 13.69 sec	1st





Results Sheets for AT 200M Dash

Divisio	n: M1		
Bib#	Name	Final Score	Place
0	Ryan, Adam West Union North Fayette Valley	0 min, 37.54 sec	1st





Divisio	n: M2		
Bib#	Name	Final Score	Place
0	Polhans, Greg Guttenberg Imagine the Possibilities	0 min, 40.22 sec	1st





Divisio	n: M3		
Bib#	Name	Final Score	Place
0	Hess, Daniel (Danny) Waterloo Goodwill	0 min, 35.28 sec	1st





Results Sheets for AT 400M Dash

Divisio	Division: F1				
Bib#	Name	Final Score	Place		
0	Baldwin, Darinnesha West Union North Fayette Valley	1 min, 19.96 sec	1st		
0	Holden, Shelby West Union North Fayette Valley	1 min, 37.66 sec	2nd		





Divisio	n: F2		
Bib#	Name	Final Score	Place
0	Volker, Kourtney Independence Team Em	2 min, 33.00 sec	1st





Divisio	n: M2		
Bib#	Name	Final Score	Place
0	Giddens, Joseph (Joey) Manchester Unlimited Services Inc	1 min, 59.87 sec	1st





Divisio	n: M3		
Bib#	Name	Final Score	Place
0	Wieland, Joshua Independence Team Em	2 min, 6.84 sec	1st





Results Sheets for AT 400M Race Walk

Divisio	Division: F1					
Bib#	Name	Final Score	Place			
0	Hillman, Emilea Independence Team Em	4 min, 5.91 sec	1st			
0	Bass, Heather Fayette Co Team Shooting Stars	4 min, 13.16 sec	2nd			





Divisio	n: M1		
Bib#	Name	Final Score	Place
0	Becker, Justin Independence Team Em	3 min, 41.12 sec	1st





Divisio	n: M2		
Bib#	Name	Final Score	Place
0	Goodale, Tyler Osage MS/HS	3 min, 37.00 sec	1st





Results Sheets for AT 800M Race Walk

Divisio	n: F1		
Bib#	Name	Final Score	Place
0	Owings, Hazel Independence Team Em	8 min, 9.94 sec	1st





Results Sheets for AT 800M Race Walk

Divisio	n: F2		
Bib#	Name	Final Score	Place
0	Oelrich, Christine Fayette Co Team Shooting Stars	7 min, 22.75 sec	1st





Divisio	n: M1		
Bib#	Name	Final Score	Place
0	Rau, Chad Fayette Co Team Shooting Stars	8 min, 14.28 sec	1st





Divisio	n: M2		
Bib#	Name	Final Score	Place
0	Catt, Neal Fayette Co Team Shooting Stars	8 min, 6.34 sec	1st





Results Sheets for AT 25M Walk With Me

Divisio	n: F1		
Bib#	Name	Final Score	Place
0	Sauer, Paetra Wayerly Bremer Co Dreamrollers	0 min, 21.25 sec	1st





Results Sheets for AT 25M Walk With Me

Divisio	n: F2		
Bib#	Name	Final Score	Place
0	Knapp, Katie Kay Manchester West Delaware	0 min, 17.78 sec	1st





Divisio	n: F3		
Bib#	Name	Final Score	Place
0	Lenhart, Kassidy West Union North Fayette Valley	0 min, 20.79 sec	1st





Divisio	Division: M1				
Bib#	Name	Final Score	Place		
0	Young, Michael Edward Nora Springs Central Springs CSD	0 min, 14.68 sec	1st		





Divisio	Division: M2				
Bib#	Name	Final Score	Place		
0	Christensen, Cole Manchester West Delaware	0 min, 21.30 sec	1st		





Results Sheets for AT 25M Walk

Division: F2				
Bib#	Name	Final Score	Place	
0	Jenkins, Carrie Charles City Osage Comp Sys	0 min, 14.63 sec	1st	





Results Sheets for AT 25M Walk

Divisio	Division: F3					
Bib#	Name	Final Score	Place			
0	Muchmore, Vera Charles City Osage Comp Sys	0 min, 13.96 sec	1st			
0	Haeflinger, Lorna Charles City Osage Comp Sys	0 min, 19.65 sec	2nd			





Divisio	Division: F4				
Bib#	Name	Final Score	Place		
0	Stone, Tammy Delaware Co ARC	1 min, 53.00 sec	1st		





Results Sheets for AT 2K Race Walk

Divisio	n: M1		
Bib#	Name	Final Score	Place
0	McCarley, Randall (Randy) Independence Team Em	21 min, 23.44 sec	1st





Results Sheets for AT 4X100 M Unified Relay

Divisio	Division: F1			
Bib#	Name	Final Score	Place	
0	Buchholz, Kylie Jo Cedar Falls Schools	1 min, 22.94 sec	1st	
0	Posekany, Hannah Cedar Falls Schools	1 min, 22.94 sec	1st	
0	Craig, Cassidy Joy Cedar Falls Schools	1 min, 22.94 sec	1st	
0	Ryan, Breezy Cedar Falls Schools	1 min, 22.94 sec	1st	
0	Koehn, Paige Cedar Falls Schools	1 min, 31.41 sec	2nd	
0	Jensen, Maya Helen Cedar Falls Schools	1 min, 31.41 sec	2nd	
0	Nicol, Peyton Cedar Falls Schools	1 min, 31.41 sec	2nd	
0	Olson, Tavia Jamison Cedar Falls Schools	1 min, 31.41 sec	2nd	





Divisio	on: M1		
Bib#	Name	Final Score	Place
0	Steverson, Chloe Cedar Falls Schools	1 min, 14.00 sec	1st
0	Moes, Simon Cedar Falls Schools	1 min, 14.00 sec	1st
0	Kenkel, Joe Cedar Falls Schools	1 min, 14.00 sec	1st
0	Brinker, Owen Cedar Falls Schools	1 min, 14.00 sec	1st





Divisio	n:		
Bib#	Name	Final Score	Place
0	Craig, Cassidy Joy Cedar Falls Schools		1st
0	Brinker, Owen Cedar Falls Schools		1st
0	Moes, Simon Cedar Falls Schools		1st
0	Steverson, Chloe Cedar Falls Schools		1st
0	Ryan, Breezy Cedar Falls Schools		1st
0	Kenkel, Joe Cedar Falls Schools		1st
0	Posekany, Hannah Cedar Falls Schools		1st
0	Buchholz, Kylie Jo Cedar Falls Schools		1st
0	Olson, Tavia Jamison Cedar Falls Schools		2nd
0	Nicol, Peyton Cedar Falls Schools		2nd





Bib#	Name	Final Score	Place
0	Jensen, Maya Helen Cedar Falls Schools		2nd
0	Koehn, Paige Cedar Falls Schools		2nd



2020 Northeast Spring Games

Athletics/Track and Field



Results Sheets for AT 4X100 Race Walk Relay

Divisio	on: F1		
Bib#	Name	Final Score	Place
0	Kalenske, Kim Fayette Co Team Shooting Stars	3 min, 31.50 sec	1st
0	Oelrich, Christine Fayette Co Team Shooting Stars	3 min, 31.50 sec	1st
0	Bass, Heather Fayette Co Team Shooting Stars	3 min, 31.50 sec	1st
0	Brown, Becca Fayette Co Team Shooting Stars	3 min, 31.50 sec	1st





Divisio	n: M1		
Bib#	Name	Final Score	Place
0	Wevik, Ernie Oelwein Huskies	3 min, 30.19 sec	1st
0	Ciesielski, Jessica Oelwein Huskies	3 min, 30.19 sec	1st
0	McMillan, Tom Oelwein Huskies	3 min, 30.19 sec	1st
0	Tharp, Jerry Oelwein Huskies	3 min, 30.19 sec	1st
0	Kreb, Jody Waterloo Goodwill	5 min, 13.00 sec	2nd
0	Berry, Denise Waterloo Goodwill	5 min, 13.00 sec	2nd
0	Zuck, Michael (Mike) Waterloo Goodwill	5 min, 13.00 sec	2nd
0	Pierce, Roger Waterloo Goodwill	5 min, 13.00 sec	2nd





Divisio	n: M2		
Bib#	Name	Final Score	Place
0	Lesh, Havenn Independence Team Em	3 min, 59.97 sec	1st
0	Hillman, Emilea Independence Team Em	3 min, 59.97 sec	1st
0	Becker, Justin Independence Team Em	3 min, 59.97 sec	1st
0	Owings, Hazel Independence Team Em	3 min, 59.97 sec	1st
0	Basu, Keya Waterloo Goodwill	4 min, 9.44 sec	2nd
0	Matthias, Duane Waterloo Goodwill	4 min, 9.44 sec	2nd
0	Schares, Eugene Waterloo Goodwill	4 min, 9.44 sec	2nd
0	Craun, Kayla Waterloo Goodwill	4 min, 9.44 sec	2nd





Divisio	on: M3		
Bib#	Name	Final Score	Place
0	Reese, Suzette (Suzie) Independence Team Em	5 min, 10.28 sec	1st
0	Krebs, Collin Independence Team Em	5 min, 10.28 sec	1st
0	Hill, Cindy Independence Team Em	5 min, 10.28 sec	1st
0	Danehy, Jesse Independence Team Em	5 min, 10.28 sec	1st





Divisio	n: M4		
Bib#	Name	Final Score	Place
0	Gonzalez, Jose (Joey) Fayette Co Team Shooting Stars	4 min, 9.57 sec	1st
0	Rau, Chad Fayette Co Team Shooting Stars	4 min, 9.57 sec	1st
0	Catt, Neal Fayette Co Team Shooting Stars	4 min, 9.57 sec	1st
0	Leisinger, Andrew Fayette Co Team Shooting Stars	4 min, 9.57 sec	1st





Results Sheets for AT 4X100 Run Relay

Divisio	n: F1		
Bib#	Name	Final Score	Place
0	Dusold, Korin Waterloo Goodwill	1 min, 32.57 sec	1st
0	Wiebbecke, Brittany Waterloo Goodwill	1 min, 32.57 sec	1st
0	Powell, Amy Waterloo Goodwill	1 min, 32.57 sec	1st
0	Weber, Ivy Waterloo Goodwill	1 min, 32.57 sec	1st





Divisio	n: F2		
Bib#	Name	Final Score	Place
0	Hessefort, Alicia Waterloo Goodwill	2 min, 17.34 sec	1st
0	Neher, Julea Waterloo Goodwill	2 min, 17.34 sec	1st
0	Henriksen, Morgan Waterloo Goodwill	2 min, 17.34 sec	1st
0	Paton, Kylie Waterloo Goodwill	2 min, 17.34 sec	1st





Divisio	n: M1		
Bib#	Name	Final Score	Place
0	Carver, Victor (Vic) Oelwein Huskies	1 min, 13.00 sec	1st
0	Carreon, Immanuel Oelwein Huskies	1 min, 13.00 sec	1st
0	Behrends, Charlene Oelwein Huskies	1 min, 13.00 sec	1st
0	Klingman, Benjamin (Ben) Oelwein Huskies	1 min, 13.00 sec	1st
0	Heinze, John Independence Team Em	1 min, 35.91 sec	2nd
0	Wieland, Joshua Independence Team Em	1 min, 35.91 sec	2nd
0	Erickson, Hannah Independence Team Em	1 min, 35.91 sec	2nd
0	Volker, Kourtney Independence Team Em	1 min, 35.91 sec	2nd
0	Ferrell, Hannah Cedar Falls Schools	4 min, 43.75 sec	3rd
0	McCormick, Kayla Cedar Falls Schools	4 min, 43.75 sec	3rd





Divisio	Division: M1				
Bib#	Name	Final Score	Place		
0	Kreger, Joshua Cedar Falls Schools	4 min, 43.75 sec	3rd		
0	Peters-Sharp, Cameron Cedar Falls Schools	4 min, 43.75 sec	3rd		





Divisio	on: M2		
Bib#	Name	Final Score	Place
0	McFee, Richard Waterloo Goodwill	2 min, 33.56 sec	1st
0	Huedepohl, Jeff Waterloo Goodwill	2 min, 33.56 sec	1st
0	Bingaman, Judy Waterloo Goodwill	2 min, 33.56 sec	1st
0	McKinley, Austin Waterloo Goodwill	2 min, 33.56 sec	1st





Divisio	on: M3		
Bib#	Name	Final Score	Place
0	Woock, Jayden Cedar Falls Schools	1 min, 21.94 sec	1st
0	Thornton, Noah Cedar Falls Schools	1 min, 21.94 sec	1st
0	Leacox, Davyd Cedar Falls Schools	1 min, 21.94 sec	1st
0	Richards-Trask, Jacob Cedar Falls Schools	1 min, 21.94 sec	1st





Divisio	n: M4B		
Bib#	Name	Final Score	Place
0	Heise, Allen Cedar Falls Schools	1 min, 11.44 sec	1st
0	Cunningham, Alex Cedar Falls Schools	1 min, 11.44 sec	1st
0	Gleissner, Dakota Cedar Falls Schools	1 min, 11.44 sec	1st
0	Purdy, Isaac Cedar Falls Schools	1 min, 11.44 sec	1st





Division: M4			
Bib#	Name	Final Score	Place
0	Carver, Jeremiah Oelwein Huskies		
0	Ingels, Kameryn Oelwein Huskies		
0	Carver, Michael Oelwein Huskies		
0	Canfield, Seth Oelwein Huskies		
0	Zika, Travis Waterloo Goodwill	1 min, 11.34 sec	1st
0	Bess, Brian Waterloo Goodwill	1 min, 11.34 sec	1st
0	Wiebbecke, Jeremy Waterloo Goodwill	1 min, 11.34 sec	1st
0	Hess, Daniel (Danny) Waterloo Goodwill	1 min, 11.34 sec	1st
0	Jones, Daemon Waterloo Goodwill	1 min, 13.43 sec	3rd
0	Houdek, Roman Waterloo Goodwill	1 min, 13.43 sec	3rd





Division: M4			
Bib#	Name	Final Score	<u>Place</u>
0	Zumbach, Spencer Waterloo Goodwill	1 min, 13.43 sec	3rd
0	Wright, Jason Waterloo Goodwill	1 min, 13.43 sec	3rd
0	Bertrand, Brandon Guttenberg Imagine the Possibilities	1 min, 16.00 sec	4th
0	Hansel, Logan Guttenberg Imagine the Possibilities	1 min, 16.00 sec	4th
0	Van Dorn, Michael Guttenberg Imagine the Possibilities	1 min, 16.00 sec	4th
0	Polhans, Greg Guttenberg Imagine the Possibilities	1 min, 16.00 sec	4th
0	Carreon, Christopher Oelwein Huskies	1 min, 16.97 sec	5th
0	Trevino, Mark Oelwein Huskies	1 min, 16.97 sec	5th
0	Twaites, Patrick Oelwein Huskies	1 min, 16.97 sec	5th
0	Ohl, Spencer Riley Oelwein Huskies	1 min, 16.97 sec	5th





Division: M5				
Bib#	Name	Final Score	Place	
0	Lawton, Matthew Waterloo Goodwill	1 min, 35.03 sec	1st	
0	Sankey, James Waterloo Goodwill	1 min, 35.03 sec	1st	
0	Butler, Adam Waterloo Goodwill	1 min, 35.03 sec	1st	
0	Brandenburg, Michael Waterloo Goodwill	1 min, 35.03 sec	1st	
0	Louch, Lester Waterloo Goodwill	1 min, 40.34 sec	2nd	
0	Wyant, Travis Waterloo Goodwill	1 min, 40.34 sec	2nd	
0	O'Day, Jason Waterloo Goodwill	1 min, 40.34 sec	2nd	
0	McFee, Marvin Waterloo Goodwill	1 min, 40.34 sec	2nd	





Divisio	on: M6		
Bib#	Name	Final Score	Place
0	Klassen, Scott Waterloo Goodwill	2 min, 5.81 sec	1st
0	McFee, Gary Waterloo Goodwill	2 min, 5.81 sec	1st
0	Salisbury, Jeffrey (Jeff) Waterloo Goodwill	2 min, 5.81 sec	1st
0	Soy, Joseph (Joe) Waterloo Goodwill	2 min, 5.81 sec	1st





Results Sheets for AT 50M Walk

Divisio	Division: F1				
Bib#	Name	Final Score	Place		
0	Pleas, Sierra Wayerly Bremer Co Dreamrollers	0 min, 29.56 sec	1st		





Results Sheets for AT 50M Walk

Divisio	n: F2		
Bib#	Name	Final Score	Place
0	Ciesielski, Jessica Oelwein Huskies	0 min, 32.56 sec	1st





Divisio	Division: F3				
Bib#	Name	Final Score	Place		
0	Meyer, Jillian Louise Waverly Bremer Co Dreamrollers	0 min, 20.62 sec	1st		
0	Leisinger, Tina Waverly Bremer Co Dreamrollers	0 min, 23.03 sec	2nd		





Divisio	n: F4		
Bib#	Name	Final Score	Place
0	Ernzen, Shelly Manchester Unlimited Services Inc	0 min, 33.66 sec	1st





Division: F6				
Bib#	Name	Final Score	Place	
0	Reese, Suzette (Suzie) Independence Team Em	0 min, 38.91 sec	1st	





Divisio	Division: M1					
Bib#	Name	Final Score	Place			
0	Pingree, Andrew Oelwein Huskies	0 min, 21.22 sec	1st			
0	Wiebbecke, Robert Waverly Bremer Co Dreamrollers	0 min, 23.97 sec	2nd			





Divisio	n: M2		
Bib#	Name	Final Score	Place
0	Haight, Kyle Manchester Unlimited Services Inc	0 min, 21.18 sec	1st





Divisio	n: M3		
Bib#	Name	Final Score	Place
0	Boll, Brian Manchester Unlimited Services Inc	0 min, 42.37 sec	1st





Divisio	n: M4		
Bib#	Name	Final Score	Place
0	Griffen, Doug Guttenberg Imagine the Possibilities	0 min, 26.44 sec	1st
0	Tharp, Jerry Oelwein Huskies	0 min, 29.87 sec	2nd
0	Spoden, Michael Manchester Unlimited Services Inc	0 min, 30.90 sec	3rd





Divisio	Division: M5				
Bib#	Name	Final Score	Place		
0	Anderegg, Mike Guttenberg Imagine the Possibilities				
0	Falck, Richard Fayette Co Team Shooting Stars	0 min, 22.69 sec	1st		





Divisio	n: M6		
Bib#	Name	Final Score	Place
0	McMillan, Tom Oelwein Huskies	0 min, 22.19 sec	1st





Divisio	n: M7		
Bib#	Name	Final Score	Place
0	McMichael, David Lynn Charles City Osage Comp Sys	0 min, 20.32 sec	1st





Results Sheets for AT High Jump

Divisio	Division: M1				
Bib#	Name	Final Score	Place		
0	Wieland, Joshua Independence Team Em	1m, 28.00cm	1st		





Results Sheets for AT Mini Javelin 300gr Female / Male 8-15

Division: F01				
Bib#	Name	Final Score	Place	
0	Roby, Alisea Cedar Falls Schools	8m, 0.00cm	1st	
0	Kalenske, Kim Fayette Co Team Shooting Stars	4m, 56.00cm	2nd	





Divisio	n: F02		
Bib#	Name	Final Score	Place
0	Posekany, Hannah Cedar Falls Schools	6m, 68.00cm	1st





Divisio	on: F03		
Bib#	Name	Final Score	Place
0	Merry, Harley Rudd Rockford Marble Rock Sch	10m, 44.00cm	1st





Division: F04				
Bib#	Name	Final Score	Place	
0	Steverson, Chloe Cedar Falls Schools	13m, 90.00cm	1st	
0	Brown, Becca Fayette Co Team Shooting Stars	12m, 30.00cm	2nd	
0	Weber, Ivy Waterloo Goodwill	11m, 93.00cm	3rd	





Divisio	n: F05		
Bib#	Name	Final Score	Place
0	Lynch, Harley Cedar Falls River Hills	9m, 23.00cm	1st





Divisio	n: F06		
Bib#	Name	Final Score	Place
0	Hermanson, Megan Cedar Falls Schools	6m, 35.00cm	1st





Divisio	n: F07		
Bib#	Name	Final Score	Place
0	Behrends, Charlene Oelwein Huskies	10m, 10.00cm	1st





Divisio	n: F08		
Bib#	Name	Final Score	Place
0	Dusold, Korin	13m, 90.00cm	1st





Divisio	on: F09		
Bib#	Name	Final Score	Place
0	Oelrich, Christine Fayette Co Team Shooting Stars	8m, 10.00cm	1st
0	Bass, Heather Fayette Co Team Shooting Stars	6m, 34.00cm	2nd





Divisio	n: F10		
Bib#	Name	Final Score	Place
0	Reese, Suzette (Suzie) Independence Team Em	7m, 20.00cm	1st





Divisio	Division: M01				
Bib#	Name	Final Score	Place		
0	Thornton, Noah Cedar Falls Schools	11m, 65.00cm	1st		





Results Sheets for

Division	n: M02		
Bib#	Name	Final Score	Place

0 Bischoff, Robert (Robbie)

Grundy Center Comm Sch





Divisio	n: M03		
Bib#	Name	Final Score	Place
0	Boldt, Derek Cedar Falls River Hills	7m, 57.00cm	1st





Results Sheets for AT Mini Javelin 400gr Men

Divisio	n: M01		
Bib#	Name	Final Score	Place
0	Lippert, Paxton Cedar Falls Schools	9m, 74.00cm	1st





Results Sheets for AT Mini Javelin 400gr Men

Divisio	n: M02		
Bib#	Name	Final Score	Place
0	Kreger, Joshua Cedar Falls Schools	10m, 33.00cm	1st





Divisio	n: M03		
Bib#	Name	Final Score	Place
0	Benda, Izayah Cedar Falls River Hills	11m, 24.00cm	1st





Divisio	Division: M04				
Bib#	Name	Final Score	Place		
0	Peters-Sharp, Cameron Cedar Falls Schools	12m, 74.00cm	1st		
0	Arends, Robert (RJ) Rudd Rockford Marble Rock Sch	5m, 34.00cm	2nd		





Divisio	n: M05		
Bib#	Name	Final Score	Place
0	Nobbs, Ean Rudd Rockford Marble Rock Sch	8m, 50.00cm	1st





Divisio	n: M06		
Bib#	Name	Final Score	Place
0	Nelson, Asa Cedar Falls River Hills	6m, 36.00cm	1st





Divisio	n: M07		
Bib#	Name	Final Score	Place
0	Hass, Lewis Cedar Falls River Hills	9m, 78.00cm	1st





Divisio	Division: M08				
Bib#	Name	Final Score	Place		
0	Fields, Dakota Cedar Falls River Hills	11m, 87.00cm	1st		





Divisio	Division: M09					
Bib#	Name	Final Score	Place			
0	Hansel, Logan Guttenberg Imagine the Possibilities	16m, 0.00cm	1st			
0	Zumbach, Spencer Waterloo Goodwill	14m, 90.00cm	2nd			





Divisio	n: M10		
Bib#	Name	Final Score	Place
0	Bertrand, Brandon Guttenberg Imagine the Possibilities	14m, 82.00cm	1st





Divisio	Division: M11					
Bib#	Name	Final Score	Place			
0	Moore, Stewart Fayette Co Team Shooting Stars	14m, 58.00cm	1st			
0	Soy, Joseph (Joe) Waterloo Goodwill	10m, 49.00cm	2nd			





Divisio	on: M12		
Bib#	Name	Final Score	Place
0	Van Dorn, Michael Guttenberg Imagine the Possibilities	15m, 43.00cm	1st
0	Wyant, Travis Waterloo Goodwill	12m, 25.00cm	2nd
0	Becker, Justin Independence Team Em	11m, 80.00cm	3rd
0	O'Day, Jason Waterloo Goodwill	9m, 20.00cm	4th





Divisio	Division: M13					
Bib#	Name	Final Score	Place			
0	Polhans, Greg Guttenberg Imagine the Possibilities	24m, 40.00cm	1st			
0	Louch, Lester Waterloo Goodwill	17m, 30.00cm	2nd			





Divisio	Division: M14					
Bib#	Name	Final Score	Place			
0	Heinze, John Independence Team Em	22m, 0.00cm	1st			
0	Butler, Adam Waterloo Goodwill	11m, 88.00cm	2nd			





Divisio	n: M15		
Bib#	Name	Final Score	Place
0	Pierce, Roger Waterloo Goodwill	7m, 97.00cm	1st





Results Sheets for AT Running Long Jump

Divisio	n: M1		
Bib#	Name	Final Score	Place
0	Trevino, Mark	2m, 45.00cm	1st





Results Sheets for AT Shotput-Men

Divisio	n: M01		
Bib#	Name	Final Score	Place
0	Moes, Simon Cedar Falls Schools	8m, 30.00cm	1st





Results Sheets for AT Shotput-Men

Divisio	n: M02		
Bib#	Name	Final Score	Place
0	Purdy, Isaac Cedar Falls Schools	7m, 0.00cm	1st





Divisio	Division: M03					
Bib#	Name	Final Score	Place			
0	Gleissner, Dakota Cedar Falls Schools	9m, 40.00cm	1st			
0	Jones, Daemon Waterloo Goodwill	8m, 10.00cm	2nd			





Divisio	n: M04		
Bib#	Name	Final Score	Place
0	Aikey, Mark Waverly Bremer Co Dreamrollers	4m, 70.00cm	1st





Divisio	n: M05		
Bib#	Name	Final Score	Place
0	Lawton, Matthew Waterloo Goodwill	6m, 30.00cm	1st





Division: M06				
Bib#	Name	Final Score	Place	
0	Zika, Travis Waterloo Goodwill	8m, 81.00cm	1st	
0	Heise, Allen Cedar Falls Schools	6m, 79.00cm	2nd	





Divisio	n: M07		
Bib#	Name	Final Score	Place
0	Wiebbecke, Jeremy Waterloo Goodwill	8m, 60.00cm	1st





Divisio	Division: M08				
Bib#	Name	Final Score	Place		
0	Sankey, James Waterloo Goodwill	3m, 96.00cm	1st		





Divisio	n: M09		
Bib#	Name	Final Score	Place
0	Bess, Brian Waterloo Goodwill	5m, 98.00cm	1st
0	Griffen, Doug Guttenberg Imagine the Possibilities	5m, 12.00cm	2nd





Divisio	n: M10		
Bib#	Name	Final Score	Place
0	Heinze, Zachary (Zach) Independence Team Em	9m, 0.00cm	1st





Divisio	Division: M11				
Bib#	Name	Final Score	Place		
0	McMillan, Tom Oelwein Huskies	7m, 70.00cm	1st		





Results Sheets for AT Shotput-Women

Divisio	Division: F1					
Bib#	Name	Final Score	Place			
0	Mortl, Adia Cedar Falls Schools	3m, 10.00cm	1st			
0	Andress, Heather Cedar Falls Schools	3m, 0.00cm	2nd			





Division: F2				
Bib#	Name	Final Score	Place	
0	Wiebbecke, Brittany Waterloo Goodwill	7m, 40.00cm	1st	
0	Owings, Hazel Independence Team Em	5m, 0.00cm	2nd	





Divisio	Division: F3				
Bib#	Name	Final Score	Place		
0	Powell, Amy Waterloo Goodwill	5m, 0.00cm	1st		





Results Sheets for AT Softball Throw

Divisio	n: F02		
Bib#	Name	Final Score	Place
0	Knapp, Katie Kay	4m, 35.00cm	1st





Results Sheets for AT Softball Throw

Divisio	n: F03		
Bib#	Name	Final Score	Place
0	Chiasson, Olivia Jean St Ansgar Schools	5m, 0.00cm	1st





Divisio	n: F04		
Bib#	Name	Final Score	Place
0	Pugh, Kemree Waverly Bremer Co Dreamrollers	9m, 50.00cm	1st





Divisio	n: F05B		
Bib#	Name	Final Score	Place
0	Curtis, Raelyn Starmont CSD	7m, 40.00cm	1st





Divisio	n: F05		
Bib#	Name	Final Score	Place
0	Craig, Emily Grundy Center Comm Sch	9m, 20.00cm	1st
0	Van Nice, Josie Grundy Center Comm Sch	6m, 80.00cm	2nd
0	Hagarty, Sylvia Josephine Waverly Bremer Co Dreamrollers	4m, 80.00cm	3rd
0	Olson, Tavia Jamison Cedar Falls Schools	4m, 30.00cm	4th





Divisio	n: F06		
Bib#	Name	Final Score	Place
0	Jensen, Maya Helen Cedar Falls Schools	9m, 10.00cm	1st





Divisio	Division: F07				
Bib#	Name	Final Score	Place		
0	Ferrell, Hannah Cedar Falls Schools	11m, 20.00cm	1st		
0	McCormick, Kayla Cedar Falls Schools	9m, 30.00cm	2nd		





Divisio	n: F08		
Bib#	Name	Final Score	Place
0	Moreno, Mia	8m, 0.00cm	1st





Divisio	n: F10		
Bib#	Name	Final Score	Place
0	Craun, Kayla	2m, 30.00cm	1st





Divisio	n: F11B		
Bib#	Name	Final Score	Place
0	Gutknecht, Jennifer Cedar Falls Schools	11m, 60.00cm	1st





Divisio	n: F11		
Bib#	Name	Final Score	Place
0	Bierbrodt, Braelyn Osage MS/HS	15m, 40.00cm	1st
0	Green, Raven West Union North Fayette Valley	8m, 20.00cm	3rd
0	Faaberg, Zoe Cedar Falls River Hills	7m, 70.00cm	4th





Divisio	n: F12		
Bib#	Name	Final Score	Place
0	Ryan, Breezy Cedar Falls Schools	13m, 70.00cm	1st
0	Kuehl, Makenna Starmont CSD	12m, 10.00cm	2nd
0	Enzenauer, Emma St Ansgar Schools	10m, 10.00cm	3rd





Divisio	n: F13		
Bib#	Name	Final Score	Place
0	Holden, Shelby West Union North Fayette Valley	14m, 40.00cm	1st





Divisio	n: F14		
Bib#	Name	Final Score	Place
0	DeSotel, Shelby Manchester Unlimited Services Inc	9m, 60.00cm	1st





Divisio	n: F15		
Bib#	Name	Final Score	Place
0	Baldwin, Darinnesha West Union North Fayette Valley	24m, 80.00cm	1st





Divisio	n: F16		
Bib#	Name	Final Score	Place
0	Volker, Kourtney Independence Team Em	5m, 30.00cm	1st





Division: F17				
Bib#	Name	Final Score	Place	
0	Slaughter, Elizabeth Waterloo Goodwill	8m, 10.00cm	1st	
0	Hart, McKenna Waverly Bremer Co Dreamrollers	7m, 20.00cm	2nd	





Divisio	n: F18		
Bib#	Name	Final Score	Place
0	Erickson, Hannah Independence Team Em	9m, 40.00cm	1st





Divisio	n: F19		
Bib#	Name	Final Score	Place
0	Ingels, Kameryn Oelwein Huskies	12m, 10.00cm	1st
0	Henriksen, Morgan Waterloo Goodwill	9m, 90.00cm	2nd
0	Pleas, Sierra Waverly Bremer Co Dreamrollers	8m, 50.00cm	3rd





Divisio	on: F20		
Bib#	Name	Final Score	Place
0	Ackley, Kara Cedar Falls Schools	14m, 0.00cm	1st
0	Ackerman, McKenzie Waterloo Goodwill	12m, 0.00cm	2nd





Divisio	n: F21		
Bib#	Name	Final Score	Place
0	Galvez, Ashley Charles City Osage Comp Sys	17m, 0.00cm	1st
0	Lesh, Havenn Independence Team Em	16m, 0.00cm	2nd





Divisio	n: F22		
Bib#	Name	Final Score	Place
0	Ciesielski, Jessica Oelwein Huskies	7m, 0.00cm	1st





Divisio	n: F23		
Bib#	Name	Final Score	Place
0	Hall, Margaret Guttenberg Imagine the Possibilities	7m, 0.00cm	1st





Divisio	on: F24		
Bib#	Name	Final Score	Place
0	Leisinger, Tina Waverly Bremer Co Dreamrollers	8m, 0.00cm	1st
0	Billhorn, Sara Delaware Co ARC	6т, 0.00ст	2nd





Divisio	on: F25		
Bib#	Name	Final Score	Place
0	Hunt, Jodi Manchester Unlimited Services Inc	11m, 50.00cm	1st
0	Meyer, Jillian Louise Waverly Bremer Co Dreamrollers	10m, 0.00cm	2nd
0	Hessefort, Alicia Waterloo Goodwill	9m, 50.00cm	3rd
0	Paton, Kylie Waterloo Goodwill	9m, 0.00cm	4th





Divisio	on: F26		
Bib#	Name	Final Score	Place
0	Rans, Teresa Manchester Unlimited Services Inc	14m, 0.00cm	1st
0	Kreb, Jody Waterloo Goodwill	13m, 50.00cm	2nd





Divisio	n: F27		
Bib#	Name	Final Score	Place
0	Stone, Tammy Delaware Co ARC	2m, 17.00cm	1st





Divisio	Division: F28				
Bib#	Name	Final Score	Place		
0	Berryman, Valerie Waterloo Goodwill	5m, 84.00cm	1st		





Divisio	n: F29		
Bib#	Name	Final Score	Place
0	Hill, Cindy Independence Team Em	10m, 42.00cm	1st
0	Yarrington, Teresa Waterloo Goodwill	10m, 7.00cm	2nd
0	Berry, Denise Waterloo Goodwill	9m, 56.00cm	3rd





Divisio	n: F30		
Bib#	Name	Final Score	Place
0	Bingaman, Judy Waterloo Goodwill	9m, 92.00cm	1st





Divisio	n: F31		
Bib#	Name	Final Score	Place
0	Martin, Julie Guttenberg Imagine the Possibilities	2m, 46.00cm	1st





Divisio			
Bib#	Name	Final Score	Place
0	Ingels, Cullen Oelwein Huskies	8m, 73.00cm	1st
0	James, Jase St Ansgar Schools	3m, 62.00cm	2nd





Divisio	Division: M02				
Bib#	Name	Final Score	Place		
0	Griffin, Jaymason Cedar Falls River Hills	3m, 80.00cm	1st		
0	Christensen, Cole Manchester West Delaware	3m, 70.00cm	2nd		





Division: M03				
Bib#	Name	Final Score	Place	
0	Growden, Jaxon Cedar Falls River Hills	9m, 59.00cm	1st	
0	Reams, Daniel Cedar Falls River Hills	7m, 30.00cm	2nd	
0	Slaymaker, Noah Manchester West Delaware	6m, 79.00cm	3rd	





Divisio	on: M04		
Bib#	Name	Final Score	Place
0	Leacox, Davyd Cedar Falls Schools	12m, 60.00cm	1st
0	Vrba, Larry Jackson Junction Turkey Valley	12m, 40.00cm	2nd
0	Richards-Trask, Jacob Cedar Falls Schools	11m, 30.00cm	3rd
0	Crawford, Trapper Cedar Falls River Hills	9m, 70.00cm	4th
0	Chiassen, David St Ansgar Schools	8m, 70.00cm	5th





Divisio	Division: M05					
Bib#	Name	Final Score	Place			
0	Bemer, Logan Manchester West Delaware	22m, 50.00cm	1st			
0	Stuva, Chanar Cedar Falls River Hills	15m, 20.00cm	2nd			





Divisio	on: M06		
Bib#	Name	Final Score	Place
0	McGee, Caleb West Union North Fayette Valley	21m, 10.00cm	1st
0	Jones, Jason Manchester West Delaware	20m, 70.00cm	2nd
0	Sprandol, Christopher Lee St Ansgar Schools	16m, 80.00cm	3rd





Divisio	n: M07		
Bib#	Name	Final Score	Place
0	Kruse, Jaret St Ansgar Schools	21m, 40.00cm	1st





Divisio	n: M08		
Bib#	Name	Final Score	Place
0	Schlawin, Carter West Union North Fayette Valley	30m, 40.00cm	1st





Divisio	n: M09		
Bib#	Name	Final Score	Place
0	Brustkern, Jake Cedar Falls Schools	6m, 20.00cm	1st





Divisio	n: M10		
Bib#	Name	Final Score	Place
0	Gassman, Lincoln Cedar Falls River Hills	3m, 80.00cm	1st





Divisio	Division: M11					
Bib#	Name	Final Score	Place			
0	Wiebbecke, Robert Waverly Bremer Co Dreamrollers	8m, 60.00cm	1st			
0	Doering, Daniel Cedar Falls River Hills	5m, 10.00cm	2nd			





Divisio	Division: M12				
Bib#	Name	Final Score	Place		
0	Gassman, Isaac Cedar Falls River Hills	6m, 70.00cm	1st		
0	Lyman, Chase Cedar Falls River Hills	6m, 10.00cm	2nd		





Results Sheets for

Division: M13					
Bib#	Name	Final Score	Place		
0	DeLuca, Drew Starmont CSD				

0 Elser, Joseph (Joey)

Cedar Falls Schools





Divisio	n: M14B		
Bib#	Name	Final Score	Place
0	Robinson, Mindy Starmont CSD	6m, 30.00cm	1st





Divisio	n: M14		
Bib#	Name	Final Score	Place
0	Feist, Maxwell (Max) Cedar Falls Schools	19m, 90.00cm	1st
0	Wright, Jason Waterloo Goodwill	17m, 90.00cm	2nd
0	Reed, Austin Starmont CSD	15m, 0.00cm	3rd
0	Mostek, Cael Cedar Falls River Hills	12m, 10.00cm	4th





Divisio	on: M15		
Bib#	Name	Final Score	Place
0	Klingman, Benjamin (Ben) Oelwein Huskies	30m, 0.00cm	1st
0	Cunningham, Alex Cedar Falls Schools	20m, 90.00cm	2nd
0	Slaymaker, Hunter Manchester West Delaware	20m, 30.00cm	3rd
0	Millard, Jacob Cedar Falls River Hills	13m, 70.00cm	4th





Divisio	n: M16		
Bib#	Name	Final Score	Place
0	Stitts, Jerome Nora Springs Central Springs CSD	28m, 30.00cm	1st
0	Ryan, Adam West Union North Fayette Valley	22m, 20.00cm	2nd
0	O'Keefe, Conor Nora Springs Central Springs CSD	13m, 10.00cm	3rd





Divisio	n: M17		
Bib#	Name	Final Score	Place
0	Bartholmey, Nathan Osage MS/HS	36m, 50.00cm	1st





Divisio	Division: M18					
Bib#	Name	Final Score	Place			
0	Carver, Victor (Vic) Oelwein Huskies	42m, 60.00cm	1st			
0	Carver, Michael Oelwein Huskies	27m, 10.00cm	2nd			





Divisio	Division: M19					
Bib#	Name	Final Score	Place			
0	Carreon, Immanuel Oelwein Huskies	47m, 60.00cm	1st			
0	Kruse, Jesse James St Ansgar Schools	43m, 20.00cm	2nd			





Divisio	on: M21		
Bib#	Name	Final Score	Place
0	Leisinger, Andrew Fayette Co Team Shooting Stars	7m, 30.00cm	1st
0	Danehy, Jesse Independence Team Em	6m, 70.00cm	2nd
0	Pingree, Andrew Oelwein Huskies	6m, 70.00cm	2nd





Divisio	n: M23		
Bib#	Name	Final Score	Place
0	Zuck, Michael (Mike) Waterloo Goodwill	9m, 90.00cm	1st





Divisio	Division: M24					
Bib#	Name	Final Score	Place			
0	Biermann, Mike Waverly Bremer Co Dreamrollers	21m, 60.00cm	1st			
0	Haight, Kyle Manchester Unlimited Services Inc	17m, 50.00cm	2nd			





Divisio	on: M25		
Bib#	Name	Final Score	Place
0	Murray, Michael Manchester Unlimited Services Inc	19m, 45.00cm	1st
0	Canfield, Seth Oelwein Huskies	16m, 75.00cm	2nd
0	McKinley, Austin Waterloo Goodwill	15m, 15.00cm	3rd
0	Giddens, Joseph (Joey) Manchester Unlimited Services Inc	10m, 74.00cm	4th





Divisio	n: M26		
Bib#	Name	Final Score	Place
0	Morarend, Jesse Guttenberg Imagine the Possibilities	4m, 90.00cm	1st





Divisio	n: M27		
Bib#	Name	Final Score	Place
0	Brunko, Curtis Oelwein Huskies	8m, 24.00cm	1st





Divisio Bib#	n: M28 Name	Final Score	Place
0	Anderegg, Mike Guttenberg Imagine the Possibilities	6m, 60.00cm	1st
0	Sylvester, Daniel (Danny) Guttenberg Imagine the Possibilities	5m, 0.00cm	2nd





Divisio	on: M29		
Bib#	Name	Final Score	Place
0	Tharp, Jerry Oelwein Huskies	19m, 90.00cm	1st
0	Falck, Richard Fayette Co Team Shooting Stars	11m, 62.00cm	2nd
0	Rau, Chad Fayette Co Team Shooting Stars	7m, 93.00cm	3rd
0	Brown, Jon Guttenberg Imagine the Possibilities	5m, 66.00cm	4th





Divisio	on: M30		
Bib#	Name	Final Score	Place
0	Olson, Chad Waverly Bremer Co Dreamrollers	13m, 24.00cm	1st
0	Tew, Lance Charles City Osage Comp Sys	11m, 72.00cm	2nd
0	Halverson, Allen Waterloo Harmony House	11m, 49.00cm	3rd
0	Johnson, Robert (Bobby) Waterloo Goodwill	9m, 95.00cm	4th
0	Huedepohl, Jeff Waterloo Goodwill	9m, 60.00cm	5th
0	Spoden, Michael Manchester Unlimited Services Inc	6m, 34.00cm	6th





Divisio	n: M31		
Bib#	Name	Final Score	Place
0	Salisbury, Jeffrey (Jeff) Waterloo Goodwill	14m, 70.00cm	1st
0	Schmit, Adam Independence Team Em	11m, 50.00cm	2nd
0	Krebs, Collin Independence Team Em	10m, 50.00cm	3rd





Division: M32				
Bib#	Name	Final Score	Place	
0	Gonzalez, Jose (Joey) Fayette Co Team Shooting Stars	17m, 54.00cm	1st	
0	Klassen, Scott Waterloo Goodwill	8m, 84.00cm	2nd	





Divisio	on: M33		
Bib#	Name	Final Score	Place
0	Miles, Tracey Manchester Unlimited Services Inc	18m, 58.00cm	1st
0	Naill, Daniel Charles City Osage Comp Sys	13m, 80.00cm	2nd





Divisio	on: M34		
Bib#	Name	Final Score	Place
0	Wevik, Ernie Oelwein Huskies	20m, 0.00cm	1st
0	Boll, Brian Manchester Unlimited Services Inc	9m, 0.00cm	2nd





Divisio	n: M35		
Bib#	Name	Final Score	Place
0	O'Brien, Shawn Manchester Unlimited Services Inc	25m, 75.00cm	1st





Divisio	n: M36		
Bib#	Name	Final Score	Place
0	Burrows, Brad Oelwein Huskies	9m, 83.00cm	1st





Divisio	n: M37		
Bib#	Name	Final Score	Place
0	Cleveland, John Waterloo Harmony House	5m, 65.00cm	1st





Divisio	Division: M38				
Bib#	Name	Final Score	Place		
0	Bartlett, Thomas (Tom) Fayette Co Team Shooting Stars	14m, 10.00cm	1st		
0	Shonka, Dean Waverly Bremer Co Dreamrollers	11m, 49.00cm	2nd		





Divisio	Division: M39				
Bib#	Name	Final Score	Place		
0	McFee, Marvin Waterloo Goodwill	11m, 10.00cm	1st		
0	Schares, Eugene Waterloo Goodwill	8m, 30.00cm	2nd		





Divisio	Division: M40				
Bib#	Name	Final Score	Place		
0	McFee, Gary Waterloo Goodwill	14m, 21.00cm	1st		
0	McFee, Richard Waterloo Goodwill	14m, 20.00cm	2nd		





Divisio	n: M41		
Bib#	Name	Final Score	Place
0	McMichael, David Lynn Charles City Osage Comp Sys	16m, 45.00cm	1st





Results Sheets for AT Standing Long Jump

Divisio	n: F01B		
Bib#	Name	Final Score	Place
0	Blake, Shelby Cedar Falls Schools	0m, 41.00cm	1st





Results Sheets for AT Standing Long Jump

Divisio	n: F01		
Bib#	Name	Final Score	Place
0	Olson, Tavia Jamison Cedar Falls Schools	0m, 82.00cm	1st
0	Van Nice, Josie Grundy Center Comm Sch	0m, 10.00cm	3rd





Divisio	n: F02		
Bib#	Name	Final Score	Place
0	Ferrell, Hannah Cedar Falls Schools	1m, 10.00cm	1st





Divisio	n: F03		
Bib#	Name	Final Score	Place
0	Craig, Emily Grundy Center Comm Sch	1m, 20.00cm	1st





Divisio	n: F04		
Bib#	Name	Final Score	Place
0	Mortl, Adia Cedar Falls Schools	0m, 38.00cm	1st





Divisio	on: F05		
Bib#	Name	Final Score	Place
0	Roby, Alisea Cedar Falls Schools	0m, 80.00cm	1st
0	Gutknecht, Jennifer Cedar Falls Schools	0m, 65.00cm	2nd





Divisio	n: F07		
Bib#	Name	Final Score	Place
0	Hermanson, Megan Cedar Falls Schools	0m, 71.00cm	1st





Divisio	n: F08		
Bib#	Name	Final Score	Place
0	Ackley, Kara Cedar Falls Schools		1st





Divisio	n: F09		
Bib#	Name	Final Score	Place
0	Ackerman, Taryn Cedar Falls Schools	0m, 74.00cm	1st





Divisio	n: F10		
Bib#	Name	Final Score	Place
0	Hillman, Emilea Independence Team Em	0m, 40.00cm	1st





Divisio	n: F11		
Bib#	Name	Final Score	Place
0	Kiel, Candace (Candy) Fayette Co Team Shooting Stars	1m, 47.00cm	1st





Division: M01				
Bib#	Name	Final Score	Place	
0	Lippert, Paxton Cedar Falls Schools	1m, 50.00cm	1st	





Divisio	n: M02		
Bib#	Name	Final Score	Place
0	Thornton, Noah Cedar Falls Schools	0m, 95.00cm	1st





Divisio	n: M03		
Bib#	Name	Final Score	Place
0	Moes, Simon Cedar Falls Schools	1m, 60.00cm	1st
0	Woock, Jayden Cedar Falls Schools	1m, 45.00cm	2nd
0	Kreger, Joshua Cedar Falls Schools	1m, 20.00cm	3rd





Divisio	n: M05		
Bib#	Name	Final Score	Place
0	Gleissner, Dakota Cedar Falls Schools	1m, 65.00cm	1st





Divisio	n: M06		
Bib#	Name	Final Score	Place
0	Murray, Michael Manchester Unlimited Services Inc	1m, 15.00cm	1st





Division: M07				
Bib#	Name	Final Score	Place	
0	Ruiz, Dillon Hudson Ruiz	1m, 45.00cm	1st	





Division: M08					
Bib#	Name	Final Score	Place		
0	Brunko, Curtis Oelwein Huskies	1m, 0.00cm	1st		
0	Schmit, Adam Independence Team Em	0m, 80.00cm	2nd		





Divisio	n: M09		
Bib#	Name	Final Score	Place
0	O'Brien, Shawn Manchester Unlimited Services Inc	1m, 15.00cm	1st





Divisio	n: M10		
Bib#	Name	Final Score	Place
0	Rachut, Kevin Osage Rachut	1m, 70.00cm	1st





Divisio	n: M11		
Bib#	Name	Final Score	Place
0	Hess, Daniel (Danny) Waterloo Goodwill	2m, 50.00cm	1st





Divisio	n: M12		
Bib#	Name	Final Score	Place
0	Bartlett, Thomas (Tom) Fayette Co Team Shooting Stars	0m, 60.00cm	1st





Divisio	n: M13		
Bib#	Name	Final Score	Place
0	Catt, Neal Fayette Co Team Shooting Stars	0m, 90.00cm	1st





Results Sheets for AT Tennis Ball Throw

Divisio	n: F01		
Bib#	Name	Final Score	Place
0	Sauer, Paetra Waverly Bremer Co Dreamrollers	2m, 50.00cm	1st





Results Sheets for AT Tennis Ball Throw

Divisio	n: F02		
Bib#	Name	Final Score	Place
0	Jaster, Calisa Guttenberg Imagine the Possibilities	1m, 0.00cm	1st





Divisio	n: F03		
Bib#	Name	Final Score	Place
0	Lenhart, Kassidy West Union North Fayette Valley	5m, 0.00cm	1st





Divisio	n: F04		
Bib#	Name	Final Score	Place
0	Droppert, Katlyn Cedar Falls Comprehensive Systems	2m, 25.00cm	1st





Divisio	n: F05		
Bib#	Name	Final Score	Place
0	Wilson, Laura Cedar Falls Comprehensive Systems	2m, 60.00cm	1st





Divisio	n: F06		
Bib#	Name	Final Score	Place
0	Lovrien, Brooke Charles City Osage Comp Sys	1m, 0.00cm	1st





Divisio	n: F07		
Bib#	Name	Final Score	Place
0	Combs, Mary Guttenberg Imagine the Possibilities	1m, 50.00cm	1st





Divisio	n: F08		
Bib#	Name	Final Score	Place
0	Bork, Jennifer Charles City Osage Comp Sys	3m, 40.00cm	1st





Divisio	n: F09		
Bib#	Name	Final Score	Place
0	Conti, Latina (Tina) Cedar Falls Comprehensive Systems	2m, 25.00cm	1st





Divisio	n: F10		
Bib#	Name	Final Score	Place
0	Jenkins, Carrie	6m, 0.00cm	1st
	Charles City Osage Comp Sys		





Divisio	n: F11		
Bib#	Name	Final Score	Place
0	Leslie, Amy Charles City Osage Comp Sys	10m, 80.00cm	1st
0	Guyer, Jacqueline (Danie) Danielle Charles City Osage Comp Sys	6m, 70.00cm	2nd





Divisio	Division: F12				
Bib#	Name	Final Score	Place		
0	Maedge, Amber Cedar Falls Comprehensive Systems	9m, 30.00cm	1st		
0	Adams, Jennie Charles City Osage Comp Sys	9m, 0.00cm	2nd		





Divisio	n: F14		
Bib#	Name	Final Score	Place
0	Muchmore, Vera Charles City Osage Comp Sys	7m, 0.00cm	1st





Divisio	Division: F15				
Bib#	Name	Final Score	Place		
0	Delarm, Janella Charles City Osage Comp Sys	7m, 0.00cm	1st		
0	Haeflinger, Lorna Charles City Osage Comp Sys	6m, 0.00cm	2nd		





Divisio	n: M01		
Bib#	Name	Final Score	Place
0	Young, Michael Edward Nora Springs Central Springs CSD	5m, 50.00cm	1st





Divisio	n: M02		
Bib#	Name	Final Score	Place
0	Hemann, Ryan Osage MS/HS	7m, 50.00cm	1st





Divisio	n: M03		
Bib#	Name	Final Score	Place
0	Crase, Michael Cedar Falls Comprehensive Systems	5m, 0.00cm	1st





Divisio	n: M04		
Bib#	Name	Final Score	Place
0	Wills, Conner Cedar Falls Comprehensive Systems	3m, 0.00cm	1st





Divisio	n: M05		
Bib#	Name	Final Score	Place
0	Wills, Cristian Cedar Falls Comprehensive Systems	3m, 50.00cm	1st





Divisio	n: M06		
Bib#	Name	Final Score	Place
0	Lovrien, Marc Charles City Osage Comp Sys	1m, 0.00cm	1st





Divisio	n: M07		
Bib#	Name	Final Score	Place
0	Wellendorf, Jamie Guttenberg Imagine the Possibilities	1m, 0.00cm	1st





Divisio	n: M08		
Bib#	Name	Final Score	Place
0	Hanson, Terry Cedar Falls Comprehensive Systems	7m, 0.00cm	1st





Divisio	n: M09		
Bib#	Name	Final Score	Place
0	Good, Kevin Cedar Falls Comprehensive Systems	7m, 50.00cm	1st





Divisio	n: M10		
Bib#	Name	Final Score	Place
0	Russell, Cory Cedar Falls Comprehensive Systems	10m, 0.00cm	1st





Results Sheets for

ATWC 100M Motorized Wheelchair Straight

Divisio	n: M1		
Bib#	Name	Final Score	Place
0	Wellendorf, Jamie Guttenberg Imagine the Possibilities	0 min, 55.35 sec	1st





Results Sheets for ATWC 25M Manual Race

Divisio	n: F1		
Bib#	Name	Final Score	Place
0	Lovrien, Brooke Charles City Osage Comp Sys	1 min, 44.00 sec	1st





Results Sheets for ATWC 25M Manual Race

Divisio	n: M1		
Bib#	Name	Final Score	Place
0	Lovrien, Marc Charles City Osage Comp Sys	2 min, 21.00 sec	1st





Results Sheets for ATWC 30M Motorized Straight

Divisio	n: F1		
Bib#	Name	Final Score	Place
0	Guyer, Jacqueline (Danie) Danielle Charles City Osage Comp Sys	0 min, 17.34 sec	1st





Results Sheets for ATWC 30M Motorized Straight

Divisio	n: F2		
Bib#	Name	Final Score	Place
0	Combs, Mary Guttenberg Imagine the Possibilities	0 min, 18.25 sec	1st





Divisio	n: M1		
Bib#	Name	Final Score	Place
0	Hemann, Ryan Osage MS/HS	0 min, 12.13 sec	1st





Divisio	n: M2		
Bib#	Name	Final Score	Place
0	Klaes, Garrett Charles City Osage Comp Sys	0 min, 24.37 sec	1st



Swimming



Results Sheets for SW 25YD Backstroke

Divisio	n: F1		
Bib#	Name	Final Score	Place
0	Howe, Karrie Waterloo Goodwill	0 min, 45.07 sec	1st



Swimming



Results Sheets for SW 25YD Backstroke

Divisio	n: F2		
Bib#	Name	Final Score	Place
0	Young, Michele Waterloo Goodwill	0 min, 38.31 sec	1st



2020 Northeast Spring Games Swimming



Divisio	Division: M1				
Bib#	Name	Final Score	Place		
0	Gibson, Chad Waterloo Goodwill	0 min, 48.62 sec	1st		
0	Deerfield, Marvin Waterloo Goodwill	0 min, 58.14 sec	2nd		



Swimming



Results Sheets for SW 25YD Freestyle

Divisio	n: F1		
Bib#	Name	Final Score	Place
0	Howe, Karrie Waterloo Goodwill	0 min, 33.09 sec	1st



Swimming



Results Sheets for SW 25YD Freestyle

Divisio	n: F2		
Bib#	Name	Final Score	Place
0	Young, Michele Waterloo Goodwill	0 min, 33.53 sec	1st

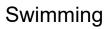


Swimming



Divisio	n: F3		
Bib#	Name	Final Score	Place
0	Smith, Rebecca (Dawn) Waterloo Goodwill	0 min, 44.16 sec	1st







Divisio	n: M1		
Bib#	Name	Final Score	Place
0	Thoma, Tyler Cedar Falls River Hills	0 min, 34.59 sec	1st

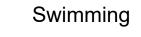






Divisio	on: M2		
Bib#	Name	Final Score	Place
0	Halverson, Andy Cedar Falls River Hills	0 min, 27.47 sec	1st
0	Halverson, Austin Cedar Falls River Hills	0 min, 27.50 sec	2nd







Divisio	n: M3		
Bib#	Name	Final Score	Place
0	Zobeck, Jacob Decorah Shark	0 min, 20.18 sec	1st



2020 Northeast Spring Games Swimming





Divisio	n: M4		
Bib#	Name	Final Score	Place
0	Plocher, Richard (Ritchie) Waterloo Goodwill	0 min, 30.53 sec	1st



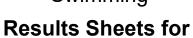
Swimming



Divisio	n: M5		
Bib#	Name	Final Score	Place
0	Nissen, Pat Waterloo Goodwill	0 min, 35.78 sec	1st



2020 Northeast Spring Games Swimming





Divisio	n: M6		
Bib#	Name	Final Score	Place
0	Deerfield, Marvin Waterloo Goodwill	0 min, 41.80 sec	1st



Swimming



Divisio	n: M7		
Bib#	Name	Final Score	Place
0	Gibson, Chad	0 min, 31.51 sec	1st



2020 Northeast Spring Games Swimming





Divisio	n: M8		
Bib#	Name	Final Score	Place
0	Minikus, Larry Waterloo Goodwill	0 min, 49.93 sec	1st



Swimming



Results Sheets for SW 50YD Freestyle

Divisio	n: F1		
Bib#	Name	Final Score	Place
0	Riha, Leanne Cedar Falls Comprehensive Systems	1 min, 45.41 sec	1st



Swimming



Results Sheets for SW 50YD Freestyle

Divisio	n: F2		
Bib#	Name	Final Score	Place
0	Smith, Rebecca (Dawn) Waterloo Goodwill	2 min, 57.25 sec	1st



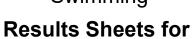
Swimming



Divisio	n: M1		
Bib#	Name	Final Score	Place
0	Thoma, Tyler Cedar Falls River Hills	1 min, 37.50 sec	1st



2020 Northeast Spring Games Swimming





Divisio	n: M2		
Bib#	Name	Final Score	Place
0	Hora, Austin Waterloo Goodwill	0 min, 59.26 sec	1st







Divisio	on: M3		
Bib#	Name	Final Score	Place
0	Zobeck, Jacob Decorah Shark	0 min, 46.00 sec	1st
0	Halverson, Andy Cedar Falls River Hills	1 min, 19.16 sec	2nd
0	Halverson, Austin Cedar Falls River Hills	1 min, 37.66 sec	3rd



2020 Northeast Spring Games Swimming



Divisio	Division: M4					
Bib#	Name	Final Score	Place			
0	Plocher, Richard (Ritchie) Waterloo Goodwill	1 min, 19.00 sec	1st			
0	Nissen, Pat Waterloo Goodwill	1 min, 23.65 sec	2nd			







Divisio	n: M5		
Bib#	Name	Final Score	Place
0	Minikus, Larry Waterloo Goodwill	1 min, 55.13 sec	1st



Swimming



Results Sheets for SW 100YD Freestyle

Divisio	on: M1		
Bib#	Name	Final Score	Place
0	Hora, Austin Waterloo Goodwill	1 min, 58.94 sec	1st
0	Smith, Rebecca (Dawn) Waterloo Goodwill	2 min, 7.31 sec	1st
0	Nissen, Pat Waterloo Goodwill	2 min, 7.31 sec	1st
0	Deerfield, Marvin Waterloo Goodwill	2 min, 7.31 sec	1st
0	Gibson, Chad Waterloo Goodwill	2 min, 7.31 sec	1st



2020 Northeast Spring Games Swimming



Divisio	on: M2		
Bib#	Name	Final Score	Place
0	Howe, Karrie Waterloo Goodwill	3 min, 24.38 sec	1st
0	Young, Michele Waterloo Goodwill	3 min, 24.38 sec	1st
0	Hora, Austin Waterloo Goodwill	3 min, 24.38 sec	1st
0	Plocher, Richard (Ritchie) Waterloo Goodwill	3 min, 24.38 sec	1st